

Portable Systems & Parts Book

December 2017

General Table of Contents

- SECTION A: SuperBlast® Systems
- **SECTION B: Pneumatic Recovery Systems**
- **SECTION C:** FaStrip® Plastic Decoating Systems
- **SECTION D:** SafeStrip[™] Fine Media Systems
- SECTION E: Econ-O-Blast[™] Systems
- **SECTION F:** Parts and Accessories
- **SECTION G:** Blast Nozzles, Hoses and Couplings
- **SECTION H: Operator Safety Equipment**
- **SECTION I:** Obsolete Equipment Replacement Parts
- **SECTION J:** Appendix/Reference Information



2101 West Cabot Boulevard, Langhorne, PA 19047-1893Phone: (215) 752-8800E-Mail: Airblast@empire-airblast.comFax: (215) 752-9373Visit: www.empire-airblast.com

WARNING

DANGER

DO NOT USE SAND OR SILICA-BASED BLAST MEDIA

Silica-based sand is not to be used with any Empire products.

The use of sand / silica-based media in air blasting activities can create silica dust which can be very harmful if breathed. Silica dust is a carcinogen that can cause lung disease and death. To avoid the creation of any harmful dust, do not use any type of sand or silica-based media with this equipment. If any silica-based dust is expected in the workplace, an approved protective hood with a separate, independent air supply must be worn at all times.

Before installing and operating any type of blast or safety equipment read all manufacturers' instructions, installation and operating manuals carefully.

Products subject to change without notice.



Section A: Table of Contents

SuperBlast® Models and Descriptions

| 350 Portable Systems | A2 |
|---|----|
| 350 Stationary Systems | A2 |
| 350 Portable Systems with OSHA Compliant Package | A3 |
| 650 Portable Systems | A4 |
| 650 Stationary Systems | A4 |
| 650 Portable Systems with OSHA Compliant Package | A5 |
| 1050 Portable Systems | A6 |
| 1050 Stationary Systems | A6 |
| 1050 Portable Systems with OSHA Compliant Package | A7 |
| Blast Room Pressure Vessel Systems | A8 |

Pressure Vessel Parts for 350, 650 and 1050 Models

| Manual System | A9 |
|--|-----|
| 680 Remote Control System (bleed down) | A10 |
| 780 Remote Control System (under pressure) | A11 |
| Blast Room Systems | A12 |

SuperBlast[®] Options and Upgrades

| Grit Cut-Off Switch – Pneumatic and Electric | Refer to Section F |
|--|--------------------|
| 680 Pneumatic Remote Control Conversion Kit | Refer to Section F |
| 780 Pneumatic Remote Control Conversion Kit | Refer to Section F |
| 12 Volt DC Electric Remote Control Conversion Kit | Refer to Section F |
| 120 Volt AC Electric Remote Control Conversion Kit | Refer to Section F |
| Moisture and Oil Separators | Refer to Section F |
| Pressure Regulators | Refer to Section F |
| Pressure Tester | Refer to Section F |
| Media Loading Screens | Refer to Section F |
| Weather and Debris Lids | Refer to Section F |
| Wet Blast Head | Refer to Section F |
| | |



SuperBlast® 350 Systems

| MODEL | SYSTEM DESCRIPTION | PART NUMBER | Shipping Weight |
|---|--|----------------|--------------------|
| PORTABLE 350 S Super 350 Manual System | ystems (3½ cubic foot capacity, 1" pipe string): Portable 350 Vessel includes: Manual Sure-Flo® grit valve (290383) Air gauge (550242) Manual air, choke & shut-off valves (517442) Note: Does not include remote control handle and dual-line hose. | 211101 | 250 lb |
| Super 350 Manual System with Separator | Portable 350 Vessel with DF-2 Dry-Flo moisture and oil separator (290191) includes: Manual Sure-Flo® grit valve (290383) Air gauge (550242) Manual air, choke & shut-off valves (517442) Note: Does not include remote control handle and dual-line hose. | 211102 | 250 lb |
| Super 350 with 680 Remote Control System (Bleed Down) | Portable 350 Vessel includes: Pneumatic control system complete with manual Sure-Flo® grit valve (290383) Air valve (518052) Remote control handle (290164) 30' dual-line hose with fittings (521962) | 211103 | 290 lb |
| Super 350 with 780 Remote Control System (Under Pressure) | Portable 350 Vessel includes: Pneumatic control system complete with automatic Sure-Flo® grit valve (290215) Air valve (518052) Remote control handle (290164) 30' dual-line hose with fittings (521962) | 211104 | 290 lb |
| STATIONARY 350 Super 350S Manual System | Systems (3½ cubic foot capacity, 1" pipe string): Stationary 350 Vessel includes: Manual Sure-Flo® grit valve (290383) Air gauge (550242) Manual air, choke & shut-off valves (517442) Note: Does not include remote control handle and dual-line hose. | 211001 | 250 lb |
| Super 350S Manual System with Separator | Stationary 350 Vessel with DF-2 Dry-Flo moisture and oil separator (290191) includes: Manual Sure-Flo® grit valve (290383) Air gauge (550242) Manual air, choke & shut-off valves (517442) Note: Does not include remote control handle and dual-line hose. | 211002 | 250 lb |
| Super 350S with 680 Remote Control System (Bleed Down) | Stationary 350 Vessel includes: Pneumatic control system complete with manual Sure-Flo® grit valve (290383) Air valve (518052) Remote control handle (290164) 30' dual-line hose with fittings (521962) | 211003 | 290 lb |
| Super 350S with 780 Remote Control System (Under Pressure) | Stationary 350 Vessel includes: Pneumatic control system complete with automatic Sure-Flo® grit valve (290215) Air valve (518052) Remote control handle (290164) 30' dual-line hose with fittings (521962) | 211004 | 290 lb |
| NOTE: | These assemblies do not include blast nozzles or blast hose. For detail | ls on your | |

NOTE: These assemblies do not include blast nozzles or blast hose. For details on your many choices of Empire nozzles and hoses, please refer to Section G.

| 🇳 Super | Blast® 350 Systems | | |
|--|--|-----------------|--------------------|
| MODEL | SYSTEM DESCRIPTION | PART NUMBER | SHIPPING WEIGHT |
| OSHA COMPLIA | NT PACKAGES | | |
| Portable System XL-Super 350 with 680 Remote Contro System (Bleed Down) | s (3½ cubic foot capacity) used with compressed air OSHA Package includes: NOVA 3 respirator helmet (537803) Package of 50 helmet lenses (538203) Personal air filter (538142) 50' starter breathing hose (538012) 25' section PBH-1 blast hose with couplings (521792) DC3-4 Di-Carb nozzle (501402) Package of 10 coupling washers (524032) Package of 10 nozzle washers (524062) | 213111 | 375 lb |
| XL-Super 350 with 780 Remote Contro System (Under Pressure) | OSHA Package includes: NOVA 3 respirator helmet (537803) Package of 50 helmet lenses (538203) Personal air filter (538142) 50' starter breathing hose (538012) 25' section PBH-1 blast hose with couplings (521792) DC3-4 Di-Carb Nozzle (501402) Package of 10 coupling washers (524032) Package of 10 nozzle washers (524062) | 213112 n air | 375 lb |
| L | | | |
| Portable Systems XL-Super 350 with 680 Remote Contro System (Bleed Down) | s (3½ cubic foot capacity) used with ambient air pump OSHA Package includes: NOVA 2000 respirator helmet (537822) Ambient air pump (538192) 50' starter breathing hose (538022) (Helmet, pump and hose available as package, part# 537972) Package of 50 helmet lenses (538202) 25' section PBH-1 blast hose with couplings (521792) DC3-4 Di-Carb nozzle (501402) Package of 10 coupling washers (524032) Package of 10 nozzle washers (524062) | 213113 | 375 lb |
| XL-Super 350 with 780 Remote Contro System (Under Pressure) | OSHA Package includes: NOVA 2000 respirator helmet (537822) Ambient air pump (538192) 50' starter breathing hose (538022) (Helmet, pump and hose available as package, part# 537972) Package of 50 helmet lenses (538202) 25' section PBH-1 blast hose with couplings (521792) DC3-4 Di-Carb Nozzle (501402) Package of 10 coupling washers (524032) Package of 10 nozzle washers (524062) | 213114 | 375 lb |
| [| NOTE: An "Air Conditioner" cannot be used with breathing air pumps. | | |
| | | _ | |

Refer to Section J for Warnings & OSHA Statements.



SuperBlast® 650 Systems

| MODEL | SYSTEM DESCRIPTION | PART NUMBER | Shipping Weight |
|---|---|----------------|--------------------|
| PORTABLE 650 Sy Super 650 Manual System | ystems (6½ cubic foot capacity, 1¼" pipe string): Portable 650 Vessel includes: Manual Sure-Flo® grit valve (290383) Air gauge (550242) Manual air, choke & shut-off valves (517452) Note: Does not include remote control handle and dual-line hose. | 221101 | 450 lb |
| Super 650 Manual System with Separator | Portable 650 Vessel with DF-2 Dry-Flo moisture and oil separator (290192) includes: Manual Sure-Flo® grit valve (290383) Air gauge (550242) Manual air, choke & shut-off valves (517452) Note: Does not include remote control handle and dual-line hose. | 221102 | 450 lb |
| Super 650 with 680 Remote Control System (Bleed Down) | Portable 650 Vessel includes: Pneumatic control system complete with manual Sure-Flo® grit valve (290383) Air valve (518052) Remote control handle (290164) 30' dual-line hose with fittings (521962) | 221103 | 490 lb |
| Super 650 with 780 Remote Control System (Under Pressure) | Portable 650 Vessel includes: Pneumatic control system complete with automatic Sure-Flo® grit valve (290215) Air valve (518062) Remote control handle (290164) 55' dual-line hose with fittings (521892) | 221104 | 490 lb |
| STATIONARY 650 Super 650S Manual System | Systems (6½ cubic foot capacity, 1¼" pipe string): Stationary 650 Vessel includes: • Manual Sure-Flo® grit valve (290383) • Air gauge (550242) • Manual air, choke & shut-off valves (517452) Note: Does not include remote control handle and dual-line hose. | 221001 | 450 lb |
| Super 650S Manual System with Separator | Stationary 650 Vessel with DF-2 Dry-Flo moisture and oil separator (290192) includes: Manual Sure-Flo® grit valve (290383) Air gauge (550242) Manual air, choke & shut-off valves (517452) Note: Does not include remote control handle and dual-line hose. | 221002 | 450 lb |
| Super 650S with 680 Remote Control System (Bleed Down) | Portable 650 Vessel includes: Pneumatic control system complete with manual Sure-Flo® grit valve (290383) Air valve (518052) Remote control handle (290164) 30' dual-line hose with fittings (521962) | 221003 | 490 lb |
| Super 650S with 780 Remote Control System (Under Pressure) | Stationary 650 Vessel includes: Pneumatic control system complete with automatic Sure-Flo® grit valve (290215) Air valve (518062) Remote control handle (290164) 55' dual-line hose with fittings (521892) | 221004 | 490 lb |

NOTE: These assemblies do not include blast nozzles or blast hose. For details on your many choices of Empire nozzles and hoses, please refer to Section G.

| 🌗 SuperE | Blast® 650 Systems | | |
|---|--|------------------|--------------------|
| MODEL | SYSTEM DESCRIPTION | PART NUMBER | SHIPPING WEIGHT |
| OSHA COMPLIAN | IT PACKAGES | | |
| Portable Systems XL-Super 650 with 680 Remote Control System (Bleed Down) | (6½ cubic foot capacity) used with compressed air OSHA Package includes: NOVA 3 respirator helmet (537803) Package of 50 helmet lenses (538203) Personal air filter (538142) 50' starter breathing hose (538012) 50' section PBH-1 blast hose with couplings (521802) DCV-5 Di-Carb nozzle (501682) Package of 10 coupling washers (524032) Package of 10 nozzle washers (524062) | 223111 | 600 lb |
| XL-Super 650 with 780 Remote Control System (Under Pressure) NO | OSHA Package includes: NOVA 3 respirator helmet (537803) Package of 50 helmet lenses (538203) Personal air filter (538142) 50' starter breathing hose (538012) 50' section PBH-1 blast hose with couplings (521802) DCV-5 Di-Carb nozzle (501682) Package of 10 coupling washers (524032) Package of 10 nozzle washers (524062) TE: To be fully OSHA compliant, a CO monitor is required when using a compressor for operator breathing air supply. | 213112 In air | 600 lb |
| Portable Systems XL-Super 350 with 680 Remote Control System (Bleed Down) | (6½ cubic foot capacity) used with ambient air pump. OSHA Package includes: NOVA 2000 respirator helmet (537822) Ambient air pump (538192) 50' starter breathing hose (538022) (Helmet, pump and hose available as package, part# 537972) Package of 50 helmet lenses (538202) 50' section PBH-1 blast hose with couplings (521802) DCV-5 Di-Carb nozzle (501682) Package of 10 coupling washers (524032) Package of 10 nozzle washers (524062) | 223113 | 600 lb |
| XL-Super 350 with 780 Remote Control System (Under Pressure) | OSHA Package includes: NOVA 2000 respirator helmet (537822) Ambient air pump (538192) 50' starter breathing hose (538022) (Helmet, pump and hose available as package, part# 537972) Package of 50 helmet lenses (538202) 50' section PBH-1 blast hose with couplings (521802) DCV-5 Di-Carb nozzle (501682) Package of 10 coupling washers (524032) Package of 10 nozzle washers (524062) | 223114 | 600 lb |
| | NOTE: An "Air Conditioner" cannot be used with breathing air pumps. | | |
| | | | |

Refer to Section J for Warnings & OSHA Statements.



| • | | | |
|--|---|----------------|--------------------|
| MODEL | SYSTEM DESCRIPTION | PART NUMBER | SHIPPING WEIGHT |
| PORTABLE 1050 S Super 1050 Manual System | Systems (10½ cubic foot capacity, 1¼" pipe string): Portable 1050 Vessel includes: Manual Sure-Flo® grit valve (290383) Air gauge (550242) Manual air, choke & shut-off valves (517452) Note: Does not include remote control handle and dual-line hose. | 241101 | 750 lb |
| Super 1050 Manual System with Separator | Portable 1050 Vessel with DF-2 Dry-Flo moisture and oil separator (290192) includes: Manual Sure-Flo® grit valve (290383) Air gauge (550242) Manual air, choke & shut-off valves (517452) Note: Does not include remote control handle and dual-line hose. | 241102 | 750 lb |
| Super 1050 with 680 Remote Control System (Bleed Down) | Portable 1050 Vessel includes: Pneumatic control system complete with manual Sure-Flo® grit valve (290383) Air valve (518062) Remote control handle (290164) 55' dual-line hose with fittings (521892) | 241103 | 790 lb |
| Super 1050 with 780 Remote Control System (Under Pressure) | Portable 1050 Vessel includes: Pneumatic control system complete with automatic Sure-Flo® grit valve (290215) Air valve (518062) Remote control handle (290164) 55' dual-line hose with fittings (521892) | 241104 | 790 lb |
| STATIONARY 1050 |) Systems (10½ cubic foot capacity, 1¼" pipe string): | | |
| Super 1050S Manual System | Stationary 1050 Vessel includes: Manual Sure-Flo® grit valve (290383) Air gauge (550242) Manual air, choke & shut-off valves (517452) Note: Does not include remote control handle and dual-line hose. | 241001 | 750 lb |
| Super 1050S Manual System with Separator | Stationary 1050 Vessel with DF-2 Dry-Flo moisture and oil separator (290192) includes: Manual Sure-Flo® grit valve (290383) Air gauge (550242) Manual air, choke & shut-off valves (517452) Note: Does not include remote control handle and dual-line hose. | 241002 | 750 lb |
| Super 1050S with 680 Remote Control System (Bleed Down) | Stationary 1050 Vessel includes: Pneumatic control system complete with manual Sure-Flo® grit valve (290383) Air valve (518062) Remote control handle (290164) 55' dual-line hose with fittings (521892) | 241003 | 790 lb |
| Super 1050S with 780 Remote Control System (Under Pressure) | Stationary 1050 Vessel includes: Pneumatic control system complete with automatic Sure-Flo® grit valve (290215) Air valve (518062) Remote control handle (290164) 55' dual-line hose with fittings (521892) | 241004 | 790 lb |
| | | | |

NOTE: These assemblies do not include blast nozzles or blast hose. For details on your many choices of Empire nozzles and hoses, please refer to Section G.

| 🔶 Superl | Blast® 1050 Systems | | |
|--|---|---------------------|--------------------|
| MODEL | SYSTEM DESCRIPTION | PART NUMBER | SHIPPING WEIGHT |
| OSHA COMPLIA | NT PACKAGES | | |
| Portable Systems XL-Super 1050 with 680 Remote Contro System (Bleed Down) | | r 243111 | 915 lb |
| XL-Super 1050 with 780 Remote Contro System (Under Pressure) | | 243112 an air | 915 lb |
| | | | |
| Portable Systems XL-Super 1050 with 680 Remote Control System (Bleed Down) | s (10½ cubic foot capacity) used with ambient air pur OSHA Package includes: NOVA 2000 respirator helmet (537822) Ambient air pump (538192) 50' starter breathing hose (538022) (Helmet, pump and hose available as package, part# 537972) Package of 50 helmet lenses (538202) 50' section PBH-1¼ blast hose with couplings (521842) DCV-6 Di-Carb nozzle (501692) Package of 10 coupling washers (524032) Package of 10 nozzle washers (524062) | mp 243113 | 915 lb |
| XL-Super 1050 with 680 Remote Control System (Under Pressure) | OSHA Package includes: NOVA 2000 respirator helmet (537822) Ambient air pump (538192) 50' starter breathing hose (538022) (Helmet, pump and hose available as package, part# 537972) Package of 50 helmet lenses (538202) 50' section PBH-1¼ blast hose with couplings (521842) DCV-6 Di-Carb nozzle (501692) Package of 10 coupling washers (524032) Package of 10 nozzle washers (524062) | 243114 | 915 lb |
| 1 | NOTE: An "Air Conditioner" cannot be used with breathing air pump | s. | |
| L | | | |

Refer to Section J for Warnings & OSHA Statements.



BLAST ROOM Pressure Vessel Systems:

| 350 Blast Room Pressure Vessel | 3½ Cubic Foot Vessel with 1" pipe string includes: Single outlet vessel, ASME approved 110 volt interlock solenoid (519042) Two sight glasses (545493) Automatic Sure-Flo® grit valve (290215) Air inlet filter, 50 micron (504632) Pressure regulator, high flow (517295) MG-78 exhaust valve (290182) Choke & shut-off valves Remote control handle (290164) 55' of dual-line hose with fittings (521892) | 235351 | 350 lb |
|------------------------------------|--|--------|--------|
| 650 Blast Room Pressure Vessel | 61/2 Cubic Foot Vessel with 11/4" pipe string includes: Single outlet vessel, ASME approved 110 volt interlock solenoid (519042) Two sight glasses (545493) Automatic Sure-Flo® grit valve (290215) Air inlet filter, 50 micron (504632) Pressure regulator, high flow (517295) MG-78 exhaust valve (290182) Choke & shut-off valves Remote control handle (290164) 55' of dual-line hose with fittings (521892) | 235651 | 550 lb |
| 1050 Blast Room Pressure Vessel | 10½ Cubic Foot Vessel with 1¼" pipe string includes: Single outlet vessel, ASME approved 110 volt interlock solenoid (519042) Two sight glasses (545493) Automatic Sure-Flo® grit valve (290215) Air inlet filter, 50 micron (504632) Pressure regulator, high flow (517295) MG-78 exhaust valve (290182) Choke & shut-off valves Remote control handle (290164) 55' of dual-line hose with fittings (521892) | 235051 | 900 lb |

The distributor must review each application carefully with the customer and add additional items as required. Please review required items and considerations when putting a complete system together:

- 1. Blast hose assembly normally recommended is 1" diameter x 50' long. If blast hose is longer than 50', additional dual line must be purchased.
- 2. Nozzle size and type, Di-Carb[™] venturi, is fine for most applications. Media type, available air supply and production requirements should define nozzle type and size.
- **3.** Exhaust blow-down hose must be attached to MG-78 exhaust valve and connect to the reclaimer, airwash, etc., to assure a clean environment when vessel depressurizes.
- 4. Umbrella assembly (Part # 290420) may be required for installation over the 6" diameter inlet of the vessel when storage hopper feeds media automatically.
- 5. For aggressive media, such as steel grit and aluminum oxide, upgrading to a boron-carbide restrictor kit (Part #290184) in the MG-78 exhaust valve is recommended.
- 6. Electric remote controls are available as an option. (Refer to Section F.)
- 7. An air vibrator solenoid valve assembly (Part # 321050) is required when adapting to an existing Empire vibrating airwash system.

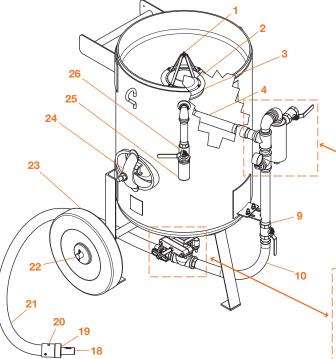


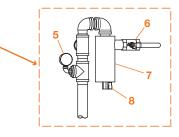
SuperBlast[®] Control **Systems**

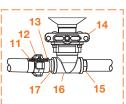
Manual Control System (Non-OSHA) used on 350, 650 and 1050 Pressure Vessels

| | ₽ | |
|------|---|--|
| Item | Description | PART# |
| 1 | E/Z Fill™ bag breaker/screener (See Section F for details.) | 290367 |
| 2 | "O" ring , 6" rubber | 523872 |
| 3 | Sealing plunger (PVC coated) | 525072 |
| 4 | Pipe nipple, 1" x 7" (350) Pipe nipple, 1¼" x 10" (650) Pipe nipple, 1¼" x 13" (1050) Elbow, reducing 1¼" x 1" (350) Elbow, 1¼" (650,1050) Pipe nipple, 1¼" x 3½" (vertical all) | 546272 546382 546891 543952 543792 546342 |
| 5 | Air pressure gauge, 0-160 psi, 1/4" NPT | 550242 |
| 6 | Manual air valve, 11/4" NPT (350, 650,1050) | 518502 |
| 7 | DF-2 manual drain separator, 1¼" NPT, with built-in check valve ADS-2 Automatic air filter, 1¼" NPT (optional) | 290192 504632 |
| 8 | Petcock, ¼" NPT | 520642 |
| 9 | Manual air valve, 1" NPT (350) Manual air valve, 1¼" NPT (650, 1050) | 518492 518502 |
| | | |

| | Flexible hose w/fittings for 350 (Before 5/1/84) Flexible hose w/fittings for 350 (After 5/1/84) | 520922 |
|-----------------|--|--|
| 10 | Flexible hose w/fittings for 650 (Before 5/1/84) Flexible hose w/fittings for 650 (After 5/1/84) Flexible hose w/fittings for 1050 (Before 5/1/84) Flexible hose w/fittings for 1050 (After 5/1/84) | 290318 521022 290319 521062 520982 |
| 11 Qu | uick snap coupling (not included) (See Section G.) |) _ |
| 12 | Safety pin | 510511 |
| 13 / | Aluminum tank coupling, 11/4" NPT, with washer | 753262 |
| 14 | Manual Sure-Flo® valve assembly (See Section F for details.) | 290383 |
| 15 | Adapter, 1" (350) Adapter, 1¼" (650 & 1050) | 522112 520262 |
| 16 | Tee, 2" x 1¼" x 1¼" NPT | 545752 |
| 17 | Close nipple, 11/4" NPT, extra heavy duty | 546292 |
| 18 N | ozzle (not included) (See Section G for details.) | - |
| 19 | Nozzle washer (not included) (See Section G.) | - |
| 20 N | Nozzle coupling (not included) (See Section G.) | - |
| 21 | Blast hose (not included) (See Section G.) | - |
| 22 | Axle, 5⁄%" OD x 26" L (350) Axle, 1" OD x 32½" L (650) Axle, 1" OD x 36½" L (1050) | 504692 504702 504712 |
| 23 _V | Wheel, 12" semi-pneumatic, 5%" hub (350) Vheel, 16" semi-pneumatic, 1" hub (650 & 1050) | 505062 505072 |
| 24 | Inspection door, 6" x 8" Nut, inspection door Gasket, inspection door Bolt, inspection door | 506152 552302 524152 506153 |
| 25 | Sound attenuator, 1" NPT | 753322 |
| 26 | Manual air valve, 1" NPT | 518492 |







WARNING

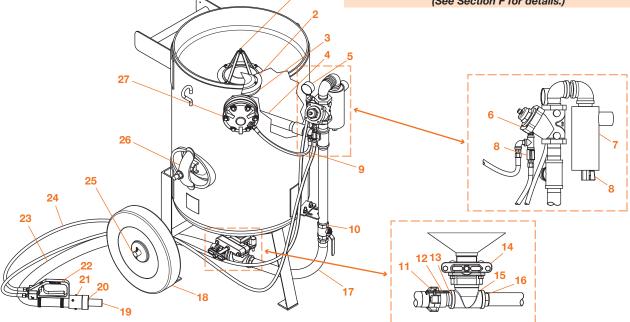
- Inspect couplings and blast hose daily for splits, bubbles, soft spots, wear, etc. Make sure nozzle washers are in good condition and screw heads are snug against coupling's surface. The safety pin must be in place to prevent quick coupling disconnection.
 When assembling couplings to blast hose only use #8 x 5/8" large self-tapping sheet metal screw (P/N 554232) for cast brass and aluminum couplings and #8 x 3/8" large self-tapping sheet metal screw (P/N 554242) for all steel couplings.
 Use of other types of screws may create a safety hazard. Empire will not warrant equipment or assume responsibility for damage or injury resulting from neglect or use of improper parts.

SuperBlast® Control Systems: 680

680 Control System used on 350, 650 & 1050 Pressure Vessels

| Item | Description | PART# |
|------|---|--|
| 1 | E/Z Fill™ bag breaker/screener (See Section F for details.) | 290367 |
| 2 | "O" ring , 6" rubber | 523872 |
| 3 | Sealing plunger (PVC coated) | 525072 |
| 4 | Pipe nipple, 1" x 7" (350) Pipe nipple, 1¼" x 10" (650) Pipe nipple, 1¼" x 13" (1050) Elbow, reducing 1¼" x 1" (350) Elbow, 1¼" (650,1050) Pipe nipple, 1¼" x 3½" (vertical all) | 546272 546382 546891 543952 543792 546342 |
| 5 | Air pressure gauge, 0-160 psi, 1/4" NPT | 550242 |
| 6 | Automatic air valve, 1" NPT, with bleed (350) Automatic air valve, $1\frac{1}{14}$ " NPT, with bleed (650, 1050) | 518052 518062 |
| 7 | DF-2 manual drain separator, 1¼" NPT, with built-in check valve ADS-2 Automatic air filter, 1¼" NPT (Optional) | 290192 504632 |
| 8 | Petcock, ¼" NPT | 520642 |
| 9 | Control hose, ¼" ID w/fittings,14" L (350) Control hose, ¼" ID w/fittings,14" L (650) Control hose, ¼" ID w/fittings,16" L (1050) | 290372 290372 290374 |
| 10 | Manual air valve, 1" NPT (350) Manual air valve, 1¼" NPT (650 & 1050) | 518492 518502 |
| 11 | Aluminum tank coupling | 753262 |
| 12 | Safety pin | 510511 |
| 13 | Close nipple, 11/4" NPT, extra heavy duty | 546292 |
| 14 | Manual Sure-Flo® valve assembly (See Section F for details.) | 290383 |

| Item | Description | PART# |
|------|---|--|
| 15 | Tee, 2" x 1¼" x 1¼" NPT | 545752 |
| 16 | Adapter, 1" Adapter, 1¼" | 522112 520262 |
| 17 | Flexible hose w/fittings for 350 (Before 5/1/84) Flexible hose w/fittings for 350 (After 5/1/84) Flexible hose w/fittings for 650 (Before 5/1/84) Flexible hose w/fittings for 650 (After 5/1/84) Flexible hose w/fittings for 1050 (Before 5/1/84) Flexible hose w/fittings for 1050 (After 5/1/84) | 520922 290318 521022 290319 521062 520982 |
| 18 | Wheel, 12" semi-pneumatic, 5%" hub (350) Wheel, 16" semi-pneumatic, 1" hub (650 & 1050) | 505062 505072 |
| 19 | Nozzle (included with XL packages only)) (See Section G for details.) | - |
| 20 | Nozzle washer (included with XL packages only) (See Section G for details.) | - |
| 21 | Nozzle coupling (included with XL packages only) (See Section G for details.) | - |
| 22 | Pneumatic Saf-Stop II™ remote control handle (See Section F for details.) | 290164 |
| 23 | Blast hose (included with XL packages only) (See Section G for details.) | - |
| 24 | Dual-line hose hose w/fittings (30') Dual-line hose hose w/fittings (55') | 521962 521892 |
| 25 | Axle, 5½" OD x 26" L (350) Axle, 1" OD x 32½" L (650) Axle, 1" OD x 36½" L (1050) | 504692 504702 504712 |
| 26 | Inspection door, 6" x 8" Nut, inspection door Gasket, inspection door Bolt, inspection door | 506152 552302 524152 506153 |
| 27 | MG-72 exhaust valve (See Section F for details.) | 290181 |



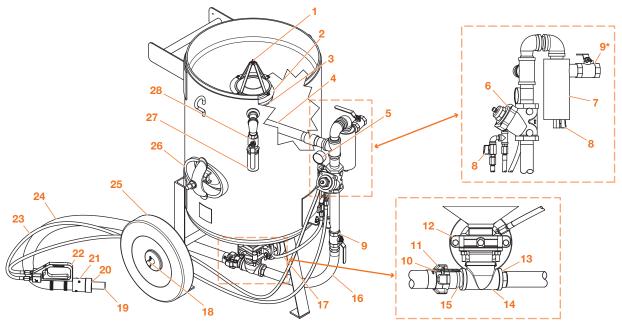
- WARNING
 1. Inspect couplings and blast hose daily for splits, bubbles, soft spots, wear, etc. Make sure nozzle washers are in good condition and screw heads are snug against coupling's surface. The safety pin must be in place to prevent quick coupling disconnection.
 2. When assembling couplings to blast hose only use #8 x 5/8" large self-tapping sheet metal screw (P/N 554232) for cast brass and aluminum couplings and #8 x 3/8" large self-tapping sheet metal screw (P/N 554242) for all steel couplings.
 3. Use of other types of screws may create a safety hazard. Empire will not warrant equipment or assume responsibility for damage or injury resulting from neglect or use of improper parts.

SuperBlast® Control Systems: 780

780 Control System used on 350, 650 & 1050 Pressure Vessels

| Item | Description | PART# |
|------|---|--|
| 1 | E/Z Fill™ bag breaker/screener (See Section F for details.) | 290367 |
| 2 | "O" ring , 6" rubber | 523872 |
| 3 | Sealing plunger (PVC coated) | 525072 |
| 4 | Pipe nipple, 1" x 7" (350) Pipe nipple, 1¼" x 10" (650) Pipe nipple, 1¼" x 13" (1050) Elbow, reducing 1¼" x 1" (350) Elbow, 1¼" (650,1050) Pipe nipple, 1¼" x 3½" (vertical all) | 546272 546382 546891 543952 543792 546342 |
| 5 | Air pressure gauge, 0-160 psi, 1/4" NPT | 550242 |
| 6 | Automatic air valve, 1" NPT, with bleed (350) Automatic air valve, $1\frac{1}{14}$ " NPT, with bleed (650, 1050) | 518052 518062 |
| 7 | DF-2 manual drain separator, 1¼" NPT, with built-in check valve ADS-2 Automatic air filter, 1¼" NPT (Optional) | 290192 504632 |
| 8 | Petcock, 1/4" NPT | 520642 |
| 9 | Manual air valve, 1" NPT (350) Manual air valve, 1¼" NPT (650 & 1050)* | 518492 518502 |
| 10 | Safety pin | 510511 |
| 11 | Aluminum tank coupling | 753262 |
| 12 | Automaticl Sure-Flo® valve assembly (See Section F for details.) | 290215 |
| 13 | Adapter, 1" Adapter, 1¼" | 522112 520262 |
| 14 | Tee, 2" x 1¼" x 1¼" NPT | 545752 |
| 15 | Close nipple, 11/4" NPT, extra heavy duty | 546292 |

| Item | Description | PART# |
|------|---|--|
| 16 | Flexible hose w/fittings for 350 (Before 5/1/84) Flexible hose w/fittings for 350 (After 5/1/84) Flexible hose w/fittings for 650 (Before 5/1/84) Flexible hose w/fittings for 650 (After 5/1/84) Flexible hose w/fittings for 1050 (Before 5/1/84) Flexible hose w/fittings for 1050 (After 5/1/84) | 520922 290318 521022 290319 521062 520982 |
| 17 | Control hose, ¼" ID w/fittings, 23" L (350) Control hose, ¼" ID w/fittings, 27" L (650) Control hose, ¼" ID w/fittings, 36" L (1050) | 290371 290373 521902 |
| 18 | Axle, 5⁄4" OD x 26" L (350) Axle, 1" OD x 32½" L (650) Axle, 1" OD x 36½" L (1050) | 504692 504702 504712 |
| 19 | Nozzle (included with XL packages only)) (See Section G for details.) | - |
| 20 | Nozzle washer (included with XL packages only) (See Section G for details.) | - |
| 21 | Nozzle coupling (included with XL packages only) (See Section G for details.) | - |
| 22 | Pneumatic Saf-Stop II™ remote control handle (See Section F for details.) | 290164 |
| 23 | Dual-line hose hose w/fittings (30') Dual-line hose hose w/fittings (55') | 521962 521892 |
| 24 | Blast hose (included with XL packages only) (See Section G for details.) | - |
| 25 | Wheel, 12" semi-pneumatic, ⁵ ⁄ ₄ " hub (350) Wheel, 16" semi-pneumatic, 1" hub (650 & 1050) | 505062 505072 |
| 26 | Inspection door, 6" x 8" Nut, inspection door Gasket, inspection door Bolt, inspection door | 506152 552302 524152 506153 |
| 27 | Sound attenuator, 1" NPT | 753322 |
| 28 | Manual air valve, 1" NPT | 518492 |



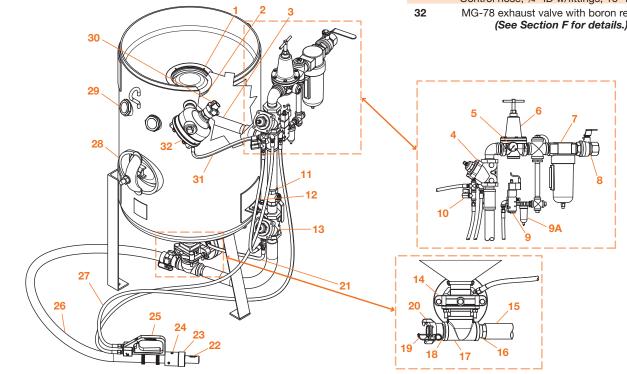
- WARNING
 1. Inspect couplings and blast hose daily for splits, bubbles, soft spots, wear, etc. Make sure nozzle washers are in good condition and screw heads are snug against coupling's surface. The safety pin must be in place to prevent quick coupling disconnection.
 2. When assembling couplings to blast hose only use #8 x 5/8" large self-tapping sheet metal screw (P/N 554232) for cast brass and aluminum couplings and #8 x 3/8" large self-tapping sheet metal screw (P/N 554242) for all steel couplings.
 3. Use of other types of screws may create a safety hazard. Empire will not warrant equipment or assume responsibility for damage or injury resulting from neglect or use of improper parts.

SuperBlast[®] Control Systems: Blast Room

Blast Room Systems for 350, 650 & 1050 Pressure Vessels

| Item | Description | PART# |
|------|---|--|
| 1 | "O" ring , 6" rubber | 523872 |
| 2 | Sealing plunger (PVC coated) | 525072 |
| 3 | Pipe nipple, 1" x 7" (350) Pipe nipple, 1¼" x 10" (650) Pipe nipple, 1¼" x 13" (1050) Elbow, reducing 1¼" x 1" (350) Elbow, 1¼" (650,1050) Pipe nipple, 1¼" x 3½" (vertical all) | 546272 546382 546891 543952 543792 546342 |
| 4 | Automatic air valve, 1" NPT, with bleed (350) Automatic air valve, $1\frac{1}{14}$ " NPT, with bleed (650, 1050) | 518052 518062 |
| 5 | Air pressure gauge, 0-160 psi, 1/4" NPT | 550242 |
| 6 | Regulator, relieving, 11/4" NPT, high low | 517295 |
| 7 | ADS-2 Automatic air filter, 11/4" NPT | 504632 |
| 8 | Manual air valve (brass), ¼" NPT, locking | 518941 |
| 9 | Safety interlock solenoid valve, 120 VAC Replacement coil, 120 VAC | 519042 517086 |
| 9A | Filter, ¼" manual | 504552 |
| 10 | Petcock, 1/4" NPT | 520642 |
| 11 | Manual air valve, 1" NPT (350) Manual air valve, 1¼" NPT (650, 1050) | 518492 518502 |
| 12 | Control hose, ¼" ID w/fittings, 23" L (350, 650) Control hose, ¼" ID w/fittings, 40" L (1050) | 290371 290376 |
| 13 | Automatic air valve, 1" NPT, no bleed (350) Automatic air valve, 1¼" NPT, no bleed (650, 1050) | 517042 517052 |
| 14 | Automatic Sure-Flo® valve assembly (See Section F for details.) | 290215 |

| Item | Description | PART# |
|------|--|--------------------------------------|
| 15 | Flexible hose w/fittings for 350 Flexible hose w/fittings for 650 (After 5/1/84) Flexible hose w/fittings for 1050 (After 5/1/84) | 290318 290319 520982 |
| 16 | Adapter, 1¼" NPT x 1", ball (350) Adapter, 1¼" NPT x 1¼", ball (650,1050) | 522112 520262 |
| 17 | Tee, 2" x 1¼" x 1¼" NPT | 545752 |
| 18 | Close nipple, 1¼" NPT, extra heavy duty | 546292 |
| 19 | Safety pin | 510511 |
| 20 | Aluminum tank coupling, 11/4" NPT with washer | 753262 |
| 21 | Control hose, 1/4" ID w/fittings, 23" L (350) Control hose, 1/4" ID w/fittings, 27" L (650) Control hose, 1/4" ID w/fittings, 36" L (1050) | 290371 290373 521902 |
| 22 | Nozzle (not included) (See Section G for details.) | - |
| 23 | Nozzle washer (not included) (See Section G.) | - |
| 24 | Nozzle coupling (not included) (See Section G.) | - |
| 25 | Saf-Stop II [™] pneumatic remote control handle Sure Stop remote control handle (optional) (See Section F for details.) | 290164 290166 |
| 26 | Blast hose (not included) (See Section G.) | - |
| 27 | Dual-line hose hose w/fittings (30') Dual-line hose hose w/fittings (55') | 521962 521892 |
| 28 | Inspection door, 6" x 8" Nut, inspection door Gasket, inspection door Bolt, inspection door | 506152 552302 524152 506153 |
| 29 | Sight glass, 2" NPT | 545493 |
| 30 | Aluminum tank coupling, 11/4" NPT with washer | 753262 |
| 31 | Control hose, ¼" ID w/fittings, 14" L (350, 650) Control hose, ¼" ID w/fittings, 16" L (1050) | 290372 290374 |
| 32 | MG-78 exhaust valve with boron restrictor (See Section F for details.) | 290582 |



| W | Ά | R | Ν | 11 | | G |
|---|---|---|---|----|--|---|
|---|---|---|---|----|--|---|

- Inspect couplings and blast hose daily for splits, bubbles, soft spots, wear, etc. Make sure nozzle washers are in good condition and screw heads are snug against coupling's surface. The safety pin must be in place to prevent quick coupling disconnection.
 When assembling couplings to blast hose only use #8 x 5/8" large self-tapping sheet metal screw (P/N 554232) for cast brass and aluminum couplings and #8 x 3/8" large self-tapping sheet metal screw (P/N 554242) for all steel couplings.
 Use of other types of screws may create a safety hazard. Empire will not warrant equipment or assume responsibility for damage or injury resulting from neglect or use of improper parts.



Section B: Table of Contents

PRS Model Descriptions

| PRS-10 Systems B2 Plan View B5 | PRS-6 Systems | B2 |
|-----------------------------------|----------------|----|
| Plan View B5 | PRS-10 Systems | B2 |
| | Plan View | B5 |

Options

| Electrical | B3 |
|-----------------|----|
| System | B3 |
| Media Recovery | B3 |
| Dust Collectors | B3 |

Parts

| System Assembly | B4 |
|---|--------------------|
| Reclaimer | B6 |
| Dust Collector, Bag House | B7 |
| Dust Collector, Cartridge | B8 |
| Pressure Vessels with 780 Control System | B9 |
| Pressure Vessels with Blast Room Control System | B10 |
| Pneumatic Saf-Stop II™ Remote Control Handle | Refer to Section F |
| Pneumatic Sure-Stop Remote Control Handle | Refer to Section F |

Options Details

| Bag Shaker | B11 |
|---|-----|
| Lid Assembly for Leg Extension for 55 Gallon Drum | B11 |
| Photohelic Cartridge Cleaning | B11 |
| Vibrating Reclaimer Screen | B12 |
| Sweep-in Recovery Troughs | B12 |



All Pneumatic Recovery Systems include the items listed below:

- 61/2 or 101/2 cubic-foot media storage hopper
- 900 CFM tunable reclaimer with Ultrawear lining
- Media recovery hopper, 30" width x 30" depth x 12" height
- 25' long, heavy-duty, media conveying hose
- DCM-200hv media filtration system or cartridge dust collector (CDC)
- 10 horsepower blower assembly with fused disconnect
- Blower exhaust damper
- 460 volt/60 hertz/3 phase electricals
- Stationary chassis weldment

| MODEL | SYSTEM DESCRIPTION | PART NUMBER | SHIPPING WEIGHT |
|------------|--|----------------|--------------------|
| PRS | Used with existing 61/2 or 101/2 cubic-foot pressure vessels | | |
| PRS-3 | | Consult | Factory |
| PRS-6 | 61/2 cubic-foot storage hopper with DCM-200hv media filtration system | 245006 | 1500 lb |
| PRS-6CDC | 61/2 cubic-foot storage hopper with cartridge dust collector (CDC) | 245007 | 1500 lb |
| PRS-6D | 61/2 cubic-foot storage hopper with DCM-200hv and rolling chassis | 246006 | 1500 lb |
| PRS-6DCDC | 61/2 cubic-foot storage hopper with CDC and rolling chassis | 246007 | 1500 lb |
| PRS-10 | 101/2 cubic-foot storage hopper with DCM-200hv media filtration system | 245010 | 1750 lb |
| PRS-10CDC | 101/2 cubic-foot storage hopper with cartridge dust collector (CDC) | 245011 | 1750 lb |
| PRS-10D | 101/2 cubic-foot storage hopper with DCM-200hv and rolling chassis | 246010 | 1750 lb |
| PRS-10DCDC | 10½ cubic-foot storage hopper with CDC and rolling chassis | 246011 | 1750 lb |

PRS 780 Includes a 6½ or 10½ cubic-foot pressure vessel equipped with 780 remote controls

| PRS-3 | | Consult | Factory |
|-------------|---|---------|---------|
| PRS-6S | 61/2 cubic-foot pressure vessel with DCM-200hv media filtration system | 247106 | 2525 lb |
| PRS-6SCDC | 61/2 cubic-foot pressure vessel with cartridge dust collector (CDC) | 247107 | 2525 lb |
| PRS-6SD | 61/2 cubic-foot pressure vessel with DCM-200hv and rolling chassis | 246106 | 2525 lb |
| PRS-6SDCDC | 61/2 cubic-foot pressure vessel with CDC and rolling chassis | 246108 | 2525 lb |
| PRS-10S | 101/2 cubic-foot pressure vessel with DCM-200hv media filtration system | 247110 | 2775 lb |
| PRS-10SCDC | 101/2 cubic-foot pressure vessel with cartridge dust collector (CDC) | 247111 | 2775 lb |
| PRS-10SD | 101/2 cubic-foot pressure vessel with DCM-200hv and rolling chassis | 246110 | 2775 lb |
| PRS-10SDCDC | 101/2 cubic-foot pressure vessel with CDC and rolling chassis | 246111 | 2775 lb |
| | | | |

PRS Room Includes a 6½ or 10½ cubic-foot pressure vessel equipped with blast room remote controls

| actory |
|---------|
| 2525 lb |
| 2525 lb |
| 2775 lb |
| 2775 lb |
| 2775 lb |
| 2775 lb |
| |

Meanings of Suffixes

"S" includes pressure vessel

"D" includes rolling chassis (dolly)

"SD" includes vessel and rolling chassis

"CDC" includes cartridge dust collector



| | FACTORY INSTALLED | CUSTOMER INSTALLED |
|---|----------------------|-----------------------|
| Electrical Options | | |
| 208 Volt, 60 Hertz, 3 Phase | 290457 | - |
| 230 Volt, 60 Hertz, 3 Phase | 290445 | - |
| 460 Volt, 60 Hertz, 3 Phase | Standard | - |
| 575 Volt, 60 Hertz, 3 Phase | 290473 | - |
| 380 Volt, 50 Hertz, 3 Phase | 290547 | - |
| System Options | | |
| 780 to 680 pneumatic remote controls for PRS-6 models | 290467 | 290468 |
| 780 to 680 pneumatic remote controls for PRS-10 models | 290469 | 290470 |
| Air gauge, ¼" NPT, 0–160 PSI | 550242 | 550242 |
| Air pressure regulator, 1¼" NPT | 517291 | 517291 |
| Adaptable ring to mount competitive 24" dia. blasters to PRS-6 & PRS-6D | - | 290456 |
| Adaptable ring to mount competitive 30" dia. blasters to PRS-10 & PRS-10D | - | 290458 |
| Grit cut-off switch assembly for blow-off with 780 remote | 290424 | 290424 |
| Lockable air-inlet valve, 1¼" (requires PN 546332 nipple) | 518941 | 518941 |
| Moisture separator ADS-2, 11/4" automatic | 504632 | 504632 |
| Sound attenuator (90 dBA) | 140537 | 140537 |
| Sound attenuator (85 dBA) | 549994 | 549994 |
| Trouble-shooting gauge for system pneumatics | - | 140382 |

Media Recovery Options

| Magnetic separator, for reclaimer, single layer grate | 511572 | 511572 |
|---|--------|--------|
| Vibrating Reclaimer Screen | 290447 | 290447 |
| Sweep-in trough, 8' long, "W" module (includes deduction of standard hopper) | 340160 | - |
| Sweep-in trough, 10' long, "W" module (includes deduction of standard hopper) | 340161 | - |
| Sweep-in trough, 12' long, "W" module (includes deduction of standard hopper) | 340162 | - |
| Sweep-in recovery hopper (includes deduction of standard hopper) | 768215 | 768215 |
| Sweep-up recovery hopper (includes deduction of standard hopper) | 768214 | 768214 |
| | | |

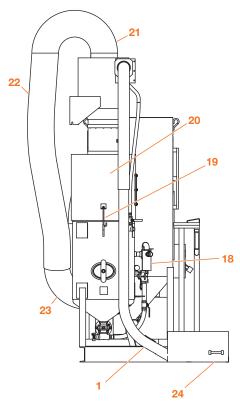
(Sweep-in receptacles must be recessed. Consult factory for pit requirements or optional designs.)

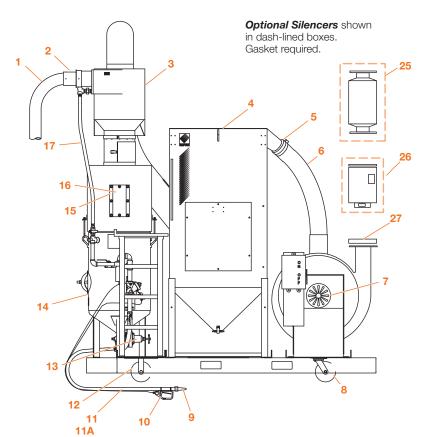
Dust Collector Options

| For DCM-200hv | 113300 | 113300 |
|--|-----------------|---------|
| Bag shaker, automatic electric, 115 volts | 140340 | 140390 |
| Bag shaker, automatic pneumatic | 140683 | 140684 |
| HEPA filter | Consult I | Factory |
| HEPA filter, pressure differential gauge assembly | Consult I | Factory |
| Leg extension kit (includes stand and lid assembly) | 140256 | 140256 |
| SuperSmooth dust bags (30 required with customer installation) | 140682 | 516181 |
| For CDC-hv | 113020 | 113020 |
| HEPA filter | Consult Factory | |
| HEPA filter, pressure differential gauge assembly Consult Factor | | Factory |
| Leg extension kit (includes stand and lid assembly) | 140257 | 140257 |
| Photohelic cartridge cleaning, automatic pulse | 140900 | 141900 |



System Assembly





Guide to Part Numbers

| MODEL | | PRS-6 | PRS-10 |
|-------|---|--|--------|
| Item | Description | PART NUMBERS | |
| 1 | Hose, heavy duty, 4" diameter (25' standard; lengths to 50') | 515911 | 515911 |
| 2 | Adapter, 4" x 6", reclaimer inlet | 764032 | 764032 |
| | Unlined reclaimer assembly, 6" inlet (does not include adapter) | 140441 | 140441 |
| 3 | Ultrawear lining for reclaimer | 526193 | 526193 |
| | Wear plate for reclaimer | 514491 | 514491 |
| 4 | Dust collector, DCM-200hv PRS | 113300 | 113300 |
| - | Dust collector, CDChv | 113020 | 113020 |
| 5 | Clamp, 6" | 520551 | 520551 |
| 6 | Hose, 6" x 8', standard | 515641 | 515641 |
| Ŭ | Hose, 6" x 11', with leg extension | 516101 | 516101 |
| | Blower assembly, 208V, 60 Hz, 3 phase | 549932 | 549932 |
| | Blower assembly, 460V, 60 Hz, 3 phase | 549942 | 549942 |
| 7 | Blower assembly, 575V, 60 Hz, 3 phase | 549952 | 549952 |
| | Blower motor only, 10 hp, 460V, 60 Hz, 3 phase | 549972 | 549972 |
| | Blower wheel kit (includes wheel and bushing for fan before 2003) | 549943 | 549943 |
| 8 | Caster, swivel with lock | 511511 | 511511 |
| 9 | Nozzle, silicon carbide, SCV-5 (5/16") | 502732 | 502732 |
| 10 | Pneumatic Saf-Stop II remote control handle | 290164 | 290164 |
| | Pneumatic Sure-Stop remote control handle (optional) | 290166 | 290166 |
| 11 | Dual-line hose (55') with fittings | 521892 | 521892 |
| 11A | 1" x 50' blast hose assembly with quick connect and nozzle coupling | 521802 | 521802 |
| 12 | Caster | 511521 | 511521 |
| 13 | Automatic Sure-Flo® grit valve | 290215 | 290215 |
| 10/17 | Daga P4 | and a second | |

www.empire-airblast.com • 215.752.8800

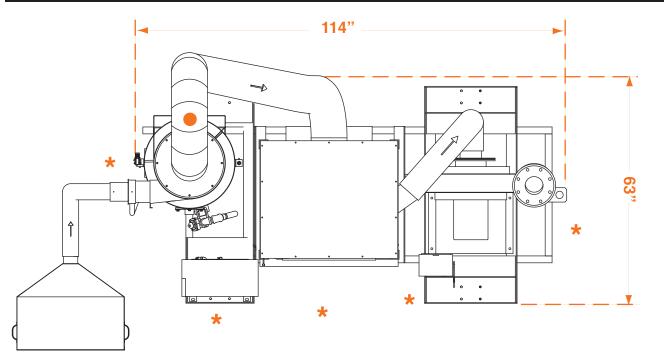
Parts: PRS System Assembly

| MODEL | | PRS-6 | PRS-10 |
|-------|--|--------|---------|
| Item | Description | PART | NUMBERS |
| 14 | Pressure vessel assembly, 780 systems | 221004 | 241004 |
| 14 | Pressure vessel assembly, room systems | 235651 | 235051 |
| 15 | Hold down, window | 768262 | 768262 |
| 16 | Window | 526231 | 526321 |
| 17 | Exhaust hose assembly, 1" | 140691 | 140691 |
| 18 | Pipe string assembly, 780 systems | 520822 | 520822 |
| | Pipe string assembly, room systems | ? | ? |
| 19 | J-bolt, ⅔" — 16 x 8" | 764484 | 764484 |
| 20 | Storage hopper assembly | 290476 | 290477 |
| 20 | Gasket: 1" x 11/2" x 7' for PRS-6; 1" x 2" x 8' for PRS-10 | 523641 | 524443 |
| 21 | Elbow, 10", 180° at top of reclaimer | 584010 | 584010 |
| 22 | Dust hose, 10" x 10' | 516887 | 516887 |
| 22 | Dust hose, 10" x 15' (prior to 2011) | 516888 | 516888 |
| 23 | Elbow, 10", 90° at dust collector inlet | 790228 | 790228 |
| 24 | Media recovery hopper, 30" x 30" x 12" | 768211 | 768211 |

Optional

| 25 | Fan sound attenuator (85 dBA) | 549994 | 549994 |
|----|-------------------------------|--------|--------|
| 26 | Fan sound attenuator (90 dBA) | 140537 | 140537 |
| 27 | Gasket | 526212 | 526212 |



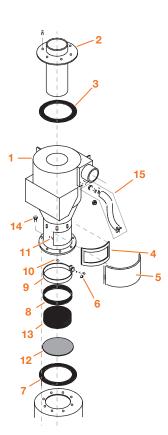


★ Indicates access point. 🔴 Indicates highest point on systems: PRS-6 = 137" • PRS-10 = 139" • PRS-6SD = 140" • PRS-10SD = 142"

Parts: PRS Reclaimer

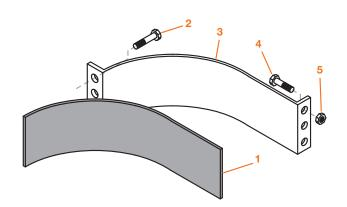
Reclaimer (900 CFM) (Part # 140441)

| | Description | PART NUMBER |
|----|--|--------------------|
| | Unlined reclaimer assembly, 6" inlet | 140441 |
| 1 | Ultrawear lining for reclaimer | 526193 |
| | Wear plate for reclaimer (See details below.) | 514491 |
| 2 | Removable top | 766751 |
| 3 | Gasket, reclaimer to storage hopper | 524371 |
| 4 | Gasket, reclaimer door | 524331 |
| 5 | Door, reclaimer | 760721 |
| 6 | Wing nut, 1⁄4" - 20 | 552392 |
| 7 | Gasket, reclaimer to storage hopper | 524371 |
| 8 | Gasket, tuning band, solid | 524342 |
| 0 | Gasket, tuning band, with slots | 524341 |
| 9 | Tuning band (steel part only), solid | 767581 |
| Ŭ | Tuning band (steel part only), with slots | 760701 |
| 10 | Bolt, ¼" - 20 x 2" | 551782 |
| 11 | Latch and keeper (requires welding) | 509581 |
| 12 | Screen, flat, ⁵ /16", 13" OD | 760711 |
| 13 | Screen, fine 111/2" OD, 8 mesh (standard) | 739041 |
| | Screen, 111/2" OD, 4 mesh | 739051 |
| 14 | Bolt, 3/8" - 16 x 1" (8 required) | 551852 |
| 15 | Exhaust hose assembly | 140691 |
| V | ibrating reclaimer screen (optional) See page B12 for detail | ls . 290447 |
| S | weep-in recovery troughs (optional) See page B12 for deta | ils. |



Reclaimer Wear Plate Factory Installed (Part # 514491) Customer Installed (Part # 514521)

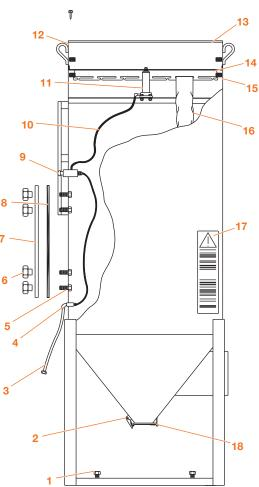
| Reclaim | er Wear Plate Components | |
|---------|--------------------------------------|--------|
| Item | Description | Part # |
| 1 | Rubber band | 524891 |
| 2 | Bolt, 3/8" - 16 x 2" (3 required) | 553892 |
| 3 | Metal band | 761621 |
| 4 | Bolt, 3/8" - 16 x 11/2" (3 required) | 551262 |
| 5 | Nut, ¾" - 16 | 552542 |



Parts: PRS Dust Collectors

DCM-200HV Dust Collector (Part # 113300)

| Item | Description | PART# | |
|------|---|--------|-------|
| 1 | Bolt, levelling, 3/8" - 16 x 2" (4 required) | 553892 | |
| 2 | Latch and keeper (requires welding) | 509581 | |
| 3 | Hose with fittings, ¼" x 16', dust collector | 523161 | |
| 4 | Adapter, 1/4" tube x 1/4" MPT (inlet) | 521081 | 1: |
| - | Connector, brass, ¼" MPT x ¼" ball (outside) | 520222 | |
| 5 | Bolt, 3⁄8" - 16 x 11⁄4" (6 required) | 551852 | |
| 6 | Knob, ¾" - 16 (6 required) | 510461 | |
| 7 | Access door, dust collector | 768342 | |
| 8 | Gasket, access door, 5/8" x 5/8", 103" section | 525711 | 10 |
| Ū | Gasket, 5⁄8" x 5⁄8" (specify length) | 525061 | 10 - |
| | Valve, push-button, 1/8" NPT & #10 - 32, "3P" | 517221 | |
| 9 | Barbed fitting, 1/4" tube x #10 - 32, 2 per assembly | 521101 | 9 |
| | Adapter, 1/4" tube x 1/8" MPT, 90° (for air cylinder) | 520432 | |
| 10 | Tubing, ¼" OD (8' required) | 510541 | കി |
| 11 | Air cylinder, standard collector and auto shaker | 515981 | 8 - 5 |
| | Air cylinder, auto-pneumatic bag shaker only | 515771 | e ll |
| 12 | Gasket, top plate, 1⁄8" x 1⁄4" x 12' | 523551 | 7 |
| 13 | Top plate | 768332 | . 1 |
| 14 | Bag-rack weldment | 760921 | ക |
| 15 | Rubber bumper (8 required) | 523541 | 6 |
| 16 | Dust bag, cotton sateen (30 required) | 515521 | புப |
| 17 | Decal, Instruction/Warning | 567405 | |
| 18 | Gasket, clean-out door, dust collector | 524351 | 5 |
| | Decal, Empire logo | 564305 | 4 |
| | Decal, orange dot strip | 564301 | - |
| | Paint, 6 oz. aerosol, beige | 564476 | |



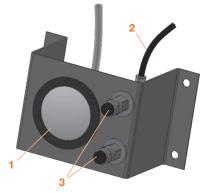
| DCM-200hv Options | PART NUMBERS | | |
|---|----------------------|-----------------------|-------------|
| | FACTORY INSTALLED | CUSTOMER INSTALLED | SEE PAGE |
| Automatic bag shaker cleans bags thoroughly every time the system is turned off. Electric shaker Pneumatic shaker | 140340 140683 | 140390 140684 | B11 Call |
| HEPA filter captures very fine particles. | 140215 | 140215 | - |
| HEPA filter, pressure differential gauge assembly informs operator regarding filter cleanliness. | 140221 | 140221 | - |
| Lid assembly for 55 gallon drum attached securely to clean-our door | 140255 | 140255 | B11 |
| Leg extension kit (includes stand and lid assembly) raises collector so larger collection drum can be placed underneath. | 140256 | 140256 | _ |
| SuperSmooth dust bag handles severe dust loading (30 required) | 516181 | 516181 | - |

Parts: PRS Dust Collectors

CDC-HV Dust Collector (Part # 113020)

| Item | Description | PART# |
|------|--|----------|
| 1 | Bolt, levelling, 3/8" - 16 x 2" (4 required) | 553892 |
| 2 | 16-gallon drum | 504016 |
| 3 | Lid for 16 gallon drum | 850099-1 |
| 5 | Gasket, dust drum lid, 5' (not shown) | 800166 |
| 4 | Gum rubber tube, 4" (specify length) | 523750 |
| 5 | Hose clamp, 4" (2 required) | 520531 |
| | 16 gallon drum assembly (includes items 2 through 5) | 113015 |
| 6 | Knob, filter clamping | 515526 |
| 7 | Gasket, access door, 5/8" x 5/8", 103" section | 525061 |
| ' | Gasket, 5/8" x 5/8" (specify length) | 525061 |
| 8 | Access door, dust collector | 768342 |
| 9 | Knob, 3/8" - 16 (6 required) | 510461 |
| 10 | Bolt, 3/8" - 16 x 11/4" (6 required) | 551852 |
| | Empire logo | 564305 |
| 11 | Diaphragm valve (2 required) | 516352 |
| 12 | Air supply assembly | 140851 |
| 13 | Cartridge filter (2 required) | 515525 |
| 14 | Decal, Instruction/Warning | 567406 |
| 15 | Mini-Helic package (See below) | 550450 |

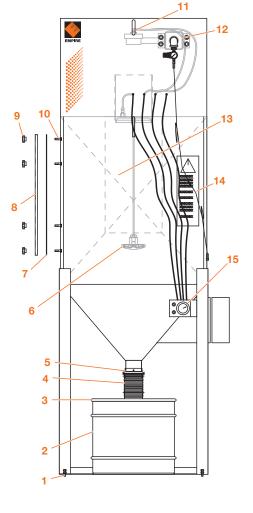
MiniHelic Gauge Assembly (Part # 550450)



Mini-Helic Components

| Item | Description | Part # |
|------|----------------------|--------|
| 1 | Gauge, Mini-Helic | 504201 |
| 2 | Tubing, black, ¼" OD | 510541 |
| 3 | Push-button valve | 520393 |

| CDC-hv Options | PART NUMBERS | | |
|---|----------------------|-----------------------|-------------|
| | FACTORY INSTALLED | CUSTOMER INSTALLED | SEE PAGE |
| Photohelic cartridge cleaning improves system performance, saves operator time. | 140900 | 140900 | B11 |
| HEPA filter captures very fine particles. | 140215 | 140215 | - |
| HEPA filter, pressure differential gauge assembly informs operator regarding filter cleanliness. | 140221 | 140221 | _ |
| Leg extension kit (includes stand and lid assembly) raises collector so larger collection drum can be placed underneath. | 140257 | 140257 | _ |
| Lid assembly for 55 gallon drum attached securely to clean-our door | 140255 | 140255 | B11 |

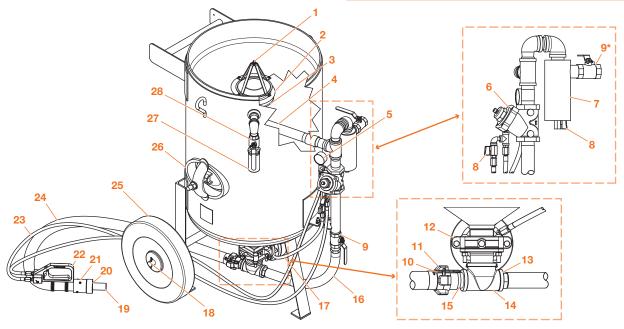


Parts: PRS Pressure Vessels

Pressure Vessels with 780 Control System (Part #s 221004 & 241004)

| Item | Description | PART# |
|------|---|--|
| 1 | E/Z Fill™ bag breaker/screener (See Section F for details.) | 290367 |
| 2 | "O" ring , 6" rubber | 523872 |
| 3 | Sealing plunger (PVC coated) | 525072 |
| 4 | Pipe nipple, 1" x 7" (350) Pipe nipple, 1¼" x 10" (650) Pipe nipple, 1¼" x 13" (1050) Elbow, reducing 1¼" x 1" (350) Elbow, 1¼" (650,1050) Pipe nipple, 1¼" x 3½" (vertical all) | 546272 546382 546891 543952 543792 546342 |
| 5 | Air pressure gauge, 0-160 psi, 1/4" NPT | 550242 |
| 6 | Automatic air valve, 1" NPT, with bleed (350) Automatic air valve, $1^{\prime\prime}$ NPT, with bleed (650, 1050) | 518052 518062 |
| 7 | DF-2 manual drain separator, 1¼" NPT, with built-in check valve ADS-2 Automatic air filter, 1¼" NPT (Optional) | 290192 504632 |
| 8 | Petcock, 1/4" NPT | 520642 |
| 9 | Manual air valve, 1" NPT (350) Manual air valve, 1¼" NPT (650 & 1050)* | 518492 518502 |
| 10 | Safety pin | 510511 |
| 11 | Aluminum tank coupling | 753262 |
| 12 | Automaticl Sure-Flo® valve assembly (See Section F for details.) | 290215 |
| 13 | Adapter, 1" Adapter, 1¼" | 522112 520262 |
| 14 | Tee, 2" x 1¼" x 1¼" NPT | 545752 |
| 15 | Close nipple, 11/4" NPT, extra heavy duty | 546292 |

| Item | Description | PART# |
|------|---|--|
| 16 | Flexible hose w/fittings for 350 (Before 5/1/84) Flexible hose w/fittings for 350 (After 5/1/84) Flexible hose w/fittings for 650 (Before 5/1/84) Flexible hose w/fittings for 650 (After 5/1/84) Flexible hose w/fittings for 1050 (Before 5/1/84) Flexible hose w/fittings for 1050 (After 5/1/84) | 520922 290318 521022 290319 521062 520982 |
| 17 | Control hose, ¼" ID w/fittings, 23" L (350) Control hose, ¼" ID w/fittings, 27" L (650) Control hose, ¼" ID w/fittings, 36" L (1050) | 290371 290373 521902 |
| 18 | Axle, 5⁄%" OD x 26" L (350) Axle, 1" OD x 32½" L (650) Axle, 1" OD x 36½" L (1050) | 504692 504702 504712 |
| 19 | Nozzle (included with XL packages only)) (See Section G for details.) | - |
| 20 | Nozzle washer (included with XL packages only) (See Section G for details.) | - |
| 21 | Nozzle coupling (included with XL packages only) (See Section G for details.) | - |
| 22 | Pneumatic Saf-Stop II™ remote control handle (See Section F for details.) | 290164 |
| 23 | Dual-line hose hose w/fittings (30') Dual-line hose hose w/fittings (55') | 521962 521892 |
| 24 | Blast hose (included with XL packages only) (See Section G for details.) | - |
| 25 | Wheel, 12" semi-pneumatic, 5%" hub (350) Wheel, 16" semi-pneumatic, 1" hub (650 & 1050) | 505062 505072 |
| 26 | Inspection door, 6" x 8" Nut, inspection door Gasket, inspection door Bolt, inspection door | 506152 552302 524152 506153 |
| 27 | Sound attenuator, 1" NPT | 753322 |
| 28 | Manual air valve, 1" NPT | 518492 |



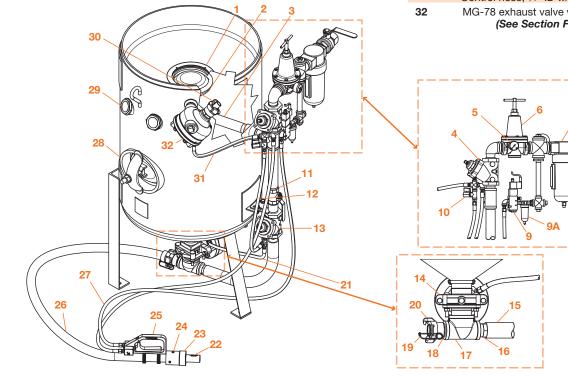
- WARNING
 1. Inspect couplings and blast hose daily for splits, bubbles, soft spots, wear, etc. Make sure nozzle washers are in good condition and screw heads are snug against coupling's surface. The safety pin must be in place to prevent quick coupling disconnection.
 2. When assembling couplings to blast hose only use #8 x 5/8" large self-tapping sheet metal screw (P/N 554232) for cast brass and aluminum couplings and #8 x 3/8" large self-tapping sheet metal screw (P/N 554242) for all steel couplings.
 3. Use of other types of screws may create a safety hazard. Empire will not warrant equipment or assume responsibility for damage or injury resulting from neglect or use of improper parts.

Parts: PRS Pressure Vessels

Pressure Vessels with Blast Room Control System (Part #s 235651 & 235051)

| Item | Description | PART# |
|------|---|--|
| 1 | "O" ring , 6" rubber | 523872 |
| 2 | Sealing plunger (PVC coated) | 525072 |
| 3 | Pipe nipple, 1" x 7" (350) Pipe nipple, 1¼" x 10" (650) Pipe nipple, 1¼" x 13" (1050) Elbow, reducing 1¼" x 1" (350) Elbow, 1¼" (650,1050) Pipe nipple, 1¼" x 3½" (vertical all) | 546272 546382 546891 543952 543792 546342 |
| 4 | Automatic air valve, 1" NPT, with bleed (350) Automatic air valve, $1^{\prime\prime}$ NPT, with bleed (650, 1050) | 518052 518062 |
| 5 | Air pressure gauge, 0-160 psi, 1/4" NPT | 550242 |
| 6 | Regulator, relieving, 11/4" NPT, high flow | 517295 |
| 7 | ADS-2 Automatic air filter, 11/4" NPT | 504632 |
| 8 | Manual air valve (brass), ¼" NPT, locking | 518941 |
| 9 | Safety interlock solenoid valve, 120 VAC Replacement coil, 120 VAC | 519042 517086 |
| 9A | Filter, 1/4" manual | 504552 |
| 10 | Petcock, ¼" NPT | 520642 |
| 11 | Manual air valve, 1" NPT (350) Manual air valve, 1¼" NPT (650, 1050) | 518492 518502 |
| 12 | Control hose, ¼" ID w/fittings, 23" L (350, 650) Control hose, ¼" ID w/fittings, 40" L (1050) | 290371 290376 |
| 13 | Automatic air valve, 1" NPT, no bleed (350) Automatic air valve, 1¼" NPT, no bleed (650, 1050) | 517042 517052 |
| 14 | Automatic Sure-Flo® valve assembly (See Section F for details.) | 290215 |

| Ite | əm | Description | PART# |
|-----|----|--|--------------------------------------|
| | 15 | Flexible hose w/fittings for 350 Flexible hose w/fittings for 650 (After 5/1/84) Flexible hose w/fittings for 1050 (After 5/1/84) | 290318 290319 520982 |
| | 16 | Adapter, 1¼" NPT x 1", ball (350) Adapter, 1¼" NPT x 1¼", ball (650,1050) | 522112 520262 |
| | 17 | Tee, 2" x 1¼" x 1¼" NPT | 545752 |
| | 18 | Close nipple, 11/4" NPT, extra heavy duty | 546292 |
| | 19 | Safety pin | 510511 |
| - 2 | 20 | Aluminum tank coupling, 11/4" NPT with washer | 753262 |
| : | 21 | Control hose, ¼" ID w/fittings, 23" L (350) Control hose, ¼" ID w/fittings, 27" L (650) Control hose, ¼" ID w/fittings, 36" L (1050) | 290371 290373 521902 |
| 1 | 22 | Nozzle (not included) (See Section G for details.) | - |
| 1 | 23 | Nozzle washer (not included) (See Section G.) | - |
| - 2 | 24 | Nozzle coupling (not included) (See Section G.) | - |
| 1 | 25 | Saf-Stop II [™] pneumatic remote control handle Sure Stop remote control handle (optional) (See Section F for details.) | 290164 290166 |
| 1 | 26 | Blast hose (not included) (See Section G.) | - |
| 2 | 27 | Dual-line hose hose w/fittings (30') Dual-line hose hose w/fittings (55') | 521962 521892 |
| 2 | 28 | Inspection door, 6" x 8" Nut, inspection door Gasket, inspection door Bolt, inspection door | 506152 552302 524152 506153 |
| 2 | 29 | Sight glass, 2" NPT | 545493 |
| ; | 30 | Aluminum tank coupling, 11/4" NPT with washer | 753262 |
| ; | 31 | Control hose, ¼" ID w/fittings, 14" L (350, 650) Control hose, ¼" ID w/fittings, 16" L (1050) | 290372 290374 |
| ; | 32 | MG-78 exhaust valve with boron restrictor (See Section F for details.) | 290582 |



- WARNING
 1. Inspect couplings and blast hose daily for splits, bubbles, soft spots, wear, etc. Make sure nozzle washers are in good condition and screw heads are snug against coupling's surface. The safety pin must be in place to prevent quick coupling disconnection.
 2. When assembling couplings to blast hose only use #8 x 5/8" large self-tapping sheet metal screw (P/N 554232) for cast brass and aluminum couplings and #8 x 3/8" large self-tapping sheet metal screw (P/N 554242) for all steel couplings.
 3. Use of other types of screws may create a safety hazard. Empire will not warrant equipment or assume responsibility for damage or injury resulting from neglect or use of improper parts.

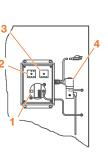
Parts & Options: PRS

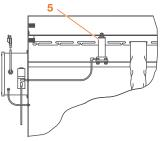
Options for DCM-200hv (Part # 113200)

Bag Shaker, automatic electric, cleans bags thoroughly every time the system is turned off.

Bag Shaker, Automatic Electric Components

| Item | Description | PART # |
|------|--|--------|
| 1 | Pressure switch, differential | 550311 |
| 2 | Timer | 531081 |
| 3 | Flasher | 535313 |
| 4 | Solenoid valve, 120 VAC | 517311 |
| 5 | Cylinder (not included; standard with collector) | 515981 |
| | | |



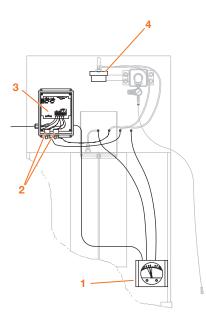


Photohelic Cartridge Cleaning improves system performance, saves operator time.

140900

Photohelic Cleaning Components

| Item | Description | PART # |
|------|---|--------|
| 1 | Photohelic gauge | 550074 |
| 2 | Solenoid valve | 516335 |
| 3 | Timer board | 585090 |
| 4 | Diaphragm valve (2 required) (Not included; standard on collector) | 516350 |

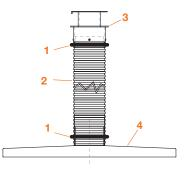


140900

Lid Assembly for Leg Extension for 55 Gallon Waste Drum

For DCM Baghouse Collector use Part# 140255 Also available for Cartridge Collector For CDC Cartridge Collector use Part# 140155

| Item | Description | PART # |
|------|---------------------------------|--------|
| 1 | Hose clamp, 4" | 520531 |
| 2 | Dust hose, light-duty, 4" x 2' | 522923 |
| 3 | Adapter | 760412 |
| 4 | Lid, 55 gallon drum with gasket | 140141 |

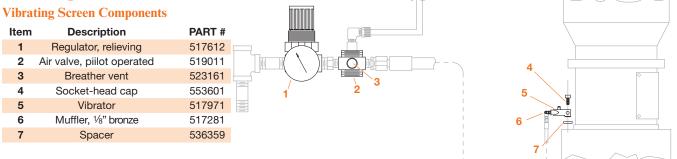


Never use silica sand in any Empire equipment.

PART NUMBERS

Parts & Options: PRS

Vibrating Reclaimer Screen (Part Number 290447)

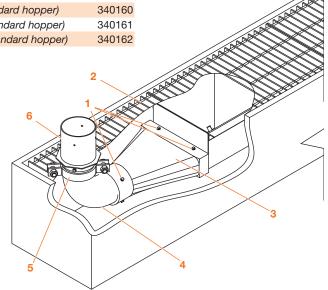


Sweep-in Recovery Troughs

| Sweep-in recovery troughs expedite reclamation of blast media. | |
|---|---|
| Sweep-in trough, 8' long, "W" module (Includes deduction of standard hopper) | 3 |
| Sweep-in trough, 10' long, "W" module (Includes deduction of standard hopper) | 3 |
| Sweep-in trough, 12' long, "W" module (Includes deduction of standard hopper) | 3 |

Recovery Trough Components

| Item | Description | Part # |
|------|--|--------|
| 1 | Screws, ¼" x 1", self drilling (10) | 551560 |
| 2 | Grating, 1" thick, 2315/6" x 131/2" each | 760076 |
| 3 | Urethane transition with floor, 4" | 580245 |
| 4 | Urethane elbow, 90°, 4" diameter | 580213 |
| 5 | Pipe clamp, 4" pipe, two bolt | 522900 |
| 6 | Urethane duct work adapter, 4", to dust hose | 760064 |





Section C: Table of Contents

FaStrip® 200 Series Model Descriptions

| | I | |
|----------|----------|----|
| FS-203 | | C2 |
| FS-206 | | C2 |
| FS-210 | | C2 |
| FS-210-2 | | C2 |
| | | |

OptionsElectricalC3SystemC3Media RecoveryC3Dust CollectorC3

Parts

| System Assembly | C4 |
|-----------------------------------|----|
| Plan View | C5 |
| Reclaimer | C6 |
| Vibrating Reclaimer Screen | C6 |
| Dust Collector | C7 |
| Pressure Vessel with 780 Controls | C8 |
| Control Panel | C8 |
| Pipe String | C8 |

Options Details

| D | Dust Collector | C9 |
|---|------------------|----|
| R | Recovery Troughs | C9 |



FaStrip® 200 Series Systems

| MODEL | SYSTEM DESCRIPTION | PART NUMBER | SHIPPING WEIGHT |
|--|--|----------------|--------------------|
| FS-203 Portable, One Operator | 3½ Cubic-Foot Pressure System includes: 3½ cubic-foot pressure vessel with 780 controls 3½ cubic-foot media storage hopper 900 CFM tunable reclaimer with magnetic separator Vibrating screen assembly Media recovery hopper, 30" width x 30" depth x 12" height 25' long, heavy-duty, media conveying hose 1¼" pipe string with liquid filled gauges Pneumatic control panel DCM-200hv media filtration system 10 hp blower assembly with fused disconnect Blower exhaust damper and fan sound attenuator 460 volt/60 hertz/3 phase electricals Chassis weldment with rolling casters 1¼" blast hose assembly x 50' long SCV-8 nozzle, ½" diameter silicon carbide | 248003 | 2000 lb |
| FS-206 Portable, One Operator | Same as Part #248003 except with $6\frac{1}{2}$ cubic-foot pressure system and $6\frac{1}{2}$ cubic-foot media storage hopper | 248006 | 2250 lb |
| FS-210 Portable, One OperatorSame as Part #248003 except with 10½ cubic-foot pressure system and 10½ cubic-foot media storage hopper | | 248010 | 2500 lb |
| FS-210-2 Portable, Two Operators | Same as Part #248003 except with 10½ cubic-foot pressure system for two operators, 10½ cubic-foot media storage hopper and 2" NPT pipe string | 249010 | 2550 lb |



FACTORY CUSTOMER INSTALLED INSTALLED **Electrical Options** 208 Volt, 60 Hertz, 3 Phase 290457 230 Volt, 60 Hertz, 3 Phase 290445 _ 460 Volt, 60 Hertz, 3 Phase Standard 575 Volt, 60 Hertz, 3 Phase 290473 _ 380 Volt, 50 Hertz, 3 Phase 290547 **System Options** Grit cut-off switch assembly for blow-off with 780 remote Refer to Section F Lockable air-inlet valve, 11/4" (requires PN 546332 nipple) 518941 518941 Lockable air-inlet valve, 2" for FS-210-2 (requires PN 546452 nipple) 518961 518961 549994 Sound attenuator, 85 dBA upgrade 549994 Media Recovery Options Reclaimer wear plate 514491 514521 Sweep-in trough, 8' long, "W" module (includes deduction of standard hopper) 340160 _ _ Sweep-in trough, 10' long, "W" module (includes deduction of standard hopper) 340161 Sweep-in trough, 12' long, "W" module (includes deduction of standard hopper) 340162 Sweep-in recovery hopper (includes deduction of standard hopper) 768215 768215 Sweep-up recovery hopper (includes deduction of standard hopper) 768214 768214 (Sweep-in receptacles must be recessed. Consult factory for pit requirements or optional designs.)

FaStrip® Options

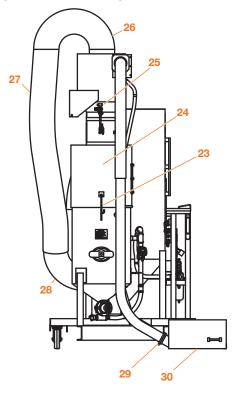
Dust Collector Options for DCM-200hv

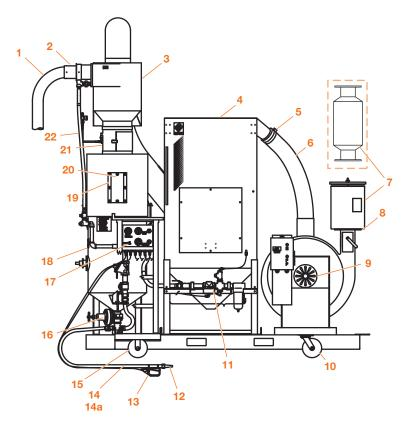
| Bag shaker, automatic electric, 115 volts | 140340 | 140390 |
|--|---------|---------|
| Bag shaker, automatic pneumatic | 140683 | 140684 |
| HEPA filter | Consult | factory |
| HEPA filter, pressure differential gauge assembly | Consult | factory |
| Leg extension kit (includes stand & lid assembly) | Consult | factory |
| SuperSmooth dust bags (30 required with customer installation) | 140682 | 516181 |



FaStrip® Parts

System Assembly





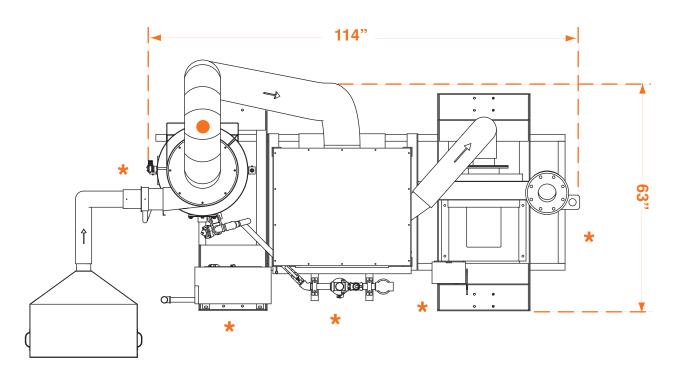
Guide to Part Numbers

| MODEL | | FS-203 | FS-206 | FS-210 | FS-210-2 |
|-------|---|--------|--------|---------|----------|
| Item | Description | | PART | NUMBERS | |
| 1 | Hose, heavy duty, 4" diameter (25' standard; lengths to 50') | 515911 | 515911 | 515911 | 515911 |
| 2 | Adapter, 4" x 6", reclaimer inlet | 764032 | 764032 | 764032 | 764032 |
| 3 | Reclaimer assembly, 6" inlet (does not include PN 764032) (See page C6 for details.) | 140441 | 140441 | 140441 | 140441 |
| 4 | Dust collector, DCM-200hv FS (See page C7 for details.) | 113200 | 113200 | 113200 | 113200 |
| 5 | Clamp, 6" | 520551 | 520551 | 520551 | 520551 |
| 6 | Hose, 6" dia. x 8' | 515641 | 515641 | 515641 | 515641 |
| 7 | Fan sound attenuator (90 dBA) | 140537 | 140537 | 140537 | 140537 |
| ' | Fan sound attenuator (85 dBA) (Optional. Shown in box.) | 549994 | 549994 | 549994 | 549994 |
| 8 | Gasket | 526212 | 526212 | 526212 | 526212 |
| | Blower assembly, 208V, 60 Hz, 3 phase | 549932 | 549932 | 549932 | 549932 |
| | Blower assembly, 460V, 60 Hz, 3 phase | 549942 | 549942 | 549942 | 549942 |
| 9 | Blower assembly, 575V, 60 Hz, 3 phase | 549952 | 549952 | 549952 | 549952 |
| | Blower motor only, 10 hp, 460V, 60 Hz, 3 phase | 549972 | 549972 | 549972 | 549972 |
| | Blower wheel kit (includes wheel and bushing for fan before 2003) | 549943 | 549943 | 549943 | 549943 |
| 10 | Caster, swivel with lock | 511511 | 511511 | 511511 | 511511 |
| 11 | Pipe string assembly (See page C8 for details.) | 290438 | 290438 | 290438 | 290439 |
| 12 | Nozzle, SCV-8 (1/2" silicon carbide) | 502762 | 502762 | 502762 | 502762 |
| 13 | Pneumatic Saf-Stop II remote control handle (See Section F for details.) | 290164 | 290164 | 290164 | 290164 |
| 14 | Dual-line hose (55') with fittings | 521892 | 521892 | 521892 | 521892 |
| 14A | Blast hose assembly, 11/4" x 50', with quick connect & nozzle couplings | 521842 | 521842 | 521842 | 521842 |
| 15 | Caster | 511521 | 511521 | 511521 | 511521 |

Parts: FaStrip[®] System Assembly

| MODEL | | FS-203 | FS-206 | FS-210 | FS-210-2 |
|-------|--|--------|--------|---------|----------|
| Item | Description | | PART I | NUMBERS | |
| 16 | Automatic Sure-Flo® grit valve (See Section F for details.) | 290215 | 290215 | 290215 | 290215 |
| 17 | Control panel (See page C8 for details.) | 290444 | 290444 | 290444 | 290444 |
| 18 | Pressure vessel assembly (See page C8 for details.) | 290434 | 290435 | 290436 | 290437 |
| 19 | Hold down, window | 768262 | 768262 | 768262 | 768262 |
| 20 | Window | 526231 | 526231 | 526231 | 526231 |
| 21 | Magnetic separator assembly | 511572 | 511572 | 511572 | 511572 |
| 22 | 1" exhaust hose assembly | 140691 | 140691 | 140691 | 140691 |
| 23 | J-bolt, %" - 16 x 8" | 764484 | 764484 | 764484 | 764484 |
| | Storage hopper assembly | 290475 | 290476 | 290477 | 290477 |
| 24 | Gasket, 1" x 11/2" x 5' for FS-203; 1" x 11/2" x 7' for FS-206 | 523641 | 523641 | _ | - |
| | Gasket, 1" x 2" x 8' for FS-210 | _ | _ | 524443 | 524443 |
| 25 | Vibrating reclaimer screen assembly (See page C6 for details.) | 290447 | 290447 | 290447 | 290447 |
| 26 | Elbow, 10", 180° at top of reclaimer | 548010 | 548010 | 548010 | 548010 |
| 27 | Dust hose, 10" x 10' | 516887 | 516887 | 516887 | 516887 |
| 28 | Elbow, 10", 90° at dust collector inlet | 790228 | 790228 | 790228 | 790228 |
| 29 | Clamp, 4", heavy duty | 522953 | 522953 | 522953 | 522953 |
| 30 | Media recovery hopper, 30" x 30" x 12" | 768211 | 768211 | 768211 | 768211 |

Parts: FaStrip[®] Plan View

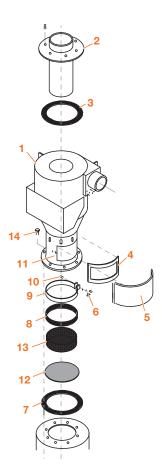


★ Indicates access point. 🛛 🔴 Indicates highest point on FaStrip systems. FS-203 = 138" • FS-206 = 140" • FS-210 = 142"

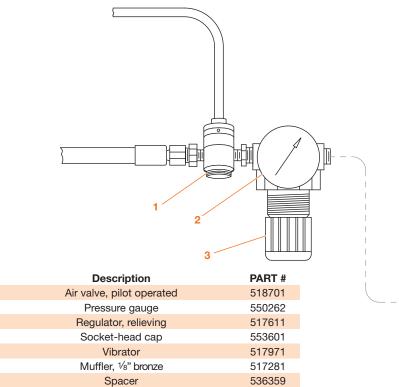
Parts: FaStrip[®] Reclaimer

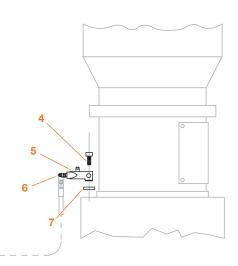
Reclaimer (900 CFM) (Part # 140441)

| Item | Description | PART NUMBER |
|------|---|-------------|
| 1 | Reclaimer body assembly, unlined (includes items 1 through 11) | 140441 |
| 2 | Removable top | 766751 |
| 3 | Gasket, reclaimer to storage hopper | 524371 |
| 4 | Gasket, reclaimer door | 524331 |
| 5 | Door, reclaimer | 760721 |
| 6 | Wing nut, ¼" - 20 | 552392 |
| 7 | Gasket, reclaimer to storage hopper | 524371 |
| 8 | Gasket, tuning band, solid | 524342 |
| 0 | Gasket, tuning band, with slots | 524341 |
| 9 | Tuning band (steel part only), solid | 767581 |
| J | Tuning band (steel part only), with slots | 760701 |
| 10 | Bolt, ¼" - 20 x 2" | 551782 |
| 11 | Latch and keeper (requires welding) | 509581 |
| 12 | Screen, flat, 5/16", 13" OD | 760711 |
| 13 | Screen, fine 111/2" OD, 8 mesh | 739041 |
| 15 | Screen, 111/2" OD, 4 mesh (use with plastic media) | 739051 |
| 14 | Bolt, 3⁄3" - 16 x 1" (8 required) | 551852 |



Vibrating Reclaimer Screen (Part # 290447)





Item

1

2

3

4

5

6 7

Parts: FaStrip[®] Dust Collector

DCM-200hv Dust Collector (Part # 113200)

| em | Description | PART# | |
|----|---|--------|-------------|
| 1 | Bolt, levelling, 3/8" - 16 x 2" (4 required) | 553892 | 12 |
| 2 | Latch and keeper (requires welding) | 509581 | \sim |
| 3 | Hose with fittings, ¼" x 16', dust collector | 523161 | |
| 4 | Adapter, ¼" tube x ¼" MPT (inside) | 521081 | 11 — |
| 4 | Connector, brass, 1/4" MPT x 1/4" BALL (outside) | 520222 | |
| 5 | Bolt, 3/8" - 16 x 11/4" (6 required) | 551852 | Г |
| 6 | Knob, 3/8" - 16 (6 required) | 510461 | 10 |
| 7 | Access door, dust collector | 768342 | |
| 8 | Gasket, access door, 5/8" x 5/8", 103" section | 525711 | |
| 0 | Gasket, 5%" x 5%" (specify length) | 525061 | 9 |
| | Valve, push-button, 1/8" NPT & #10 - 32, "3P" | 517221 | t t |
| 9 | Barbed fitting, ¼" tube x #10 - 32, 2 per assembly | 521101 | |
| | Adapter, ¼" tube x 1/8" MPT, 90° (for air cylinder) | 520432 | 8 6 |
| 10 | Tubing, ¼" OD (8' required) | 510541 | |
| 11 | Air cylinder, standard collector and auto shaker | 515981 | |
| | Air cylinder, auto-pneumatic bag shaker only | 515771 | 7 |
| 12 | Gasket, top plate, 1/8" x 1/4" x 12' | 523551 | |
| 13 | Top plate | 768332 | |
| 14 | Bag-rack weldment | 760921 | 6 - (‡) 📗 📟 |
| 15 | Rubber bumper (8 required) | 523541 | 🕴 🗗 📕 |
| 16 | Dust bag, cotton sateen (30 required) | 515521 | |
| 17 | Decal, Instruction/Warning | 567405 | |
| 18 | Gasket, clean-out door, dust collector | 524351 | 5 |
| | Decal, Empire logo | 564305 | 4 // |
| | Decal, orange dot strip | 564301 | |
| | Paint, 6 oz. aerosol, beige | 564476 | |
| | | | - |
| | | | 3 |
| | | | |
| | | | |
| | | | 2 |
| | | | ~ |

| Dust Collector Options | | | SEE PAGE |
|---|------------------|------------------|-------------|
| Automatic bag shaker cleans bags thoroughly every time the system is turned off. Electric shaker Pneumatic shaker | 140340 140683 | 140390 140684 | C9 Call |
| HEPA filter captures very fine particles. | Consul | t Factory | - |
| HEPA filter, pressure differential gauge assembly informs operator regarding filter cleanliness. | Consul | t Factory | - |
| Leg extension kit (includes stand and lid assembly) raises collector so larger collection drum can be placed underneath. | Consult | Factory | _ |
| SuperSmooth dust bags (30 required with customer installation) handle severe dust loading. | 140682 | 516181 | — |

Never use silica sand in any Empire equipment.

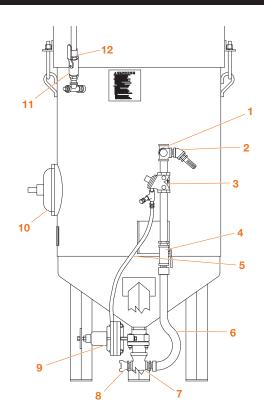
Ŧ

P

Parts: FaStrip®

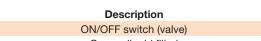
Pressure Vessels with 780 Control System

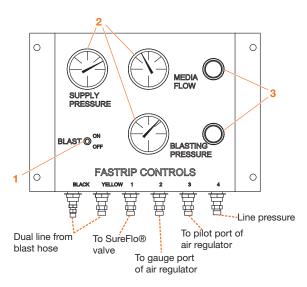
| Item | Description | PART# |
|------|---|--------|
| 1 | Tee, 1" NPT | 545542 |
| 2 | Elbow, 1" NPT | 543552 |
| 3 | Automatic air valve, 1" NPT w/bleed (FS-203) | 518052 |
| Ŭ | Automatic air valve, 11/4" NPT w/bleed (FS-206 & 210) | 518062 |
| 4 | Manual air valve, 1" NPT (FS-203) | 518492 |
| - | Manual air valve, 1¼" NPT (FS-206 & 210) | 518502 |
| | Control hose, ¼" ID w/fittings, 23" L (FS-203) | 290371 |
| 5 | Control hose, ¼" ID w/fittings, 27" L (FS-206) | 290373 |
| | Control hose, ¼" ID w/fittings, 36" L (FS-210) | 521902 |
| | Flexible hose w/fittings for FS-203 | 290318 |
| 6 | Flexible hose w/fittings for FS-206 | 290319 |
| _ | Flexible hose w/fittings for FS-210 | 520982 |
| 7 | Tee, 2" x 1 ¼" x 1¼" NPT | 545752 |
| 8 | Aluminum tank coupling | 753262 |
| 9 | Automatic Sure-Flo® valve assembly | 290215 |
| | (See Section F for details.) | |
| | Inspection door, 6" x 8" | 506152 |
| 10 | Nut, inspection door | 552302 |
| | Gasket, inspection door | 524152 |
| | Bolt, inspection door | 506153 |
| 11 | Manual air valve, 1" NPT | 518492 |
| 12 | Hose barb, 1" NPT x 1" ID | 520181 |



Control Panel (Part # 290444)

| Item | Description | PART# |
|------|-----------------------|--------|
| 1 | ON/OFF switch (valve) | 518031 |
| 2 | Gauge, liquid filled | 550391 |
| 3 | Regulator, 1/4" NPT | 517613 |





16-AIR FLOW 3 Ð 4

Pipe String Assembly (Part # 290438)

| Item | Description | PART# |
|------|-----------------------|--------|
| | Air filter, automatic | 504632 |
| 1 | Element, air filter | 508002 |
| | O-ring and gasket kit | 505161 |
| 2 | Regulator, piloted | 518691 |
| 3 | Ball valve | 518502 |
| | | |

Options Details: FaStrip[®]

Dust Collector Options

| Bag shaker, automatic electric, cleans bags thoroughly every time the system is turned off. 140340 140390 Bag Shaker, Automatic Electric Components 1 Pressure switch, differential 550311 2 Timer 531081 5 5 3 Flasher 535313 6 50enoid valve, 120 VAC 517311 5 Cylinder (not included; standard with collector) 515981 Image: Collectric Component collector) Image: Collectric Component collector) | Dust | Collector Options | | | PART NU FACTORY INSTALLED | MBERS CUSTOMER INSTALLED |
|--|---|--|--------|-----------------------------|---------------------------------|--------------------------------|
| ItemDescriptionPART #1Pressure switch, differential5503112Timer5310813Flasher5353134Solenoid valve, 120 VAC517311 | Bag shaker, automatic electric, cleans bags thoroughly every time the system is turned off. | | | e the system is turned off. | 140340 | 140390 |
| ItemDescriptionPART#1Pressure switch, differential5503112Timer5310813Flasher5353134Solenoid valve, 120 VAC517311 | Bag S | haker, Automatic Electric Components | | | | |
| 2 Timer 531081 3 Flasher 535313 4 Solenoid valve, 120 VAC 517311 | Item | Description | PART # | | 5 | |
| 3 Flasher 535313 4 Solenoid valve, 120 VAC 517311 | 1 | Pressure switch, differential | 550311 | 3 | - | |
| 3 Flasher 535313 4 Solenoid valve, 120 VAC 517311 | 2 | Timer | 531081 | | | |
| 4 Solenoid valve, 120 VAC 517311 | 3 | Flasher | 535313 | 2 | | |
| | 4 | Solenoid valve, 120 VAC | 517311 | | | |
| | 5 | Cylinder (not included; standard with collector) | 515981 | | | |

| wee | Sweep-in Recovery Troughs | | PART NU | MBERS | |
|----------------|--|-----------------------------------|-----------------|----------------------------|--------------------------|
| | | | | FACTORY INSTALLED | CUSTOMER INSTALLED |
| Sw Sw Sw | ep-in recovery troughs expedite reclamation of b veep-in trough, 8' long, "W" module (Includes d veep-in trough, 10' long, "W" module (Includes d veep-in trough, 12' long, "W" module (Includes d reception trough Components Description Screws, ¼" x 1", self drilling (10) | eduction of sta deduction of s | tandard hopper) | 340160 340161 340162 | INSTALLED - - - |
| 3 | Grating, 1" thick, 23 ¹ %" x 13 ¹ / ₂ " each Urethane transition with floor, 4" | 580245 | | | |
| 4 | Urethane elbow, 90°, 4" diameter | 580243 | | | |
| 5 | Pipe clamp, 4" pipe, two bolt | 522900 | | | XXXXXX |
| 6 | Urethane duct work adapter, 4", to dust hose | 760064 | | | 3 |



Section D: Table of Contents

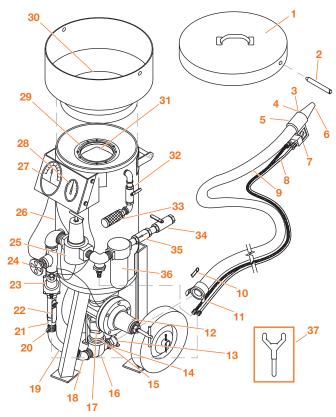
| SafeStrip TM Models and Descriptions | |
|---|----|
| SB-100 Portable System | D1 |
| SB-150 Portable System | D1 |
| | |
| Pressure Vessel Parts for SB-100 and SB-150 Models | |
| Pressure Vessel Parts for SB-100 and SB-150 Models SafeStrip™ System | D2 |

| SafeStrip'" Systems | | | | | | |
|---------------------|--|----------------|--------------------|--|--|--|
| MODEL | SYSTEM DESCRIPTION | PART NUMBER | SHIPPING WEIGHT | | | |
| SB-100 | Portable 1 cubic-foot blaster for use with fine, light media includes: 60° cone bottom tank 1" pneumatic pipe string Pressure regulator with gauge General purpose moisture separator Pressure differential media flow control Three (3) media flow control orifices Automatic Sure-Flo® media regulator 780 Saf-Stop II[™] pneumatic remote control 25' of PBH, ¾" blast hose with couplings Ceramic blast nozzle, CN3-3, ¾16" | 260000 | 250 lb | | | |
| SB-150 | Portable 1.5 cubic-foot blaster for use with fine, light media includes: 60° cone bottom tank 1" pneumatic pipe string Pressure regulator with gauge General purpose moisture separator Pressure differential media flow control Three (3) media flow control orifices Automatic Sure-Flo® media regulator 780 Saf-Stop II[™] pneumatic remote control 25' of PBH, ¾" blast hose with couplings Ceramic blast nozzle, CN3-3, ¾16" | 260100 | 275 lb | | | |

SafeStrip™ Parts: System

SafeStripTM with 780 Saf-Stop IITM Remote Control

| Item | Description | PART# |
|------|--|--------|
| 1 | Hopper cover | 504326 |
| 2 | Pin, self locking (2 required per assembly) | 510506 |
| 3 | Nozzle adapter, NA-3 | 504942 |
| 4 | Nozzle washer, NW-5 (package of 10) | 524041 |
| | (For ceramic nozzles only) | |
| 5 | Nozzle coupling, ¾" aluminum | 753212 |
| | (See Section G for details.) | |
| 6 | Nozzle, CN3-3, ceramic | 520362 |
| | (See Section G for details.) | |
| 7 | Saf-Stop II [™] remote control handle | 290164 |
| | (See Section F for details.) | |
| 8 | Dual line hose with fittings, 30' | 521962 |
| | (See Section G for details.) | |
| 9 | Blast hose, 25', with QC/NC | 521742 |
| | (See Section G for details.) | |
| 10 | Safety pin | 510511 |
| 11 | Quick coupling, 34" aluminum | 751062 |
| 12 | Automatic Sure-Flo® valve assembly | 290215 |
| | (See Section F for details.) | |



| Item | Description | PART# |
|------|---|------------------|
| | Tank coupling, 1¼" NPT, aluminum (standard) | 753262 |
| 13 | Tank coupling, 11/4" NPT, brass (optional) | 753272 |
| | Coupling washer, TC and QC (package of 10) | 524032 |
| 14 | Nipple, heavy duty, 11/4" x close | 546292 |
| 15 | Nipple, 2" x close | 546452 |
| 16 | Tee, 1¼" x 2" | 545752 |
| | Regulator, 2" fixed orifice | 340038 |
| 17 | 2" metering disc, 1/8" orifice (factory installed) | 754633 |
| | 2" metering disc, 5/32" orifice (shipped loose w/system) | 754643 |
| | 2" metering disc, ³ / ₁₆ " orifice (shipped loose w/system) | 754653 |
| 18 | Reducing bushing, 11/4" x 1" | 544512 |
| 19 | Air hose, 1" (3' required) | 520912 |
| 20 | Hose clamp, 1" (2 required per assembly) | 520581 |
| 21 | Hose barb, 1" steel (2 per assembly) | 520181 |
| 22 | Handle for for air valve | 504352 |
| | Valve, automatic, 1" bleed | 518052 |
| 23 | Diaphragm/seal kit | 517582 |
| | Internal parts kit, bleed | 518352 |
| 24 | Gate valve, 1" bronze, non-rising stem | 515430 |
| 25 | Regulator, 1", non-relieving | 517251 |
| | Inspection door, 6" x 8" | 506152 |
| 26 | Nut, inspection door | 552303 |
| | Gasket, inspection door | 524152 |
| | Bolt, inspection door | 506153 |
| 27 | Differential pressure gauge | 571185 |
| 28 | Blast pressure gauge, liquid filled | 550391 |
| 29 | O-ring, 6" rubber | 523872 |
| 30 | Hopper with screen | 504325 |
| 31 | Sealing plunger, 6", PVC coated | 525072 |
| 32 | Manual air valve, ½" NPT | 518472 |
| 33 | Muffler, ½" | 506445 |
| 34 | Manual air valve, 1" NPT | 518492 |
| 35 | Check valve, 1" NPT 1" filter, general purpose | 517503 |
| 36 | Filter element | 517271 508002 |
| 37 | Wrench assembly (used with SB-150 only) | 140807 |
| 31 | with 35-150 only) | 140007 |

Items Not Shown

| Control hose assembly, ¼" x 9' long | 520022-9IN |
|---|-------------|
| Control hose assembly, ¼" x 14' long | 520022-14IN |
| Control hose assembly, ¼" x 21' long | 140853 |
| Control hose assembly, ¼" x 24' long (SB-100) | 520022-24IN |
| • Control hose assembly, 1/4" x 31' long (SB-150) | 520022-31IN |

Inspect couplings and blast hose daily for splits, bubbles, soft spots, wear, etc. Make sure nozzle washers are in good condition and screw heads are snug against coupling's surface. The safety pin must be in place to prevent quick coupling disconnection. When assembling couplings to blast hose only use #8 x 5/8" large self-tapping sheet metal screw (P/N 554232) for cast brass and aluminum couplings and #8 x 3/8" large self-tapping sheet metal screw (P/N 554242) for all steel couplings. Use of other types of screws may create a safety hazard. Empire will not warrant equipment or assume responsibility for damage or injury resulting from neglect or use of improper parts.



Section E: Table of Contents

Econ-O-Blast[™] Models and Descriptions

| P-100 Systems | E2 |
|---------------|------|
| P-150 Systems | E2-3 |
| P-300 Systems | E4-5 |

Pressure Vessel Parts for 100, 150 and 300 Models

| Manual System | E6 |
|--|----|
| 680 Remote Control System (bleed down) | E7 |
| 780 Remote Control System (under pressure) | E8 |

Econ-O-Blast[™] Options and Upgrades

| Grit Cut-Off Switch – Pneumatic and Electric | Refer to Section F |
|--|--------------------|
| 680 Pneumatic Remote Control Conversion Kit | Refer to Section F |
| 780 Pneumatic Remote Control Conversion Kit | Refer to Section F |
| Moisture and Oil Separators | Refer to Section F |
| Pressure Regulators | Refer to Section F |
| Pressure Tester | Refer to Section F |
| Weather and Debris Lids | Refer to Section F |
| Wet Blast Head | Refer to Section F |
| | |

| | • | | | | | | | | | | | | | | | | | | | | | | |
|---|---|---|---|---|---|---|---|---|---|---|---|---|---|---|---|---|---|---|---|---|---|---|---|
| - | - | - | - | - | - | - | - | - | - | - | - | - | - | - | - | - | - | - | - | - | - | - | - |
| | | | | | | | | | | | | | | | | | | | | | | | |

Never use silica sand in any Empire equipment.

Econ-O-Blast™ 100 and 150 Systems

| MODEL | SYSTEM DESCRIPTION | PART NUMBER | SHIPPING WEIGHT |
|--|---|----------------|--------------------|
| P-100 Systems (1 P-100 Manual System | cubic foot capacity, ½" pipe string): Portable 100 Vessel includes: Air filter, ½" (504652) Manual ball-type grit valve, steel (518482) Air gauge (550242) Manual air and choke valves (518472) | 280101 | 85 lb |
| P-100 – SE Manual System | NON-OSHA Package with Portable 100 Vessel includes: Air filter, ½" (504652) Manual ball-type grit valve, steel (518482) Air gauge (550242) Manual air and choke valves (518472) ASTRO respirator (537862) Package of 50 helmet lenses (538222) Personal air filter (538142) 50' starter breathing hose (538012) 10' section PBH-½" blast hose with couplings (521672) (3), ¼" ceramic nozzles (502372) Nozzle adapter (504912) Note: Lack of a remote control system causes this system to be non-OSHA compliant. | 281101 | 125 lb |
| P-150 Systems (1 P-150 – 1/2 Manual System | 1¹/₂ cubic foot capacity, ¹/₂" pipe string): Portable 150 Vessel includes: Air filter, ¹/₂" (504652) Manual ball-type grit valve, steel ((518482)) Air gauge (550242) Manual air and choke valves (518472) CAUTION Excessive pressure drop will occur when using ¼ inch or larger nozzle with ½ inch piping. Limit use of ½ inch blast hose to nozzles under ¼ inch. Use ¾ inch blast hose with ¼ inch nozzles | 284101 | 125 lb |
| P-150 Systems (1 P-150 Manual System | 1¹/₂ cubic foot capacity, 1" pipe string): Portable 150 Vessel includes: Manual Sure-Flo® grit valve (290383) Air gauge (550242) Manual air and choke valves (518492) Note: Does not include remote control handle and dual-line hose. | 286101 | 135 lb |
| P-150 Manual System with Separator | Portable 150 Vessel with DF-2 Dry-Flo moisture and oil separator (290192) includes: Manual Sure-Flo® grit valve (290383) Air gauge (550242) Manual air and choke valves (518492) Note: Does not include remote control handle and dual-line hose. | 286102 | 150 lb |
| P-150 with 680 Remote Control System (Bleed Down) | Portable 150 Vessel includes: Pneumatic control system complete with manual Sure-Flo® grit valve (290383) Air valve (518052) Remote control handle (290164) 30' dual-line hose with fittings (521962) | 286103 | 190 lb |
| P-150 with 780 Remote Control System (Under Pressure) | Portable 150 Vessel includes: Pneumatic control system complete with automatic Sure-Flo® grit valve (290215) Air valves (518052) Remote control handle (290164) 30' dual-line hose with fittings (521962) | 286107 | 190 lb |
| NOTE | : These assemblies do not include blast nozzles or blast hose. For details many choices of Empire nozzles and hoses, please refer to Section G. | | |

| 🔶 Econ- | O-Blast™ 150 Systems | | |
|--|--|----------------|--------------------|
| MODEL | SYSTEM DESCRIPTION | PART NUMBER | SHIPPING WEIGHT |
| OSHA COMPLIA | NT PACKAGES | | |
| P-150 Systems (XL-150 with 680 Remote Control System (Bleed Down) | 1½ cubic foot capacity) used with compressed air OSHA Package includes: ASTRO respirator helmet (537862) Package of 50 helmet lenses (538222) Personal air filter (538142) 50' starter breathing hose (538012) 25' section PBH-¾" blast hose with couplings (521742) | 287111 | 230 lb |
| | DC3-3 Di-Carb nozzle (501392) Package of 10 coupling washers (524032) Package of 10 nozzle washers (524062) | | |
| XL-150 with 780 Remote Control System (Under Pressure) | OSHA Package includes: ASTRO respirator helmet (537862) Package of 50 helmet lenses (538222) Personal air filter (538142) 50' starter breathing hose (538012) 25' section PBH-¾" blast hose with couplings (521742) DC3-3 Di-Carb nozzle (501392) Package of 10 coupling washers (524032) Package of 10 nozzle washers (524062) | 287112 | 230 lb |
| N | OTE: To be fully OSHA compliant, a CO monitor is required when using compressor for operator breathing air supply. | an air | |
| P-150 Systems (XL-150 with 680 Remote Control System (Bleed Down) | 1½ cubic foot capacity) used with ambient air pump OSHA Package includes: ASTRO respirator helmet (537872) Ambient air pump (538192) 50' starter breathing hose (538022) (Helmet, pump and hose available as package, part# 537992) Package of 50 helmet lenses (538222) 25' section PBH-¾" blast hose with couplings (521742) DC3-3 Di-Carb nozzle (501392) Package of 10 coupling washers (524032) Package of 10 nozzle washers (524062) | 287113 | 250 lb |
| XL-150 with 780 Remote Control System (Under Pressure) | OSHA Package includes: ASTRO respirator helmet (537872) Ambient air pump (538192) 50' starter breathing hose (538022) (Helmet, pump and hose available as package, part# 537992) Package of 50 helmet lenses (538222) 25' section PBH-¾" blast hose with couplings (521742) DC3-3 Di-Carb nozzle (501392) Package of 10 coupling washers (524032) Package of 10 nozzle washers (524062) | 287114 | 250 lb |
| | NOTE: An "Air Conditioner" cannot be used with breathing air pumps | 6. | |

Econ-O-Blast™ 300 Systems MODEL PART SHIPPING SYSTEM DESCRIPTION WEIGHT NUMBER P-300 Systems (3 cubic foot capacity, 1/2" pipe string): Portable 300 Vessel includes: P-300 - 1/2 206101 135 lb Manual System • Air filter, 1/2" (504652) Manual ball-type grit valve, steel (518482) • Air gauge (550242) Manual air and choke valves (518472) CAUTION Excessive pressure drop will occur when using 1/4 inch or larger nozzle with 1/2 inch piping. Limit use of 1/2 inch blast hose to nozzles under 1/4 inch. Use 3/4 inch blast hose with 1/4 inch nozzles. P-300 Systems (3 cubic foot capacity, 1" pipe string): Portable 300 Vessel includes: P-300 208101 165 lb **Manual System** Manual Sure-Flo[®] grit valve (290383) • Air gauge (550242) Manual air and choke valves (518492) Note: Does not include remote control handle and dual-line hose. P-300 Portable 300 Vessel with DF-2 Dry-Flo moisture and 206102 180 lb oil separator (290192) includes: Manual System • Manual Sure-Flo® grit valve (290383) with Separator Air gauge (550242) • Manual air and choke valves (518492) Note: Does not include remote control handle and dual-line hose. P-300 with Portable 300 Vessel includes: 220 lb 206103 680 Remote · Pneumatic control system complete with manual **Control System** Sure-Flo® grit valve (290383) (Bleed Down) • Air valve (518052) • Remote control handle (290164) 30' dual-line hose with fittings (521962) • P-300 with Portable 300 Vessel includes: 206107 220 lb Pneumatic control system complete with automatic 780 Remote **Control System** Sure-Flo® grit valve (290215) Air valves (518052) (Under Pressure) Remote control handle (290164)

NOTE: These assemblies do not include blast nozzles or blast hose. For details on your many choices of Empire nozzles and hoses, please refer to Section G.

30' dual-line hose with fittings (521962)

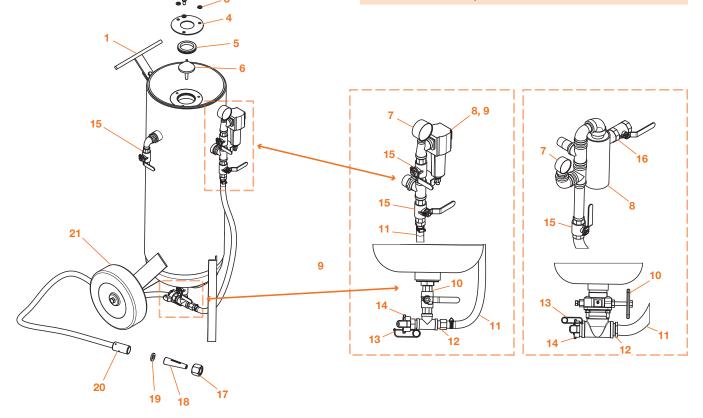
| 🔶 Econ | -O-Blast™ 300 Systems | | |
|--|---|--------------------|--------------------|
| MODEL | SYSTEM DESCRIPTION | PART NUMBER | SHIPPING WEIGHT |
| OSHA COMPL | IANT PACKAGES | | |
| P-300 Systems XL-300 with 680 Remote Control System (Bleed Down) | 6 (3 cubic foot capacity) used with compressed air OSHA Package includes: ASTRO respirator helmet (537862) Package of 50 helmet lenses (538222) Personal air filter (538142) 50' starter breathing hose (538012) 25' section PBH-34" blast hose with couplings (521742) DC3-3 Di-Carb nozzle (501392) Package of 10 coupling washers (524032) Package of 10 nozzle washers (524062) | 209100 | 325 lb |
| XL-300 with 780 Remote Control System (Under Pressure) | OSHA Package includes: ASTRO respirator helmet (537862) Package of 50 helmet lenses (538222) Personal air filter (538142) 50' starter breathing hose (538012) 25' section PBH-¾" blast hose with couplings (521742) DC3-3 Di-Carb nozzle (501392) Package of 10 coupling washers (524032) Package of 10 nozzle washers (524062) NOTE: To be fully OSHA compliant, a CO monitor is required when using compressor for operator breathing air supply. | 209101 g an air | 325 lb |
| P-300 Systems XL-300 with 680 Remote Control System (Bleed Down) | S (3 cubic foot capacity) used with ambient air pump OSHA Package includes: ASTRO respirator helmet (537872) Ambient air pump (538192) 50' starter breathing hose (538022) (Helmet, pump and hose available as package, part# 537992) Package of 50 helmet lenses (538222) 25' section PBH-¾" blast hose with couplings (521742) DC3-3 Di-Carb nozzle (501392) Package of 10 coupling washers (524032) Package of 10 nozzle washers (524062) | 209102 | 345 lb |
| XL-300 with 780 Remote Control System (Under Pressure) | OSHA Package includes: ASTRO respirator helmet (537872) Ambient air pump (538192) 50' starter breathing hose (538022) (Helmet, pump and hose available as package, part# 537992) Package of 50 helmet lenses (538222) 25' section PBH-¾" blast hose with couplings (521742) DC3-3 Di-Carb nozzle (501392) Package of 10 coupling washers (524032) Package of 10 nozzle washers (524062) | 209103 | 345 lb |
| | NOTE: An "Air Conditioner" cannot be used with breathing air pump | os. | |



Manual Control System (Non-OSHA) used on 100, 150 and 300 Pressure Vessels

| | • | |
|------|---|--------|
| Item | Description | PART# |
| 1 | Handle for P-100 & P-150 | 763402 |
| 2 | 3%"-16 x 34" hex bolt | 551832 |
| 3 | 3/8" lock washer | 552762 |
| 4 | Sealing ring, cap | 545142 |
| 5 | Sealing ring, grooved | 523942 |
| 6 | Sealing plunger | 751312 |
| 7 | Air-pressure gauge, 0-160 PSI | 550242 |
| 8 | Air filter, 1/2" NPT for 1/2" piping (P-100, 150 & 300) | 504652 |
| 0 | DF-2 manual drain filter for 1" piping (P-150 & 300) | 290192 |
| 9 | 1/2" air-filter repair kit for part# 504652 | 508112 |
| 10 | Manual air valve (steel), 1/2" NPT | 518482 |
| 10 | Sure-Flo® valve, manual for 1" piping | 290383 |
| | | |

| Item | Description | PART# |
|------|--|--------|
| | 1/2" air hose assembly for P-100 (21") | 522882 |
| 11 | 1/2" air hose assembly for P-150 (27") | 522872 |
| | 1/2" air hose assembly for P-300 (33") | 522892 |
| | 1" flex hose assembly for P-150 & 300 (19") | 520892 |
| 12 | 1/2" brass swivel adapter for 1/2" piping | 520201 |
| 12 | 1¼" x 1" hex bushing for 1" piping | 544512 |
| 13 | Safety pin | 510511 |
| 14 | 1/2" NPT tank coupling for 1/2" piping | 505212 |
| 14 | 1" NPT tank coupling for 1" piping | 753262 |
| 15 | Manual air valve (brass), 1/2" NPT for 1/2" piping | 518472 |
| 15 | Manual air valve (brass), 1" NPT for 1" piping | 518492 |
| 16 | Manual air valve (brass), 1¼" NPT | 518502 |
| 17 | Nozzle adapter (not included) (See Section G.) | - |
| 18 | Nozzle (not included) (See Section G.) | - |
| 19 | Nozzle washer (not included) (See Section G.) | - |
| 20 | Nozzle (not included) (See Section G.) | - |
| 21 | Wheel, 6" for P-100 | 505042 |
| 21 | Wheel, 10" for P-150 & P-300 | 505052 |



WARNING

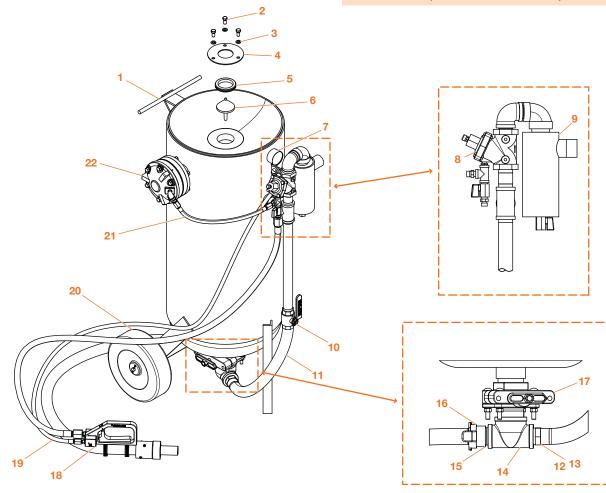
- Inspect couplings and blast hose daily for splits, bubbles, soft spots, wear, etc. Make sure nozzle washers are in good condition and screw heads are snug against coupling's surface. The safety pin must be in place to prevent quick coupling disconnection.
 When assembling couplings to blast hose only use #8 x 5/8" large self-tapping sheet metal screw (P/N 554232) for cast brass and aluminum couplings and #8 x 3/8" large self-tapping sheet metal screw (P/N 554242) for all steel couplings.
 Use of other types of screws may create a safety hazard. Empire will not warrant equipment or assume responsibility for damage or injury resulting from neglect or use of improper parts.

Econ-O-Blast[™] Control Systems: 680

680 Control System used on P-150 and P-300 Pressure Vessels

| Item | Description | PART# |
|------|--|--------|
| 1 | Handle for P-150 | 763402 |
| 2 | 3/8"-16 x 3/4" hex bolt | 551832 |
| 3 | 3/8" lock washer | 552762 |
| 4 | Sealing ring, cap | 545142 |
| 5 | Sealing ring, grooved | 523942 |
| 6 | Sealing plunger | 751312 |
| 7 | Air-pressure gauge, 0-160 PSI | 550242 |
| 8 | Automatic air valve, 1" NPT, with bleed | 518052 |
| | (See Section F for details.) | |
| 9 | DF-2 manual drain filter for 1" piping | 290192 |
| 10 | Manual air valve (brass), 1" NPT for 1" piping | 518492 |
| 11 | Flexible hose with fittings for P-150 & 300 | 520892 |

| Item | Description | PART# |
|------|--|----------|
| 12 | Adapter 11/4" NPT x 1" ball | 522112 |
| 13 | 11/4" x 1" hex bushing for 1" piping | 544512 |
| 14 | Tee, 2" x 1¼" x 1¼" NPT | 545752 |
| 15 | Close nipple, 11/4" NPT, extra heavy duty | 546292 |
| 16 | Aluminum tank coupling, 11/4" NPT with washer | 753262 |
| 17 | Manual Sure-Flo® valve assembly | 290383 |
| | (See Section F for details.) | |
| 18 | Saf-Stop II [™] pneumatic remote control handle | 290164 |
| 10 | Sure Stop pneumatic remote control handle (optional |) 290166 |
| | (See Section F for details.) | |
| 19 | Dual line hose with fitting (30') | 521962 |
| 20 | Wheel, 10" for P-150 & P-300 | 505052 |
| 21 | Control hose, 1/4" ID with fitting, 14" long (P-150) | 290372 |
| 21 | Control hose, 1/4" ID with fitting, 16" long (P-300) | 290374 |
| 22 | MG-72 exhaust valve | 290181 |
| | (See Section F for details.) | |



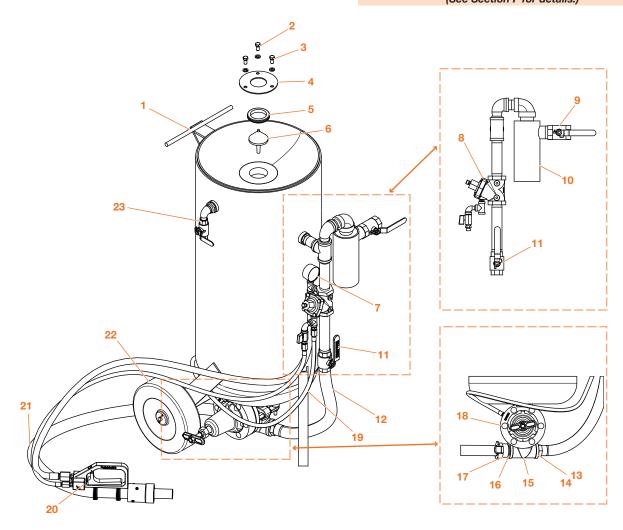
- WARNING
 1. Inspect couplings and blast hose daily for splits, bubbles, soft spots, wear, etc. Make sure nozzle washers are in good condition and screw heads are snug against coupling's surface. The safety pin must be in place to prevent quick coupling disconnection.
 2. When assembling couplings to blast hose only use #8 x 5/8" large self-tapping sheet metal screw (P/N 554232) for cast brass and aluminum couplings and #8 x 3/8" large self-tapping sheet metal screw (P/N 554242) for all steel couplings.
 3. Use of other types of screws may create a safety hazard. Empire will not warrant equipment or assume responsibility for damage or injury resulting from neglect or use of improper parts.

Econ-O-Blast[™] Control Systems: 780

780 Control System used on P-150 and P-300 Pressure Vessels

| Item | Description | PART# |
|------|--|--------|
| 1 | Handle for P-150 | 763402 |
| 2 | 3⁄8"-16 x 3⁄4" hex bolt | 551832 |
| 3 | 3/8" lock washer | 552762 |
| 4 | Sealing ring, cap | 545142 |
| 5 | Sealing ring, grooved | 523942 |
| 6 | Sealing plunger | 751312 |
| 7 | Air-pressure gauge, 0-160 PSI | 550242 |
| 8 | Automatic air valve, 1" NPT, with bleed | 518052 |
| | (See Section F for details.) | |
| 9 | Manual air valve, 11/4" NPT | 518502 |
| 10 | DF-2 manual drain filter for 1" piping | 290192 |
| 11 | Manual air valve (brass), 1" NPT for 1" piping | 518492 |
| 12 | Flexible hose with fittings for P-150 & 300 | 520892 |

| Item | Description | PART# |
|------|--|--------|
| 13 | Adapter 1¼" NPT x 1" ball | 522112 |
| 14 | 11/4" x 1" hex bushing for 1" piping | 544512 |
| 15 | Tee, 2" x 1¼" x 1¼" NPT | 545752 |
| 16 | Close nipple, 11/4" NPT, extra heavy duty | 546292 |
| 17 | Aluminum tank coupling, 11/4" NPT with washer | 753262 |
| 18 | Automatic Sure-Flo® valve assembly | 290215 |
| | (See Section F for details.) | |
| 19 | Control hose, 1/4" ID with fitting, 14" long (P-150) | 290372 |
| 15 | Control hose, 1/4" ID with fitting, 16" long (P-300) | 290374 |
| 20 | Saf-Stop II™ pneumatic remote control handle | 290164 |
| 20 | Sure Stop pneumatic remote control handle (optional) | 290166 |
| | (See Section F for details.) | |
| 21 | Dual line hose with fitting (30') | 521962 |
| 22 | Wheel, 10" for P-150 & P-300 | 505052 |
| 23 | Manual air exhaust valve, 1/2" NPT steel | 518472 |
| | (See Section F for details.) | |



- WARNING
 1. Inspect couplings and blast hose daily for splits, bubbles, soft spots, wear, etc. Make sure nozzle washers are in good condition and screw heads are snug against coupling's surface. The safety pin must be in place to prevent quick coupling disconnection.
 2. When assembling couplings to blast hose only use #8 x 5/8" large self-tapping sheet metal screw (P/N 554232) for cast brass and aluminum couplings and #8 x 3/8" large self-tapping sheet metal screw (P/N 554242) for all steel couplings.
 3. Use of other types of screws may create a safety hazard. Empire will not warrant equipment or assume responsibility for damage or injury resulting from neglect or use of improper parts.



Section F: Table of Contents

| SureFlo® Media Regulators | |
|--|----|
| Manual SureFlo® | F2 |
| SureFlo® Conversion Kits | F2 |
| Automatic SureFlo® | F3 |
| Automatic Air Valves | |
| Bleed Type | F4 |
| No-Bleed Type | F4 |
| Air Valve Tools | F4 |
| Automatic Exhaust Valves | |
| MG-72 | F5 |
| MG-78 | F5 |
| Operator Remote Control Packages | |
| 680 Pneumatic Remote Control Conversion Kit | F6 |
| 780 Pneumatic Remote Control Conversion Kit | F6 |
| 12 Volt DC Electric Remote Control Conversion Kit | F6 |
| 120 Volt AC Electric Remote Control Conversion Kit | F6 |
| Operator Remote Control Components | |
| Pneumatic: Saf-Stop II™ and Sure Stop | F7 |
| | |

| Pneumatic: Saf-Stop II™ and Sure Stop | F7 |
|--|----|
| Electric: Saf-Stop II™ and Sure Stop | F7 |
| Electric Remote Controls, 12 Volt DC and 120 Volt AC | F8 |
| Grit Cut-Off Switch, Pneumatic and Electric | F8 |

Accessories

| E-Z Fill™ Bag Breaker/Screener | F9 |
|--------------------------------|-----|
| Moisture and Oil Separators | F9 |
| Pressure Regulators | F9 |
| Pressure Tester | F10 |
| Media Loading Screens | F10 |
| Weather and Debris Lids | F10 |
| Wet Blast Head | F10 |

Never use silica sand in any Empire equipment.

Parts & Accessories

Media Regulators

| DESCRIPTION | PART # |
|--|--------|
| Manual Sure-Flo® media regulator (grit valve), normally open, 9" clearance required | 290383 |
| Automatic Sure-Flo® media regulator (grit valve), normally closed, 9" clearance required | 290215 |

Conversion Kits

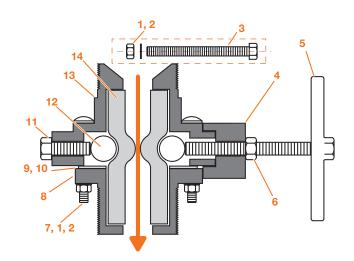
| DESCRIPTION | PART # |
|--|--------|
| Converts manual Sure-Flo® to automatic Sure-Flo® | 290188 |
| Converts old style manual 412 valve to manual Sure-Flo® valve | 290250 |
| Converts old style manual 411 valve to automatic Sure-Flo® valve | 290253 |

Parts: Manual Sure-Flo® Media Regulator

Manual Sure-Flo® Media Regulator (Part Number 290383)

| Item | Description | PART # |
|------|---|--------|
| 1 | Hex nut, ¾" – 16 (6 required) | 552542 |
| 2 | Lock washer, 3/8" ID (6 required) | 552762 |
| 3 | Hex bolt, 3/8" – 16 x 3" (2 required) | 551902 |
| 4 | Adapter, manual body, Sure-Flo | 753372 |
| 5 | Handle assembly, 1/2"- 13 x 4" | 290384 |
| 6 | Jam nut, ½" | 552672 |
| 7 | Carriage bolt, 3/8" - 16 x 21/2" (4 required) | 552052 |
| 8 | Flange, 2" MPT | 753292 |
| 9 | Roller stop, holder | 753092 |
| 10 | Screw, 8 – 32 x 1/2" (2 per assembly) | 551352 |
| 11 | Bolt, 7/16" – 14 x 11/4" | 552222 |
| 12 | Pinch roller (2 per assembly) | 753632 |
| 13 | Valve body, 2" MPT | 753692 |
| 14 | Metering tube, ¾" ID (See below.) | 523592 |

Note: These fasteners are used two places to mount manual body adapter to Sure-Flo® body.

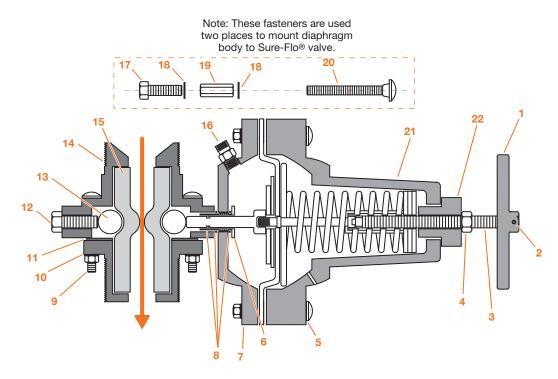


Sure-Flo[®] metering tubes are available in six sizes for work with differing media types and nozzle sizes.

| Metering Tube ID | Nozzle Size | Grit Range | Comments | PART NUMBER |
|------------------|--------------|---------------|---------------------------|-------------|
| 3/8" | Small | Fine | Back out roller bolt 1/2" | 525451 |
| 1/2" | Small-medium | Fine-medium | Back out roller bolt 1/2" | 525782 |
| 3⁄4" | Medium-large | Medium | Supplied as standard | 523592 |
| 3⁄4" | Medium | Medium | Use below 32° F. (red) | 523512 |
| 5/8" | Medium | Medium-coarse | | 525792 |
| 7/8" | Large | Coarse | For high-production | 525802 |

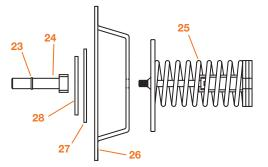
Parts: Automatic Sure-Flo® Media Regulator

Parts for Automatic Sure-Flo® Media Regulator (Part # 290215)



| Item | Description | PART # |
|------|---|--------|
| 1 | Handle assembly, 1/2" - 13, Sure-Flo (after 5/84) | 290217 |
| | Handle only, 1/2" - 13 | 753622 |
| 2 | Set screw, 1/4" - 20 x 3/8" | 551052 |
| 3 | Shaft handle | 505802 |
| 4 | Jam nut, ½" - 13 | 552672 |
| | Carriage bolt, 3/8" - 16 x 21/2" | 552052 |
| 5 | Lock washer, 3/8" ID | 552762 |
| | Hex nut, 3⁄8" - 16 | 552542 |
| 6 | Plunger guide | 753462 |
| 7 | Diaphragm cover | 753112 |
| 8 | O-ring kit (includes 2 for guide, 1 for plunger) | 561422 |
| | Carriage bolt, 3/8" - 16 x 21/2" | 552052 |
| 9 | Lock washer, 3/8" ID | 552762 |
| | Hex nut, ¾" - 16 | 552542 |
| 10 | Flange, 2" MPT | 753292 |
| 11 | Roller stop holder | 753092 |
| | Screw, 8 - 32 x 1/2" (2 per assembly) | 551352 |
| 12 | Bolt, 7⁄16" - 14 x 1¼" | 552222 |
| 13 | Pinch roller (2 per assembly) | 753632 |
| 14 | Valve body, 2" MPT | 753692 |
| 15 | Meter tube, ¾" (See page F2 for choices.) | 523592 |
| 16 | Adapter, ¼" NPT x ¼" tube | 521081 |
| 17 | Bolt, 3/8" - 16 x 11/4" (2, Auto Sure-Flo) | 551852 |
| 18 | Lock washer, 3/8" ID | 552762 |
| 19 | Nut extension, 3/8" - 16 (2, Auto Sure-Flo) | 552662 |
| 20 | Carriage bolt, 3⁄8" - 16 x 21⁄2" | 552052 |
| 21 | Spring enclosure | 753682 |
| 22 | Spring tensioner | 505822 |

Spring & Diaphragm Detail (Part # 290296) (Part # 290296 includes items 23 through 28.)



WARNING: Never attempt to disassemble the spring assembly in the automatic Sure-Flo. The spring is under tension and could cause injury to personnel.

| Item | Description | PART # |
|------|--|--------|
| 23 | O-ring kit (includes 2 for guide, 1 for plunger) | 561422 |
| 24 | Plunger with O-ring | 505872 |
| 25 | Spring assembly | 290296 |
| 26 | Diaphragm, raised (after 5/84) | 525012 |
| 20 | Diaphragm, flat (before 5/84) | 523662 |
| 27 | Diaphragm gasket | 525002 |
| 28 | Washer, ½" ID | 552842 |

Parts: Automatic Air Valves

1"Automatic Air Valve with Bleed, used on P-150, P-300 & P-350 (Part # 518052)

| DESCRIPTION | PART # |
|--|--------|
| Complete repair kit for 1" automatic air valve with bleed | 518352 |
| Diaphragm and seal kit for 1" automatic air valve with bleed | 517582 |
| Spring, 1/2" diameter x 17/8" high | 518432 |
| Lower seat | N/A |

1¹/₄"Automatic Air Valve with Bleed, used on S-650, S-1050 & Room Vessels (Part # 518062)


| DESCRIPTION | PART # |
|---|--------|
| Complete repair kit for 11/4" automatic air valve with bleed | 518362 |
| Diaphragm and seal kit for 11/4" automatic air valve with bleed | 517592 |
| Spring, 13/16" diameter x 17/8" high | 518082 |
| Lower seat | 519052 |

1¹/₄"Automatic Air Valve with NO Bleed, used on Blast Room Vessels (Part # 517052)

| DESCRIPTION | PART # |
|--|--------|
| Complete repair kit for 11/4" automatic air valve with NO bleed | 518921 |
| Diaphragm and seal kit for 11/4" automatic air valve with NO bleed | 517592 |
| Spring, 1 ³ /16" diameter x 1 ⁷ /8" high | 518082 |
| Lower seat | 519052 |

Air Valve Tools

| DESCRIPTION | PART # |
|---|--------|
| 1" wrench for 1" automatic air valves | 518512 |
| 1 ¹ / ₄ " wrench for 1 ¹ / ₄ " automatic air valves | 518522 |



CAUTION

All air valves **MUST** be installed with **ARROW** pointing in opposite direction of air flow.

Parts: Exhaust Valves

Automatic Exhaust Valves

DESCRIPTION

| DESCRIPTION | PART # |
|---|--------|
| MG-72 Automatic Exhaust Valve used with standard 680 remote control system | 290181 |
| MG-78 Automatic Exhaust Valve used with blast room pressure vessel system, employs ceramic restrictor | 290182 |
| (See below for information on boron restrictor upgrades.) | |

Parts for MG-72 Exhaust Valve (Part # 290181)

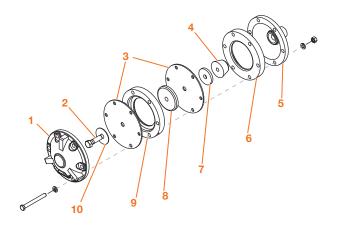
| Item | Description | PART# |
|------|--------------------------|--------|
| 1 | Valve cover | 753382 |
| 2 | Hex bolt, ½"-13 x 1¾" | 551962 |
| 3 | Rubber diaphragms (each) | 523672 |
| 4 | Valve ball | 525322 |
| 5 | Inlet cover | 753442 |
| 6 | Exhaust ring | 753722 |
| 7 | Spacer washer | 553412 |
| 8 | Inner spacer ring | 753392 |
| 9 | Outer spacer ring | 753402 |
| 10 | Washer | 552902 |

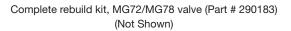
WARNING

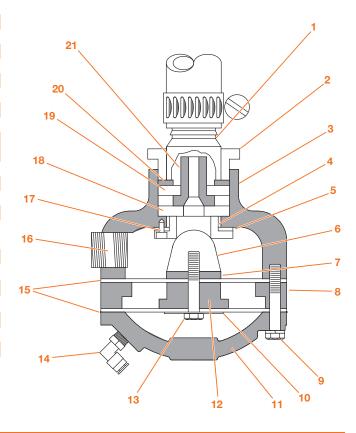
All personnel should stay clear of exhaust valve while system is operating. Exhausted particles can cause eye injury.

Parts for MG-78 Exhaust Valve (Part # 290182)

| Item | Description | PART # |
|------|--|--------|
| 1 | Hose barb, 1" | 520181 |
| 2 | Reducer bushing, 1¼" MPT x 1" FPT | 544512 |
| 3 | Valve body | 753332 |
| 4 | Seat, valve ball (steel) | 753412 |
| 5 | Gasket, seat | 524132 |
| 6 | Valve ball | 525322 |
| 7 | Space washer, steel (1/2" ID x 2" OD x 1/4" thick) | 553412 |
| 8 | Spacer ring, outer | 753402 |
| 9 | Bolt, 3⁄8" - 16 x 2" | 553892 |
| 3 | Lock washer, 3%" | 552762 |
| 10 | Washer (1/2" ID x 2" OD x 1/16" thick) | 552842 |
| 11 | Valve cover | 753382 |
| 12 | Spacer ring, inner | 753392 |
| 13 | Bolt, ½" - 13 x 1¾" | 551962 |
| 14 | Elbow, brass (¼" MPT x ¼" tube) | 520242 |
| | Pipe bushing, ¼" x 1/8" | 544302 |
| 15 | Diaphragm (2 per assembly) | 523672 |
| 16 | Pipe nipple,1" CLOSE | 546192 |
| 17 | Screws, seat, ¼" - 20 x ½" (pack of 3) | 551122 |
| F | ESTRICTOR PARTS | |
| 18 | Nozzle washer, NW-4 (pack of 10) | 524082 |
| 19 | Nozzle washer, NW-1 (pack of 10) | 524062 |
| 20 | Steel washer | 552952 |
| | Ceramic restrictor kit (standard) | 290218 |
| 21 | Ceramic nozzle (standard) | 502431 |
| £1 | Boron carbide restrictor kit (customer upgrade) | 502081 |
| | Boron carbide restrictor kit (factory upgrade) | 290184 |
| | | |







TIP: Worn restrictors may result in premature reclaimer failure. Check the restrictor for wear when replacing a reclaimer. Check for wear often when using aggressive media.

Parts & Accessories

Operator Remote Control Packages

| Operator Remote Control 1 ackages | | | | |
|--|--|----------------------------|--------------------|--|
| MODEL | SYSTEM DESCRIPTION | PART NUMBER | SHIPPING WEIGHT | |
| Pneumatic Control Packages | | | | |
| 680 Pneumatic Control Conversion Kit for Single Chamber Pressure Vessels with 1" Piping (Bleed Down) | 680 Pneumatic Control Conversion Kit for 1" pipe string includes: Pneumatic Saf-Stop II[™] remote control handle (290164) 30' dual line hose with fittings (521962) Manual Sure-Flo® valve (290383) Complete 1" pipe string assembly MG-72 exhaust valve (290181) | 290255 | 45 lb | |
| 680 Pneumatic Control Conversion Kit for Single Chamber Pressure Vessels with 11/4" Piping (Bleed Down) | 680 Pneumatic Control Conversion Kit for 1¼" pipe string includes: Pneumatic Saf-Stop II[™] remote control handle (290164) 55' dual line hose with fittings (521892) Manual Sure-Flo® valve (290383) Complete 1¼" pipe string assembly MG-72 exhaust valve (290181) | 290257 | 55 lb | |
| 780 Pneumatic Control Conversion Kit for Single Chamber Pressure Vessels with 1" Piping (Under Pressure) | 780 Pneumatic Control Conversion Kit for 1" pipe string includes: Pneumatic Saf-Stop II[™] remote control handle (290164) 30' dual line hose with fittings (521962) Automatic Sure-Flo® valve (290215) Complete 1" pipe string assembly Manual exhaust valve with sound attenuator (518492/753322) | 290259 | 65 lb | |
| 780 Pneumatic Control Conversion Kit for Single Chamber Pressure Vessels with 11/4" Piping (Under Pressure) Electric Control Packag | 780 Pneumatic Control Conversion Kit for 1¼" pipe string includes: Pneumatic Saf-Stop II[™] remote control handle (290164) 55' dual line hose with fittings (521892) Automatic Sure-Flo® valve (290215) Complete 1¼" pipe string assembly Manual exhaust valve with sound attenuator (518492/753322) | 290261 | 75 lb | |
| Electric Remote Control Conversion Kit for Single Chamber Pressure Vessels with 11/4" Piping (Under Pressure) | 780-2E - 12 Volt DC Conversion Kit for 1¼" pipe string includes: Electric Saf-Stop II™ remote control handle (290354) 55' extension cord assembly (530042) Automatic Sure-Flo® valve (290215) Complete 1¼" pipe string assembly Manual exhaust valve with sound attenuator (518492/753322) | 290262 | 70 lb | |
| 12 Volt DC Electric Remote Control Conversion Kit for SuperBlast® and Econ-O-Blast™ systems with pneumatic controls | 12 Volt DC Conversion Kit includes: Electric Saf-Stop II[™] remote control handle (290354) Electric control assembly 55' extension cord assembly (530042) 20' battery cord (529851) Two battery clips (528651) | 290334 C.I. 290534 F.I. | 15 lb | |
| 120 Volt AC Electric Remote Control Conversion Kit for SuperBlast® and Econ-O-Blast™ systems with pneumatic controls | 120 Volt AC Conversion Kit includes: Electric Saf-Stop II[™] remote control handle (290354) Electric control assembly 55' extension cord assembly (530042) Transformer (533812) | 290305 C.I. 290505 F.I. | 20 lb | |

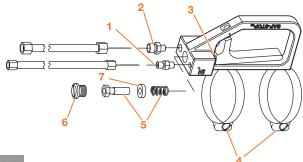
Parts: Operator Remote Control Systems

Operator Remote Control Components


| DESCRIPTION | PART # |
|--|-------------------------|
| Saf-Stop II™ pneumatic remote control handle | 290164 |
| Sure-Stop pneumatic remote control handle | 290166 |
| Saf-Stop II™ electric remote control handle | 290354 |
| Sure-Stop electric remote control handle | 290349 |
| 12 Volt DC electric remote control conversion kit | 290334 C.I./290534 F.I. |
| 120 Volt AC electric remote control conversion kit | 290305 C.I./290505 F.I. |
| Grit cut-off switch for 780 pneumatic remote control | 290424 |
| Grit cut-off switch for 780 electric remote control, 120V AC | 290392 C.I./290394 F.I. |

Parts for Pneumatic Saf-Stop IITM Remote Control Handle (Part # 290164)

| Item | Description | PART # |
|------|--|--------|
| 1 | Hose adapter, 1/8" x 1/8" | 520212 |
| 2 | Hose adapter, 1/4" x 1/4" | 520222 |
| 3 | Urethane disc | 525112 |
| 4 | Adjustable clamp, 3" (each) | 520521 |
| 5 | Saf-Stop II plunger kit (includes push rod, nut, spring, washer and "O" ring) | 290224 |
| 6 | Saf-Stop II brass plug | 520122 |
| 7 | Saf-Stop II parts kit (includes washer, urethane disc and two "O" rings) | 290225 |



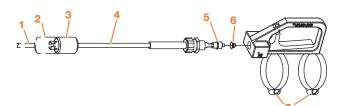




NOTE: Internal components are the same for Saf-Stop II[™] and Sure-Stop handles.

Parts for Electric Saf-Stop IITM Remote Control Handle (Part # 290354)

| Item | Description | PART # |
|------|--------------------------------------|--------|
| | Cable with fitting, 55' (standard) | 530042 |
| 1 | Cable with fitting, 20' | 530052 |
| | Cable (specify length) | 530062 |
| 2 | Receptacle | 534011 |
| 3 | Connector | 534011 |
| 4 | Electric Saf-Stop II switch assembly | 534001 |
| 5 | O-ring | 523972 |
| 6 | Push button | 534531 |
| 7 | Adjustable clamp, 3" (each) | 520521 |
| | | |



Saf-Stop II[™] Electric



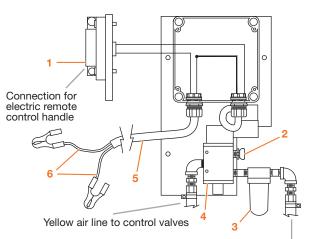


NOTE: Internal components are the same for Saf-Stop II[™] and Sure-Stop handles.

Parts: Operator Remote Control Systems

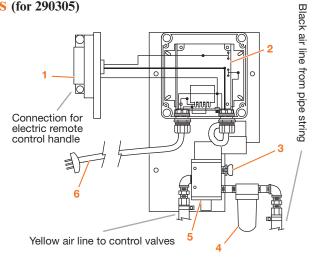
12 Volt DC Electric Remote Control Parts (for 290334)

| Item | Description | PART # |
|------|--------------------------------|--------|
| 1 | Receptacle with flip lid | 534122 |
| 2 | Vent, 1/8" NPT | 523261 |
| | Air filter assembly, 1/4" NPT | 504552 |
| 3 | Air filter bowl | 506882 |
| | Air filter element | 506742 |
| 4 | Solenoid valve, 12 volt, DC | 519032 |
| 4 | Replacement coil, 12 volt, DC | 517096 |
| 5 | Electric cord (Specify length) | 529851 |
| 6 | Battery clip | 528651 |



120 Volt AC Electric Remote Control Parts (for 290305)

| Item | Description | PART # |
|------|-------------------------------|--------|
| 1 | Receptacle with flip lid | 534122 |
| 2 | Power supply | 290484 |
| 3 | Vent, ¹ ⁄8" NPT | 523261 |
| | Air filter assembly, 1/4" NPT | 504552 |
| 4 | Air filter bowl | 506882 |
| | Air filter element | 506742 |
| 5 | Solenoid valve, 12 volt, DC | 519032 |
| 5 | Replacement coil, 12 volt, DC | 517096 |
| 6 | Line cord, 8' | 529601 |



Grit Cut-Off Switch for 780 Pneumatic Remote Control (Part # 290424)

| Item | Description | PART # |
|------|---------------------|--------|
| 1 | Air valve | 518031 |
| 2 | Muffler | 517153 |
| 3 | Boot, toggle switch | 534465 |
| 4 | Hose, dual line, 3' | 520872 |
| 5 | Air hose, 1/4", 55' | 520851 |
| | | |

Grit Cut-Off Switch for 780 Electric Remote Control (Part # 290392)

| Replacement Parts | PART # |
|---|-----------------|
| Read Head handle assembly with 4' cord | 534535 |
| Male plug for handle assembly | 534002 |
| Electric cord assembly, 55' long, includes male and female plug | 530043 |
| Safety ball and chain | 534545 |
| Handle assembly repair kit | Consult factory |



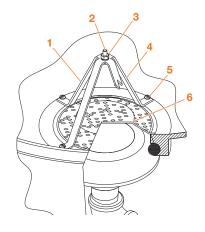
12/17

www.empire-airblast.com • 215.752.8800

Accessories

Parts for E-Z FillTM Bag Breaker/Screener (Part # 290388)

| Item | Description | PART# |
|------|----------------------------------|--------|
| 4 | Top leg | 762982 |
| | Bottom leg | 762972 |
| 2 | Hex bolt assembly, 1/4-20 x 3/4" | 551182 |
| 3 | Hex nut, 1/4" | 552522 |
| 4 | Lock washer, 1/4" | 552752 |
| 5 | Screw, 10-32 x ¼" | 551372 |
| 6 | Screen | 762992 |
| | | |



Moisture and Oil Separators

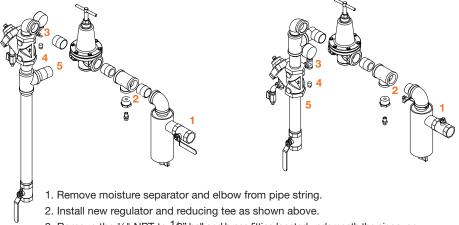
| DESCRIPTION | PART # |
|--|--------|
| DF-2 Dry-Flo manual drain separator, 11/4" NPT | 290192 |
| Manual drain filter, 1/2" NPT | 504652 |
| ADS-1 automatic drain filter, 1" NPT | 504562 |
| ADS-2 automatic drain filter, 11/4" NPT | 504632 |
| | |

Pressure Regulators

| DESCRIPTION | PART # |
|--|--------|
| Air pressure regulator kit, 1" NPT for 350 vessel | 241106 |
| Air pressure regulator kit, 11/4" NPT for 650 and 1050 vessels | 241108 |
| Air pressure regulator (only), 1" NPT, relieving | 517251 |
| Air pressure regulator (only), 11/4" NPT, relieving | 517291 |
| Air pressure regulator (only), 1¼" NPT, relieving, high flow | 517295 |
| Air gauge, 0-160 psi, ¼" NPT | 550242 |

Regulator Kit Installation, 680 Control System

Regulator Kit Installation, 780 Control System



- 3. Remove the 1⁄4" NPT to 1⁄8" ball end brass fitting located underneath the air gauge.
- 4. Plug this port with the $1\!\!\!/_4$ " NPT pipe plug supplied.
- 5. Install existing brass fitting into new reducing tee supplied with kit.

Accessories

Pressure Tester

DESCRIPTION

Complete assembly includes gauge, adapter, three needle and case Replacement needles, quantity 12



Media Loading Screens (Require removal of E-Z FillTM Bag Breaker/Screener)

| DESCRIPTION | PART # |
|--|--------|
| S-18 for use with 31/2 cubic foot pressure vessel, 18" diameter | 504302 |
| S-24 for use with 61/2 cubic foot pressure vessel, 24" diameter | 504312 |
| S-30 for use with 101/2 cubic foot pressure vessel, 30" diameter | 504322 |

Weather and Debris Lids

| DESCRIPTION | PART # |
|--|--------|
| C-12 for use with P-100 & P-150 Econ-O-Blast™ pressure vessels, 12" diameter | 504762 |
| C-16 for use with P-300 Econ-O-Blast™ pressure vessel, 16" diameter | 504772 |
| C-18 for use with 3½ cubic foot pressure vessel, 18" diameter | 504782 |
| C-24 for use with 61/2 cubic foot pressure vessel, 24" diameter | 504792 |
| C-30 for use with 101/2 cubic foot pressure vessel, 30" diameter | 504802 |

Wet Blast Head

| DESCRIPTION PA | ART # |
|--|-------|
| WBH-1 wet blast head supplied with on/off petcock, 12" water hose and bolts for securing nozzle 75 | 53452 |
| 50' section of 1/4" ID hose with 1/4" male and female threads 52 | 22032 |
| Faucet adapter 25 | 90185 |



PART # 290187

506862



Section G: Table of Contents

Blast Nozzles

| Ceramic Nozzles | G1 |
|--|------|
| Silicon Carbide Nozzles | G2 |
| Tungsten Carbide (Di-Carb™) Nozzles | G2-3 |
| Boron Carbide Nozzles | G4 |
| Nozzle Couplings, Adapters and Washers | G5 |
| Blast Hose | |
| Hose Couplings | G6 |
| Hose Cut to Length from 50' rolls | G7 |
| Hose Assemblies with Couplings | G7 |
| | |

Dual-Line Hose Assemblies

Nozzles: Ceramic

Straight Bore with Tapered Body (1-1/8" Diameter at Base)

| ~ ~ ~ ~ ~ ~ ~ | | | | | |
|---------------|-------------------|--------|----------|--------|----------|
| Model | I.D. | Length | Quantity | Part # | Ship WGT |
| CN3-0 | ³ /32" | 3¾" | 1 | 502342 | 1 lb |
| CN3-0 | 3/32" | 3¾" | 10 | 503372 | 2½ lb |
| CN3-0 | 3/32" | 3¾" | 50 | 503432 | 12½ lb |
| CN3-2 | 1⁄8" | 3¾" | 1 | 502352 | 1 lb |
| CN3-2 | 1⁄8" | 3¾" | 10 | 503382 | 2½ lb |
| CN3-2 | 1⁄8" | 3¾" | 50 | 503442 | 12½ lb |
| CN3-3 | 3⁄16" | 3¾" | 1 | 502362 | 1 lb |
| CN3-3 | ³ ⁄16" | 3¾" | 10 | 503392 | 2½ lb |
| CN3-3 | 3⁄16" | 3¾" | 50 | 503452 | 12½ lb |
| CN3-4 | 1⁄4" | 3¾" | 1 | 502372 | 1 lb |
| CN3-4 | 1⁄4" | 3¾" | 10 | 503402 | 2½ lb |
| CN3-4 | 1⁄4" | 3¾" | 50 | 503462 | 12½ lb |
| CN3-5 | 5⁄16" | 3¾" | 1 | 502382 | 1 lb |
| CN3-5 | 5⁄16" | 3¾" | 10 | 503412 | 2½ lb |
| CN3-5 | 5⁄16" | 3¾" | 50 | 503472 | 12½ lb |
| CN3-6 | 3⁄8" | 3¾" | 1 | 502392 | 1 lb |
| CN3-6 | 3/8" | 3¾" | 10 | 503422 | 2½ lb |
| CN3-6 | 3⁄8" | 3¾" | 50 | 503482 | 12½ lb |

G7

Nozzles: Silicon Carbide

Production Venturi with Blue Polymer Jacket

Silicon carbide liner • 11/4" NPT brass thread

| | . , | | | | |
|-------|-------|--------|----------|--------|----------|
| Model | I.D. | Length | Quantity | Part # | Ship WGT |
| SCV-3 | 3⁄16" | 4¼" | 1 | 502712 | 1 lb |
| SCV-4 | 1⁄4" | 5¼" | 1 | 502722 | 1 lb |
| SCV-5 | 5⁄16" | 6" | 1 | 502732 | 1 lb |
| SCV-6 | 3⁄8" | 6¾" | 1 | 502742 | 1 lb |
| SCV-7 | 7⁄16" | 8" | 1 | 502752 | 1 lb |
| SCV-8 | 1⁄2" | 9¼" | 1 | 502762 | 1 lb |

Nozzles: Tunsgten Carbide (Di-Carb™)

Production Venturi with Brass Jacket

Tungsten carbide liner • 11/4" NPT brass thread

| Model | I.D. | Length | Quantity | Part # | Ship WGT |
|-------|-------------------|--------|----------|--------|----------|
| DCV-3 | 3⁄16" | 41⁄4" | 1 | 501662 | 1 lb |
| DCV-4 | 1⁄4" | 5¼" | 1 | 501672 | 1½ lb |
| DCV-5 | 5⁄16" | 6" | 1 | 501682 | 1¾ lb |
| DCV-6 | 3⁄8" | 6¾" | 1 | 501692 | 2 lb |
| DCV-7 | ⁷ /16" | 8" | 1 | 501702 | 21/2 lb |
| DCV-8 | 1⁄2" | 9¼" | 1 | 501712 | 3 lb |

NW-1 WASHER

Production Venturi with Yellow Polymer Jacket

Tungsten carbide liner • 11/4" NPT brass thread

| Model | I.D. | Length | Quantity | Part # | Ship WGT |
|--------|-------------------|--------|----------|--------|----------|
| DCYV-3 | ³ /16" | 4¼" | 1 | 501742 | 1 lb |
| DCYV-4 | 1⁄4" | 51⁄4" | 1 | 501752 | 1 lb |
| DCYV-5 | 5⁄16" | 6" | 1 | 501762 | 1 lb |
| DCYV-6 | 3⁄8" | 6¾" | 1 | 501772 | 1 lb |
| DCYV-7 | 7⁄16" | 8" | 1 | 501782 | 1¼ lb |
| DCYV-8 | 1/2" | 9¼" | 1 | 501792 | 1½ lb |

Venturi with Aluminum Jacket

Tungsten carbide liner • 11/4" NPT thread

| Model | I.D. | Length | Quantity | Part # | Ship WGT |
|--------|-------------------|--------|----------|--------|----------|
| DCV3-3 | ³ ⁄16" | 3" | 1 | 501582 | 1 lb |
| DCV3-4 | 1⁄4" | 3" | 1 | 501952 | 1 lb |
| DCV3-5 | ⁵ ⁄16" | 3" | 1 | 501602 | 1 lb |
| DCV3-6 | 3⁄8" | 3" | 1 | 501612 | 1 lb |
| DCV3-7 | ⁷ /16" | 3" | 1 | 501622 | 1 lb |
| DCV3-8 | 1⁄2" | 3" | 1 | 501632 | 1 lb |

Straight Bore with Aluminum Jacket

Tungsten carbide liner • 11/4" NPT thread

| Model | I.D. | Length | Quantity | Part # | Ship WGT |
|--------|-------------------|--------|----------|--------|----------|
| DC3-2 | 1⁄8" | 3" | 1 | 501382 | 1 lb |
| DC3-3 | ³ ⁄16" | 3" | 1 | 501392 | 1 lb |
| DC3-4 | 1⁄4" | 3" | 1 | 501402 | 1 lb |
| DC3-5 | ⁵ ⁄16" | 3" | 1 | 501412 | 1 lb |
| DC3-6 | 3⁄8" | 3" | 1 | 501422 | 1 lb |
| DC3-7 | ⁷ /16" | 3" | 1 | 501432 | 1 lb |
| DC3-8 | 1⁄2" | 3" | 1 | 501442 | 1 lb |
| DC3-10 | 5⁄8" | 3" | 1 | 501452 | 1 lb |







Nozzles: Tunsgten Carbide (Di-Carb™)

Straight Bore with Brass Jacket

Tungsten carbide liner • 11/4" NPT brass thread

| Model | I.D. | Length | Quantity | Part # | Ship WGT |
|--------|-------------------|--------|----------|--------|----------|
| DC6-2 | 1⁄8" | 6" | 1 | 501552 | 134 lb |
| DC6-3 | ³ ⁄16" | 6" | 1 | 501492 | 1¾ lb |
| DC6-4 | 1⁄4" | 6" | 1 | 501502 | 1¾ lb |
| DC6-5 | 5⁄16" | 6" | 1 | 501512 | 1¾ lb |
| DC6-6 | 3⁄8" | 6" | 1 | 501522 | 1¾ lb |
| DC6-7 | ⁷ /16" | 6" | 1 | 501532 | 1¾ lb |
| DC6-8 | 1/2" | 6" | 1 | 501542 | 1¾ lb |
| DC6-10 | 5⁄8" | 6" | 1 | 501462 | 1¾ lb |

Double Venturi with Aluminum Jacket

Tungsten carbide liner • 11/4" NPT brass thread

| Model | I.D. | Length | Quantity | Part # | Ship WGT |
|--------|-------|--------|----------|--------|----------|
| DC2V-4 | 1⁄4" | 91⁄4" | 1 | 503552 | 3 lb |
| DC2V-5 | 5⁄16" | 91⁄4" | 1 | 503542 | 3 lb |
| DC2V-6 | 3⁄8" | 91⁄4" | 1 | 503532 | 3 lb |
| DC2V-7 | 7⁄16" | 91⁄4" | 1 | 503522 | 3 lb |
| DC2V-8 | 1⁄2" | 91⁄4" | 1 | 503512 | 3 lb |

Angle, 45 Degree with Brass Jacket

Tungsten carbide liner • 11/4" NPT thread

| Model | I.D. | Length | Orifices | Part # | Ship WGT |
|--------|-------------------|--------|----------|--------|----------|
| TNA-32 | 1⁄8" | 3" | 3 | 501802 | 1½ lb |
| TNA-13 | ³ ⁄16" | 3" | 1 | 501812 | 1½ lb |
| TNA-23 | ³ ⁄16" | 3" | 2 | 501822 | 1½ lb |
| TNA-33 | ³ ⁄16" | 3" | 3 | 501832 | 1½ lb |
| TNA-14 | 1⁄4" | 3" | 1 | 501842 | 1½ lb |
| TNA-24 | 1⁄4" | 3" | 2 | 501852 | 1½ lb |
| TNA-34 | 1⁄4" | 3" | 3 | 501862 | 1½ lb |
| TNA-15 | ⁵ ⁄16" | 3" | 1 | 501872 | 1½ lb |
| TNA-25 | ⁵ ⁄16" | 3" | 2 | 501882 | 1½ lb |
| TNA-35 | ⁵ ⁄16" | 3" | 3 | 501892 | 1½ lb |

Straight Bore with Tapered Body and Aluminum Jacket

Tungsten carbide liner • 11/8" diameter at base

| Model | I.D. | Length | Quantity | Part # | Ship WGT |
|--------|-------------------|--------|----------|--------|----------|
| DC2F-2 | 1⁄8" | 2" | 1 | 501272 | 1 lb |
| DC2F-3 | ³ ⁄16" | 2" | 1 | 501282 | 1 lb |
| DC2F-4 | 1⁄4" | 2" | 1 | 501292 | 1 lb |
| DC2F-5 | ⁵ ⁄16" | 2" | 1 | 501302 | 1 lb |





NW-1 WASHER _





Nozzles: Boron Carbide

Venturi with Aluminum Jacket

Boron carbide liner • 11/4" NPT thread

| Model | I.D. | Length | Quantity | Part # | Ship WGT |
|-------|-------------------|--------|----------|--------|----------|
| NNV-4 | 1⁄4" | 4" | 1 | 502282 | 1 lb |
| NNV-5 | ^{5/} 16" | 4" | 1 | 502292 | 1 lb |
| NNV-6 | 3/8" | 4" | 1 | 502302 | 1 lb |
| NNV-7 | ^{7/} 16" | 4" | 1 | 502312 | 1 lb |
| NNV-8 | 1⁄2" | 4" | 1 | 502322 | 1 lb |

Straight Bore with Aluminum Jacket

Boron carbide liner • 11/4" NPT thread

| Model | I.D. | Length | Quantity | Part # | Ship WGT |
|-------|-------------------|--------|----------|--------|----------|
| NN3-2 | 1⁄8" | 3" | 1 | 502132 | 1 lb |
| NN3-3 | ³ ⁄16" | 3" | 1 | 502142 | 1 lb |
| NN3-4 | 1/4" | 3" | 1 | 502152 | 1 lb |
| NN3-5 | ⁵ ⁄16" | 3" | 1 | 502162 | 1 lb |
| NN3-6 | 3⁄8" | 3" | 1 | 502172 | 1 lb |
| NN3-7 | ⁷ ⁄16" | 3" | 1 | 502182 | 1 lb |
| NN3-8 | 1/2" | 3" | 1 | 502192 | 1 lb |

Straight Bore with Aluminum Jacket

Boron carbide liner • 11/4" NPT thread

| Model | I.D. | Length | Quantity | Part # | Ship WGT |
|-------|-------------------|--------|----------|--------|---------------|
| NN6-5 | 5⁄16" | 6" | 1 | 502222 | 1¼ lb |
| NN6-6 | 3⁄8" | 6" | 1 | 502232 | 1¼ lb |
| NN6-7 | ⁷ /16" | 6" | 1 | 502242 | 1¼ lb |
| NN6-8 | 1/2" | 6" | 1 | 502252 | 1 ¼ lb |



Boron carbide liner

| Model | I.D. | Length | Quantity | Part # | Ship WGT |
|--------|-------------------|-------------|----------|--------|----------|
| NN2F-2 | 1⁄8" | 1 ¾" | 1 | 502022 | 1 lb |
| NN2F-3 | ³ ⁄16" | 1 ¾" | 1 | 502032 | 1 lb |
| NN2F-4 | 1⁄4" | 1 ¾" | 1 | 502042 | 1 lb |









Nozzles: Couplings, Adapters, Screws & Washers

Nozzle Couplings (For connecting nozzle to blast hose)

| Description | Part # | Ship WGT |
|---|--|--|
| Steel coupling, fits 1/2" I.D. blast hose, 1" MPT | 505232 | 1 lb |
| Aluminum coupling, fits ¾" I.D. blast hose, 1¼" FPT | 753212 | 1 lb |
| Aluminum coupling, fits 1" I.D. blast hose, 11/4" FPT | 753222 | 1 lb |
| Aluminum coupling, fits 1¼" I.D. blast hose, 1¼" FPT | 753232 | 1 lb |
| Aluminum coupling, fits 11/2" I.D. blast hose, 11/4" FPT | 753242 | 1 lb |
| Quick disconnect nozzle coupling with 11/4" straight thread | 753252 | 1 lb |
| Quick disconnect nozzle coupling for flanged nozzles | 753102 | 1 lb |
| | Steel coupling, fits ½" I.D. blast hose, 1" MPT Aluminum coupling, fits ¾" I.D. blast hose, 1¼" FPT Aluminum coupling, fits 1" I.D. blast hose, 1¼" FPT Aluminum coupling, fits 1¼" I.D. blast hose, 1¼" FPT Aluminum coupling, fits 1½" I.D. blast hose, 1¼" FPT Quick disconnect nozzle coupling with 1¼" straight thread | Steel coupling, fits ½" I.D. blast hose, 1" MPT505232Aluminum coupling, fits ¾" I.D. blast hose, 1¼" FPT753212Aluminum coupling, fits 1" I.D. blast hose, 1¼" FPT753222Aluminum coupling, fits 1¼" I.D. blast hose, 1¼" FPT753232Aluminum coupling, fits 1½" I.D. blast hose, 1¼" FPT753242Quick disconnect nozzle coupling with 1¼" straight thread753252 |



Flanged Nozzle Adapters

| Model | Description | Part # | Ship WGT |
|-------|--|--------|----------|
| NA-2 | Steel adapter, 1" FPT, secures CN3, DC2F & NN2F nozzles to NC-1/2 coupling | 504912 | 1 lb |
| NA-3 | Brass adapter secures CN3 nozzles to NC-3/4 coupling, 11/4" MPT | 504942 | 1 lb |

Nozzle Washers (For installation inside nozzle coupling to seat nozzle)

| Model | Description | Part # | Ship WGT |
|-------|--|--------|----------|
| NW-1 | 1" ID x 11/2"OD - Use with SCV, DCV, NNV, DC3 & DC6 nozzles (Quantity: Ten) | 524062 | 1 lb |
| NW-2 | 1⁄2" ID x 11⁄8" OD - Use with DC2F & NN2F nozzles (Quantity: Ten) | 524052 | 1 lb |
| NW-4 | ¾" ID x 1½" OD - Use with NN3, NN6 & TNA nozzles (Quantity: Ten) | 524082 | 1 lb |
| NW-5 | 5%" ID x 11%" OD - Use with CN3 nozzles (Quantity: Ten) | 524041 | 1 lb |



Coupling Screws

| Model | Description | Part # | Ship WGT |
|---------|--|--------|----------|
| SCW-5/8 | #8 x ${}^{5}\!$ | 554232 | 1 lb |
| SCW-3/8 | #8 x 3_{8} " large sheet metal screws for steel couplings only (Package of four) | 554242 | 1 lb |

WARNING

- Inspect couplings and blast hose daily for splits, bubbles, soft spots, wear, etc. Make sure nozzle washers are in good condition and screw heads are snug against coupling's surface. The safety pin must be in place to prevent quick coupling disconnection.
 When assembling couplings to blast hose only use #8 x 5/8" large self-tapping sheet metal screw (P/N 554232) for cast brass and aluminum couplings and #8 x 3/8" large self-tapping sheet metal screw (P/N 554242) for all steel couplings.
 Use of other types of screws may create a safety hazard. Empire will not warrant equipment or assume responsibility for damage or injury resulting from neglect or use of improper parts.

Blast Hose: Couplings, Washers & Pins

Quick-Snap Hose Couplings (For connecting blast hose to a tank coupling or another hose section)

CAUTION: All couplings require safety pins for safe operation.

| Model | Description | Part # | Ship WGT |
|-----------|--|--------|----------|
| QC-1/2 | Steel coupling, fits 11/8" O.D. blast hose | 505222 | 1 lb |
| QC-3/4 | Aluminum coupling, fits 11/2" O.D. blast hose | 751062 | 1 lb |
| QC-1 | Aluminum coupling, fits 17/8" O.D. blast hose | 751092 | 1 lb |
| QC-1-1/4 | Aluminum coupling, fits 25/32" O.D. blast hose | 751102 | 1 lb |
| QC-1-1/2 | Aluminum coupling, fits 23/8" O.D. blast hose | 751142 | 1 lb |
| QCB-3/4 | Brass coupling, fits 11/2" O.D. blast hose | 751072 | 1½ lb |
| QCB-1 | Brass coupling, fits 1%" O.D. blast hose | 751082 | 1¼ lb |
| QCB-1-1/4 | Brass coupling, fits 25/32" O.D. blast hose | 751132 | 21⁄2 lb |
| QCB-1-1/2 | Brass coupling, fits 2%" O.D. blast hose | 751152 | 3 lb |



Tank Couplings (For connecting blast hose to a vessel)

CAUTION: All couplings require safety pins for safe operation.

| Model | Description | Part # | Ship WGT | |
|--------|--|--------|----------|--|
| TC | Aluminum coupling, quick snap with 11/4" FPT | 753262 | 1 lb | |
| TCB | Brass coupling, quick snap with 11/4" FPT | 753272 | 1¼ lb | |
| TC-37 | Steel coupling, quick snap with 3/8" FPT (P-105) | 506832 | 1 lb | |
| TC-50 | Steel coupling, quick snap w/ 1/2" FPT (P-100, P-150 & P-300) | 505212 | 1 lb | |
| UF-100 | Steel coupling, quick snap with 1" FPT (Std. 1 Cubic Ft. P.V.) | 505782 | 1 lb | |

Washers for Blast-Hose Couplings

| Model | Description | Quantity | Part # | Ship WGT | |
|---------------|-----------------------------------|----------------------|--------|----------|--|
| Fits all hose | e couplings listed above except C | C-1/2, Part # 505222 | | | |
| QCW | 1¼" ID x 17⁄8" OD | 10 | 524032 | 1 lb | |
| QCW | 1¼" ID x 17⁄8" OD | 25 | 525092 | 1 lb | |
| Fits hose c | oupling QC-1/2, Part # 505222 | | | | |
| AHCW | 34" ID x 13/8" OD to fit QC-1/2 | 10 | 524101 | 1 lb | |
| AHCW | 34" ID x 13/8" OD to fit QC-1/2 | 25 | 525102 | 1 lb | |

Safety Pins (Required on all quick-snap tank couplings for safe operation)

| Description | Part # | Ship WGT |
|-------------------------------------|--------|----------|
| Safety pin for quick-snap couplings | 510511 | 1 lb |

Blast Hose Safety Cable Restraints

| Model | Description | Part # | Ship WGT |
|-------|--------------------------------|--------|----------|
| WB1 | 1⁄2" x 11⁄4" OB, 201⁄4' length | 520808 | 1 lb |
| WA2 | 11⁄2" x 3" OB, 381⁄4' length | 520809 | 1 lb |



WARNING

- Inspect couplings and blast hose daily for splits, bubbles, soft spots, wear, etc. Make sure nozzle washers are in good condition and screw heads are snug against coupling's surface. The safety pin must be in place to prevent quick coupling disconnection.
 When assembling couplings to blast hose only use #8 x 5/8" large self-tapping sheet metal screw (P/N 554232) for cast brass and aluminum couplings and #8 x 3/8" large self-tapping sheet metal screw (P/N 554232) for cast brass and aluminum couplings and #8 x 3/8" large self-tapping sheet metal screw (P/N 554242) for all steel couplings.
 Use of other types of screws may create a safety hazard. Empire will not warrant equipment or assume responsibility for damage or injury resulting from neglect or use of improper parts.

Blast Hose

Premium Blast Hose (Hose is 4 ply rated, static dissipating, nylon wrapped construction with a maximum working pressure of 150 psi on hoses with interior diameters from 1" to 1/2" and 125 psi on 11/4" and 11/2" ID hoses.)

| Model | Description | Part # | Ship WGT |
|-----------|--------------------------------|--------|----------------|
| PBH-1/2 | 1/2" ID x 11/16" OD Blast hose | 520792 | 1/2 lb per ft. |
| PBH-5/8 | 5%" ID x 11/16" OD Blast hose | 520802 | 1/2 lb per ft. |
| PBH-3/4 | 34" ID x 11/2" OD Blast hose | 520812 | 34 lb per ft. |
| PBH-1 | 1" ID x 11%" OD Blast hose | 520822 | 1 lb per ft. |
| PBH-1THN | 1" ID x 1%" OD Blast hose | 520823 | 1 lb per ft. |
| PBH-1-1/4 | 1¼" ID x 25/32" OD Blast hose | 520832 | 1¼ lb per ft. |
| PBH-1-1/2 | 11/2" ID x 23/8" OD Blast hose | 520842 | 1½ lb per ft. |

Blast Hose with Aluminum Couplings Installed

| Model | Description | Part # | Ship WGT |
|-----------|--|--------|----------|
| PBH-1/2 | (10') ½" Blast hose w/ quick snap & nozzle coupling | 521672 | 6½ lb |
| PBH-1/2 | (25') 1/2" Blast hose w/ quick snap & nozzle coupling | 521682 | 15½ lb |
| PBH-1/2 | (50') ½" Blast hose w/ quick snap & nozzle coupling | 521692 | 26½ lb |
| PBH-1/2 | (10') 1/2" Blast hose w/ two (2) quick snap couplings | 521702 | 6½ lb |
| PBH-1/2 | (25') 1/2" Blast hose w/ two (2) quick snap couplings | 521712 | 15½ lb |
| PBH-1/2 | (50') ½" Blast hose w/ two (2) quick snap couplings | 521722 | 26½ lb |
| PBH-3/4 | (10') ¾" Blast hose w/ quick snap & nozzle coupling | 521732 | 9 lb |
| PBH-3/4 | (25') ¾" Blast hose w/ quick snap & nozzle coupling | 521742 | 20 lb |
| PBH-3/4 | (50') ¾" Blast hose w/ quick snap & nozzle coupling | 521752 | 40 lb |
| PBH-3/4 | (25') ¾" Blast hose w/ two (2) quick snap couplings | 521762 | 20 lb |
| PBH-3/4 | (50') ¾" Blast hose w/ two (2) quick snap couplings | 521772 | 40 lb |
| PBH-1 | (10') 1" Blast hose w/ quick snap & nozzle coupling | 521782 | 12 lb |
| PBH-1 | (25') 1" Blast hose w/ quick snap & nozzle coupling | 521792 | 27 lb |
| PBH-1 | (50') 1" Blast hose w/ quick snap & nozzle coupling | 521802 | 52 lb |
| PBH-1 | (25') 1" Blast hose w/ two (2) quick snap couplings | 521812 | 27 lb |
| PBH-1 | (50') 1" Blast hose w/ two (2) quick snap couplings | 521822 | 52 lb |
| PBH-1-1/4 | (25') 11⁄4" Blast hose w/ quick snap & nozzle coupling | 521832 | 32 lb |
| PBH-1-1/4 | (50') 11/4" Blast hose w/ quick snap & nozzle coupling | 521842 | 64 lb |
| PBH-1-1/4 | (50') 11/4" Blast hose w/ two (2) quick snap couplings | 521852 | 64 lb |
| PBH-1-1/2 | (50') 11/2" Blast hose w/ quick snap & nozzle coupling | 521862 | 77 lb |
| PBH-1-1/2 | (50') 11/2" Blast hose w/ two (2) quick snap couplings | 521872 | 77 lb |
| | | | |

Dual-Line Hose Assemblies

| Description | Part # | Ship WGT |
|------------------------------------|--|----------|
| (30') Dual-line hose with fittings | 521962 | 5 lb |
| (55') Dual-line hose with fittings | 521892 | 9 lb |
| | NOTE: Manufactured using crimped ferrules. | |

When repairing, use worm gear clamps and swivels listed above.

Dual-Line Hose Parts

| Description | Part # | Ship WGT |
|-------------------------------------|--------|----------|
| Dual-line hose per foot | 520872 | 1⁄4 lb |
| Female swivel hose barb, 1/8" | 520352 | 1⁄4 lb |
| Female swivel hose barb, 1/4" | 520342 | 1⁄4 lb |
| Connector, 1/8" to 1/8" | 520782 | 1⁄4 lb |
| Connector, 1/4" to 1/4" | 520032 | 1⁄4 lb |
| Worm gear clamp for 3/16" dual line | 520492 | 1⁄4 lb |

WARNING

Inspect couplings and blast hose daily for splits, bubbles, soft spots, wear, etc. Make sure nozzle washers are in good condition and screw heads are snug against coupling's surface. The safety pin must be in place to prevent quick coupling disconnection.
 When assembling couplings to blast hose only use #8 x 5/8" large self-tapping sheet metal screw (P/N 554232) for cast brass and aluminum couplings and #8 x 3/8" large self-tapping sheet metal screw (P/N 554232) for cast brass and aluminum couplings and #8 x 3/8" large self-tapping sheet metal screw (P/N 554242) for all steel couplings.
 Use of other types of screws may create a safety hazard. Empire will not warrant equipment or assume responsibility for damage or injury resulting from neglect or use of improper parts.



Section H: Table of Contents

| Operator Protective Safety Clothing | |
|---|--------|
| RPB Safety Clothing | H2 |
| Empire Protective Clothing Packages | H2 |
| Blast Hood Respirators and Respirator Systems | |
| RPB NOVA 3 Hoods and Replacement Parts | H2-5 |
| RPB NOVA 2000 Hoods and Replacement Parts | H6-8 |
| Astro Hood and Replacement Parts | H9-10 |
| Bullard BH-8 Series Hood and Replacement Parts | H11-12 |
| Personal Air Filters | |
| Radex (RPB) Air Line Filters | H14 |
| Empire Airline Filter | H15 |
| Ambient Air Breathing Pumps | |
| RPB Air Pump and Replacement Parts | H16 |
| Bullard Air Pumps and Replacement Parts | H17 |
| Personal Climate Control Devices | |
| RPB—Refer to Hood Respirator Section | H2-10 |
| Bullard Climate Control Devices | H13 |
| Carbon Monoxide Monitors | |
| RPB-GX4 Gas Monitor and Replacement Parts | H18 |
| Miscellaneous Replacement Parts for Previous Models | H19 |

RPB Safety Clothing

| Description | RPB Part# | Empire Part# |
|--|---|--|
| Heavy-duty leather gloves | 07-701 | 509901 |
| Blast suit with replaceable knee pads Small Medium Large X-Large XX-Large XXX-Large XXX-Large XXXX-Large | 07-755-S 07-755-M 07-755-L 07-755-XL 07-755-XXL 07-755-XXXL 07-755-XXXL | 536636 536637 536638 536639 536640 536641 536641 536642 |
| Knee pads, replacements for RPB blast suits | 07-761 | 538503 |

Empire Safety Clothing

| Description | Empire Part # |
|--|----------------------------|
| Canvas jacket Medium — chest size, 40-42 Large — chest size, 44-46 X-Large — chest size, 48 + | 504462 504472 504482 |
| Canvas pants Medium — waist size, 36-38 Large — waist size, 40-42 X-Large — waist size 44-46 | 504492 504502 504512 |
| OSHA protective clothing packages include: Medium canvas pants and jacket, leather gloves Large canvas pants and jacket, leather gloves X-Large canvas pants and jacket, leather gloves | 290150 290149 290148 |



NOVA 3 Blast Hoods

| Description | RPB Part# | Empire Part# |
|--|------------|--------------|
| Nova 3 Hood with 28" nylon cape for use with compressors | NV3-702-50 | 537803 |
| Nova 3 Hood with 38" nylon cape for use with compressors | NV3-702-51 | 537813 |
| Nova 3 Hood with 28" leather cape for use with compressors | NV3-702-52 | 537843 |
| | | |

NOTE: NOVA 3 hoods are not available for use with an air pump.

NOVA 3 Hood Respirator Systems

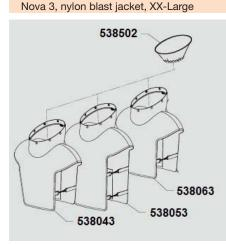
| Description | RPB Part# | Empire Part# |
|--|------------------|--------------|
| Nova 3 Hood with 28" nylon cape and cool tube for use with compressors | NV3-703-50 | 537883 |
| Nova 3 Hood with 38" nylon cape and cool tube for use with compressors | NV3-703-51 | 537893 |
| Nova 3 Hood with 28" nylon cape and hot tube for use with compressors | NV3-704-50 | 537903 |
| Nova 3 Hood with 38" nylon cape and hot tube for use with compressors | NV3-704-51 | 537913 |
| Nova 3 Hood with 28" leather cape and cool tube for use with compressors | NV3-703-52 | 537923 |
| Nova 3 Hood with 28" leather cape and hot tube for use with compressors | NV3-704-52 | 537933 |
| Nova 3 Hood with cool tube, filter and 50' air hose for compressors | - | 537942 |
| Nova 3 Hood with hot tube, filter and 50' air hose for compressors | - | 537952 |
| Nova 3 Hood with filter and 50' air hose for compressors | - | 537962 |

NOVA 3 Respirator Breathing Air Supply Hoses

| Description | RPB Part# | Empire Part# |
|---|-----------|--------------|
| Hose used with compressed air, 3/8" ID, 25' length | NV2028 | 538002 |
| Hose used with compressed air, 3/8" ID, 50' length | NV2029 | 538012 |
| Hose used with compressed air, 3/8" ID, 100' length | NV2027 | 538004 |
| Quick release coupler, 1/4" female thread | NV2025 | 538037 |
| Quick release, 3/8" hose tail | NV2024 | 538036 |
| Hose tail, ¼" male thread | NV2033 | 538020 |

NOVA 3 Blast Hood Light Packages

| Description | 8 8 | RPB Part# | Empire Part# |
|------------------------------------|-----------------|-----------|--------------|
| Nova 3 L4 Blast Hood light asse | embly (4 hours) | 09-501-4 | 538224 |
| NOVA 3 Respirator (Description | Capes | RPB Part# | Empire Part# |
| Nova 3, 28" nylon cape with inn | ier rib | NV-750 | 538043 |
| Nova 3, 38" nylon cape with inn | ier rib | NV-751 | 538053 |
| Nova 3, 28" leather cape with in | iner rib | NV-752 | 538063 |
| Nova 3, 38" leather cape with in | iner rib | NV3-753 | 538066 |
| Nova 3 inner bib for cape | | NV-2012 | 538502 |
| Nova 3, nylon blast jacket, X-La | ırge | NV3-754 | 538064 |
| Nova 3, nylon blast jacket, XX-L | arge | NV3-755 | 538065 |

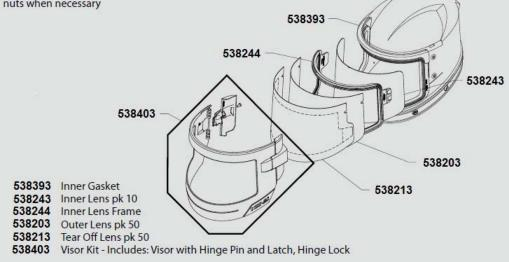


538043 - 28" Nylon 538053 - 38" Nylon Cape 538063 - 28" Leather Cape 538502 - Inner Bib

NOVA 3 Visor and Lenses

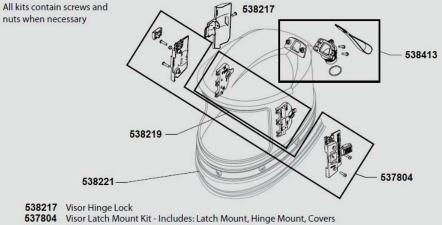
| Description | RPB Part# | Empire Part# |
|---|-----------|--------------|
| Nova 3 outer lens (.020), pack of 50 | NV3-724 | 538203 |
| Nova 3 tear-off lens, pack of 50 | NV3-725 | 538213 |
| Cassette lens system (1 outer/5 tear-off) | NV3-745 | 538201 |
| Nova 3 inner lens, pack of 10 | NV3-722 | 538243 |
| Nova 3 tinted inner lens, pack of 10 | NV3-722T | 538245 |
| Nova 3 window-frame gasket | NV3-721 | 538393 |
| Nova 3 visor kit | NV3-726 | 538403 |
| Nova 3 inner lens frame | NV3-723 | 538244 |
| | | |

All kits contain screws and nuts when necessary



NOVA 3 Helmet Components

| Description | RPB Part# | Empire Part# |
|--|-----------|--------------|
| Nova 3 visor latch mounting kit | NV3-727/8 | 537804 |
| Nova 3 hinge lock | NV3-727-2 | 538217 |
| Nova 3 air inlet kit | NV3-729 | 538413 |
| Nova 3 padding connectors (left & right) | NV3-730 | 538219 |
| Nova 3 cape cover band | NV3-759 | 538221 |
| Nova 3 breathing tube | NV2021B | 538443 |



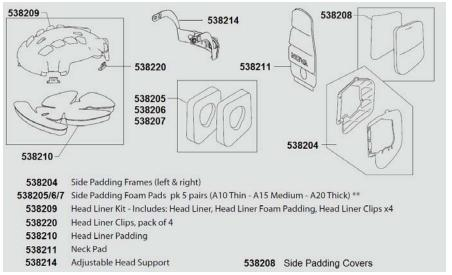
538413 Air Inlet Kit - Includes: Air Inlet, O-Ring, Back Plate, Hanging Strap

- 538219 Padding Connectors (left & right) 538221 Cape Coverband

NOVA 3 Padding Systems

Description

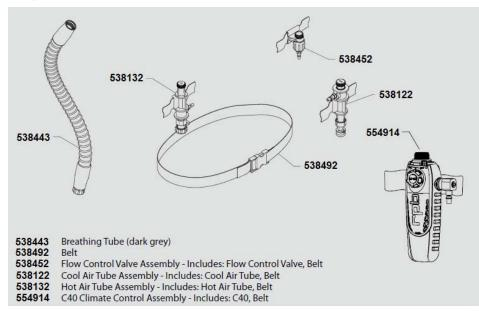
| Description | RPB Part# | Empire Part# |
|---|-------------|--------------|
| Nova 3 side-padding frames (left & right) | NV3-731 | 538204 |
| Nova 3 side-padding foam pads, pack of 5, type A, size 10 | NV3-732-A10 | 538205 |
| Nova 3 side-padding foam pads, pack of 5, type A, size 15 | NV3-732-A15 | 538206 |
| Nova 3 side-padding foam pads, pack of 5, type A, size 20 | NV3-732-A20 | 538207 |
| Nova 3 side-padding covers | NV3-733 | 538208 |
| Nova 3 head-liner kit | NV3-734 | 538209 |
| Nova 3 head-liner clips, pack of 4 | NV3-734-1 | 538220 |
| Nova 3 head-liner foam pad | NV3-735 | 538210 |
| Nova 3 neck pad | NV3-735-1 | 538211 |
| Nova 3 adjustable head support | 07-900 | 538214 |



NOTE: A10 is for larger head sizes and A20 for smaller head sizes.

NOVA 3 Breathing Tube and Flow Control Devices

| Description | RPB Part# | Empire Part# |
|---|-----------|--------------|
| Nova 3 breathing tube | NV2021B | 538443 |
| C40 temperature control system (cold/hot) with belt | 03-501 | 554914 |
| Cool air tube with belt | 4000-01 | 538122 |
| Hor air tube with belt | 4000-20 | 538132 |
| Flow control valve with belt | NV2016 | 538452 |
| Adjustable belt | NV2022 | 538492 |



NOVA 3 Climate Control Replacement Parts (not shown)

| Description | RPB Part# | Empire Part# |
|------------------------|-----------|--------------|
| RPB cold air spinner | 4000-04 | 538104 |
| RPB breaker | 4000-07 | 538107 |
| RPB regulator assembly | 4000-11 | 538134 |
| RPB silencer disc | 4000-16 | 538136 |

NOVA 2000 Blast Hoods

| Description | RPB Part# | Empire Part# |
|---|-----------|--------------|
| Nova 2000 hood with 28" nylon cape for use with compressors | NV2000 | 537802 |
| Nova 2000 hood with 38" nylon cape for use with compressors | NV2000XL | 537812 |
| Nova 2000 hood with 28" leather cape for use with compressors | NV2000L | 537842 |
| Nova 2000 hood with 28" nylon cape for use with air pump | NV2000LP | 537822 |

NOVA 2000 Hood Respirator Systems

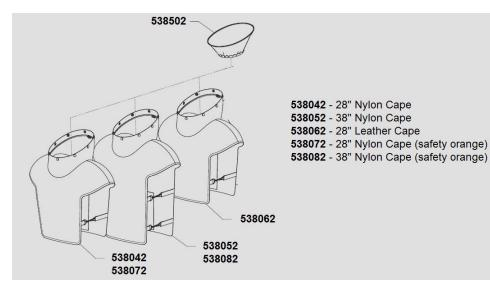
| Description | RPB Part# | Empire Part# |
|---|------------|--------------|
| Nova 2000 hood with 28" nylon cape and cool tube for use with compressors | NV2000CT | 537882 |
| Nova 2000 hood with 38" nylon cape and cool tube for use with compressors | NV2000XLCT | 537892 |
| Nova 2000 hood with 28" leather cape and cool tube for use with compressors | NV2000LCT | 537922 |
| Nova 2000 hood with 28" nylon cape and hot tube for use with compressors | NV2000HT | 537902 |

NOVA 2000 Respirator Breathing Air Supply Hoses

| Description | RPB Part# | Empire Part# |
|---|-----------|--------------|
| Hose used with compressed air, 3/8" ID, 25' length | NV2028 | 538002 |
| Hose used with compressed air, 3/8" ID, 50' length | NV2029 | 538012 |
| Hose used with compressed air, 3/8" ID, 100' length | NV2027 | 538004 |
| Quick release coupler, 1/4" female thread | NV2025 | 538037 |
| Quick release, 3%" hose tail | NV2024 | 538036 |
| Hose tail, 1/4" male thread | NV2033 | 538020 |
| Hose used with air pump, 1/2" ID, 50' length | NV2035 | 538022 |
| Hose used with air pump, ½" ID, 100' length | NV2036 | 538032 |

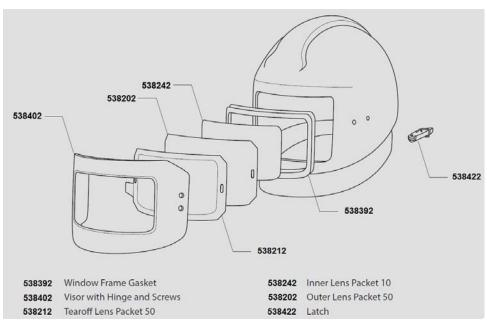
NOVA 2000 Respirator Capes

| Description | RPB Part# | Empire Part# |
|--|--------------|--------------|
| Nova 2000, 28" nylon cape with inner bib | NV2002 | 538042 |
| Nova 2000, 38" nylon cape with inner bib | NV2002XL | 538052 |
| Nova 2000, 28" leather cape with inner bib | NV2002L | 538062 |
| Nova 2000, inner bib for cape | NV2012 | 538502 |
| Cover band for cape (not shown) | NV2013 | 538052 |
| Nova 2000, nylon blast jacket, X-Large | NV2002HB-XL | 538083 |
| Nova 2000, nylon blast jacket, XX-Large | NV2002HB-XXL | 538084 |



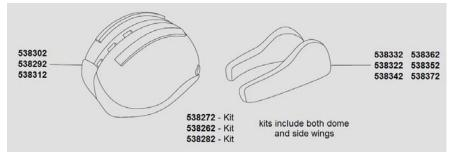
NOVA 2000 Visors and Lenses

| Description | RPB Part# | Empire Part# |
|---|-----------|--------------|
| Nova 2000 outer lens (.020), pack of 50 | NV2031 | 538202 |
| Nova 2000 tear-off lens, pack of 50 | NV2017 | 538212 |
| Nova 2000 inner lens, pack of 10 | NV2018 | 538242 |
| Nova 2000 window frame gasket | NV2003 | 538392 |
| Nova 2000 visor kit with hinge and screws | NV2004 | 538402 |
| Nova 2000 visor latch with screws | NV2008 | 538422 |



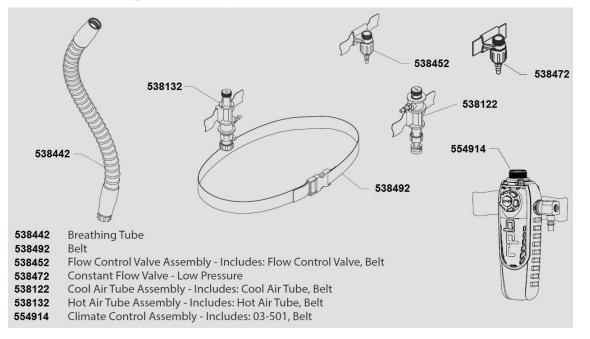
NOVA 2000 Padding System

| | Empire Part# |
|-------------|--|
| NV2009/10SH | 538272 |
| NV2009/10 | 538262 |
| NV2009/10LH | 538282 |
| NV2009SH | 538302 |
| NV2009 | 538292 |
| NV2009LH | 538312 |
| NV2010SH | 538332 |
| NV2010 | 538322 |
| NV2010LH | 538342 |
| NV2010GSH | 538362 |
| NV2010G | 538352 |
| NV2010GLH | 538372 |
| NV2038 | 538382 |
| | NV2009/10LH NV2009SH NV2009LH NV2010SH NV2010LH NV2010LH NV2010GSH NV2010GLH |



NOVA 2000 Breathing Tube and Flow Control Devices

| Description | RPB Part# | Empire Part# |
|---|-----------|--------------|
| Nova 2000 breathing tube | NV2021 | 538442 |
| C40 temperature control system (cold/hot) with belt | 03-501 | 554914 |
| Cool air tube with belt | 4000-01 | 538122 |
| Hot air tube with belt | 4000-20 | 538132 |
| Flow control valve with belt | NV2016 | 538452 |
| Adjustable belt | NV2022 | 538492 |
| Constant flow valve with belt (air pump) | NV2015 | 538472 |
| Cool air tube with GHT (garden hose thread) | 4000-02 | 538123 |



NOVA 2000 Climate Control Replacement Parts (not shown)

| · · · · · · · · · · · · · · · · · · · | | |
|---------------------------------------|-----------|--------------|
| Description | RPB Part# | Empire Part# |
| RPB cold air spinner | 4000-04 | 538104 |
| RPB breaker | 4000-07 | 538107 |
| RPB regulator assembly | 4000-11 | 538134 |
| RPB silencer disc | 4000-16 | 538136 |

ASTRO Hoods

OBSOLETED - No longer available (See below for parts and accessories still being offered.)

ASTRO Hood Respirator Systems

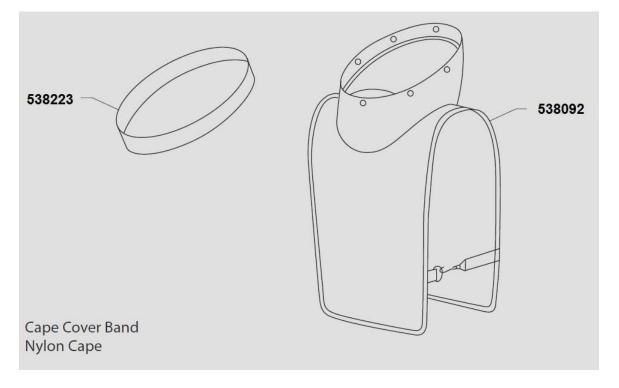
OBSOLETED - No longer available (See below for parts and accessories still being offered.)

ASTRO Respirator Breathing Air Supply Hoses

| Description | RPB Part# | Empire Part# |
|--|-----------|--------------|
| Hose used with compressed air, 3/8" ID, 25' length | NV2028 | 538002 |
| Hose used with compressed air, 3/8" ID, 50' length | NV2029 | 538012 |
| Hose used with compressed air, 3/8" ID, 100' length | NV2027 | 538004 |
| Quick release coupler, 1/4" female thread | NV2025 | 538037 |
| Quick release, ¾" hose tail | NV2024 | 538036 |
| Hose tail, ¼" male thread | NV2033 | 538020 |
| Hose used with air pump, ½" ID, 50' length | NV2035 | 538022 |
| Hose used with air pump, $\frac{1}{2}$ " ID, 100' length | NV2036 | 538032 |

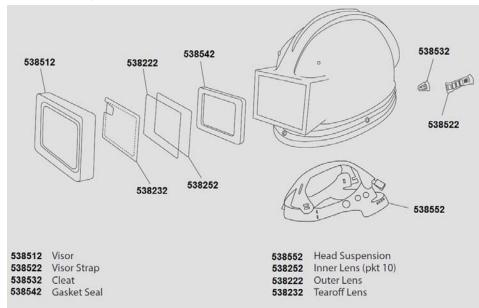
ASTRO Respirator Capes

| Description | RPB Part# | Empire Part# |
|--------------------------------------|-----------|--------------|
| ASTRO 28" nylon cape | 02-813 | 538092 |
| ASTRO cover band | 02-812 | 538223 |
| ASTRO inner bib for cape (not shown) | NV2012 | 538502 |



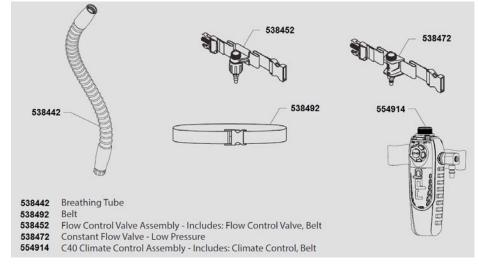
ASTRO Visor and Lenses

| Description | RPB Part# | Empire Part# |
|--|------------|--------------|
| Astro outer lens , .015" thick, pack of 50 | 02-811-015 | 538222 |
| Astro tear-off lens, pack of 50 | 02-816 | 538232 |
| Astro inner lens, pack of 10 | 02-810 | 538252 |
| Astro window-frame gasket | 02-807 | 538542 |
| Astro visor kit | 02-804 | 538512 |
| Astro visor cleat with screws | 02-806 | 538532 |
| Astro visor strap | 02-805 | 538522 |
| Astro head suspension | 02-809 | 538552 |



ASTRO Breathing Tube and Flow Control Devices

| Description | RPB Part# | Empire Part# |
|---|-----------|--------------|
| Astro breathing tube | NV2021 | 538442 |
| C40 temperature control system (cold/hot) with belt | 03-501 | 554914 |
| Flow control valve with belt | NV2016 | 538452 |
| Constant flow control valve with belt (low pressure for air pump) | NV2015 | 538472 |
| Adjustable belt | NV2022 | 538492 |



Bullard Blast Hoods

| Description | Bullard Part# | Empire Part# |
|--|---------------|--------------|
| Bullard BH-8 hood with 28" cape for use with compressors | 88VX3230 | 527912 |
| Bullard BH-8VXP hood with 28" cape for use with air pump | 88VX3235 | 527932 |

Bullard Hood Respirator Systems

| Description | Bullard Part# | Empire Part# |
|---|---------------|--------------|
| Bullard BH-PVX hood with air conditioner, 50' hose and air pump | 88VXSYS | 528232 |

Respirator Breathing Air Supply Hoses

| Description | Bullard Part# | Empire Part# |
|--|---------------|--------------|
| Starter hose used with compressed air, 3/8" ID x 25' length | 4696 | 522002 |
| Extension hose used with compressed air, 3⁄8" ID x 25' length | 5454 | 526952 |
| Extension hose used with compressed air, %"ID x 50' length | 5457 | 528352 |
| Extension hose used with compressed air, 3⁄8" ID x 100' length | 5858 | 528342 |
| Extension hose used with air pump, ½" ID x 50' length | V2050ST | 528332 |
| Extension hose, $\frac{1}{2}$ " ID x 100' length, with fittings used with air pump | V20100ST | 527432 |

88VX Series Hood Respirators (NIOSH Certified) (Old 8 Series)

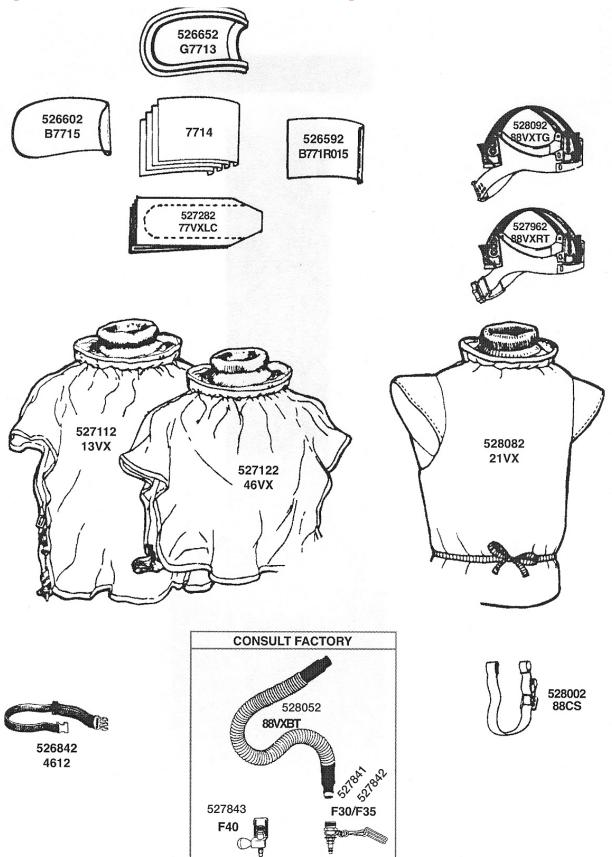
| Replacement Parts | | |
|---|---------------|--------------|
| Description | Bullard Part# | Empire Part# |
| Cape, medium weight nylon, 28" long | 46VX | 527122 |
| Cape, medium weight nylon, 38" long | 13VX | 527112 |
| Cape, golden gate medium weight nylon, 38" long | 21VX | 528082 |
| Adjustable headband suspension with brow pad | 88VXTGP | 528092 |
| Breathing tube (fittings not included) | 88VXBT | 528052 |
| Adjustable Ratchet Headband Suspension | 88VXRTP | 527962 |
| Chin strap | 88CS | 528002 |
| Chin strap - 88VX | 20NC | 528004 |
| Constant flow control valve used with compressed air | F-30 | 527841 |
| Constant flow control valve used with air pump | F-35 | 527842 |
| Adjustable control valve used with compressed air | F-40 | 527843 |
| Breathing tube assembly with constant flow control valve used with compressed air | EVX30 | Call |
| Breathing tube assembly with constant flow control valve used with air pump | EVX35 | 528002 |
| Breathing tube assembly with adjustable flow control valve used with compressed air | EVX40 | 528032 |
| Nylon belt | 4612 | 526842 |

Replacement Lenses

| Description | Bullard Part# | Empire Part# |
|--|---------------|--------------|
| Outer plastic lens, .015" thick (100 pack) | B771R015 | 526592 |
| Outer plastic lens, .020" thick (100 pack) | B771R020 | 527292 |
| Inner lens, .040" thick (each) | B7715 | 526602 |
| Clear Mylar lens cover, perforated edges (25 pack) | 88VXLC | 527282 |
| Maintenance kit with door, gasket and latch | 88VXAK | 526623 |
| Window frame gasket | G7713 | 526652 |

Refer to Section J for Warnings & OSHA Statements.

Replacement Parts for BH-8/88VX Series Respirators

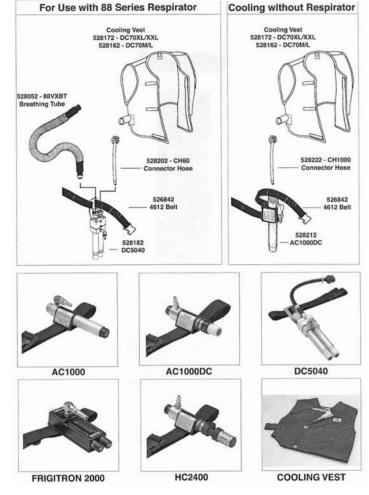


Climate Control Devices

| Description | Bullard Part# | Empire Part # |
|---|------------------|------------------|
| Air Conditioners | Fart# | Fart # |
| Cool tube with 1⁄4" industrial interchange quick-disconnect nipple for BH-8 with compressed air system | AC1000 | 527202 |
| Cool tube with 1/4" industrial interchange quick-disconnect nipple includes connector hose and belt for use with Cooling Vests only | AC1000DC | 528212 |
| DUAL-COOL tube with 1/4" industrial interchange quick-disconnect nipple includes connector hose and belt for BH-8 with compressed air system | DC5040 | 528182 |
| Hot/Cold tube assembly with flow control valve and 1/4" industrial interchange quick- disconnect nipple includes connector hose and belt for BH-8 with compressed air system | HC2400 | 527972 |
| Muffler assembly for HC2400 | MV2400 | 528324 |
| Frigitron 2000 Series Cool Tube Assembly with ½" industrial interchange quick-disconnect nipple includes connector hose and belt for BH-8 with air pump. | FRIGITRON 2000 | 527952 |
| Cooling Vests | | |
| Cooling Vest, medium/large, used with BH-8 respirators | DC70M/L | 528162 |
| Cooling Vest, X-large/XX-large, used with BH-8 respirators | DC70XL/XXL | 528172 |

Replacement Parts

| Connector hose for use with DC5040 DUAL COOL | CH60 | 528202 |
|--|--------|--------|
| Connector hose for use with AC1000DC | CH1000 | 528222 |

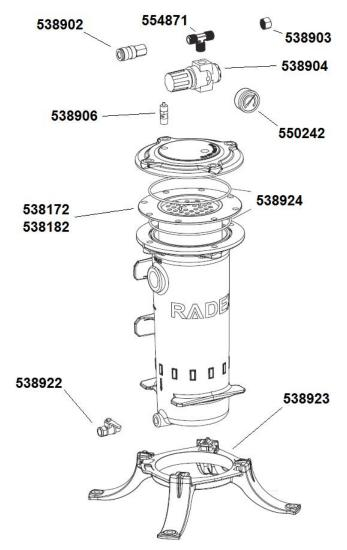


Radex (RPB) Airline Filters

| Description | RPB Part# | Empire Part# |
|---|-----------|--------------|
| Radex airline filter, complete (2 outlet ports) | 04-900 | 538142 |
| Radex airline filter, complete (3-6 outlet ports) | 04-906 | 538156 |

Replacement Parts

| Description | RPB Part# | Empire Part# |
|---|-----------|--------------|
| Filter refill, Radex and various brands | APF3100 | 538172 |
| Filter refill, various brands | AFC100 | 538182 |
| Quick disconnect coupler | 04-911 | 538902 |
| 3%" Cap | 04-913 | 538903 |
| Brass tee, %" NPT | — | 554871 |
| Pressure regulator | 04-914 | 538904 |
| Air pressure gauge | — | 550242 |
| Pressure relief valve, 150 psi | 04-916 | 538906 |
| Drain tap | 04-922 | 538922 |
| Base mount | 04-923 | 538923 |
| O-rings (set of 2) | 04-919 | 538924 |



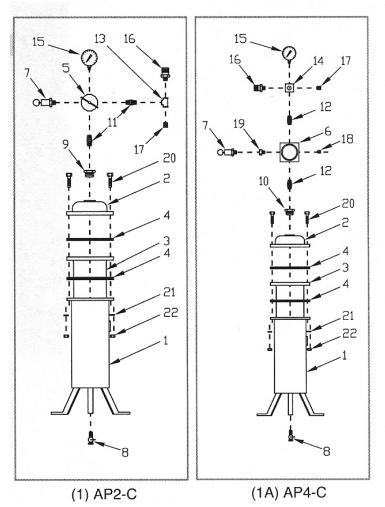
Personal Air Filters

Air Filter Assemblies

| Description | EMPIRE PART# |
|--|--------------|
| Personal air filter, AP2-C with two outlets | 290189 |
| Personal air filter, AP2-C with two outlets, without fittings | 290386 |
| Personal air filter, AP2-C with two outlets for FaSrtrip® 200 Series | 290448 |
| Personal air filter, AP4-C with four outlets | 290190 |

Air Filter Replacement Parts

| Item | Description | EMPIRE Part# |
|------|-------------------------|-----------------|
| 1 | Body | 290186 |
| 2 | Сар | 753282 |
| 3 | Filter | 504682 |
| 4 | Gasket | 524112 |
| 5 | Pressure regulator | 517602 |
| 6 | Pressure regulator | 517141 |
| 7 | Relief valve, 1/4" NPT | 517672 |
| 8 | Air valve, ¼" NPT | 520642 |
| 9 | Bushing, 1" x ¼" NPT | 544482 |
| 10 | Bushing, 1" x ½" NPT | 544492 |
| 11 | Nipple, ¼" NPT | 545912 |
| 12 | Nipple, 1/2" NPT | 546022 |
| 13 | Tee, ¼" NPT | 545502 |
| 14 | Manifold | 763362 |
| 15 | Air gauge | 550242 |
| 16 | Connector | 520712 |
| 17 | Plug, 1⁄4" | 545441 |
| 18 | Plug, 1/8" | 544052 |
| 19 | Adapter | 520192 |
| 20 | Hex bolt, 3⁄8" -16 x 2" | 551872 |
| 21 | Lock washer, 3/8" | 552762 |
| 22 | Hex nut, 3⁄8" -16 | 552542 |



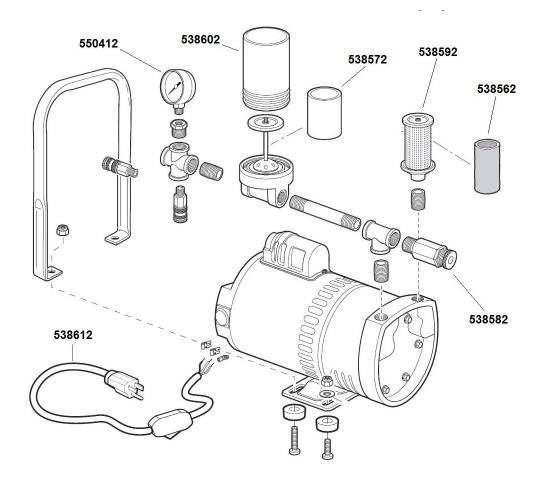
WARNING: Personal air filters will not remove carbon monoxide and other toxic gases.

RPB Ambient Air Breathing Pump

| Description | RPB Part# | Empire Part# |
|---|-----------|--------------|
| ³ / ₄ hp electric powered air pump, 1 person, manufactured by Allegro | 06-100 | 538192 |

RPB Air Pump Replacement Parts

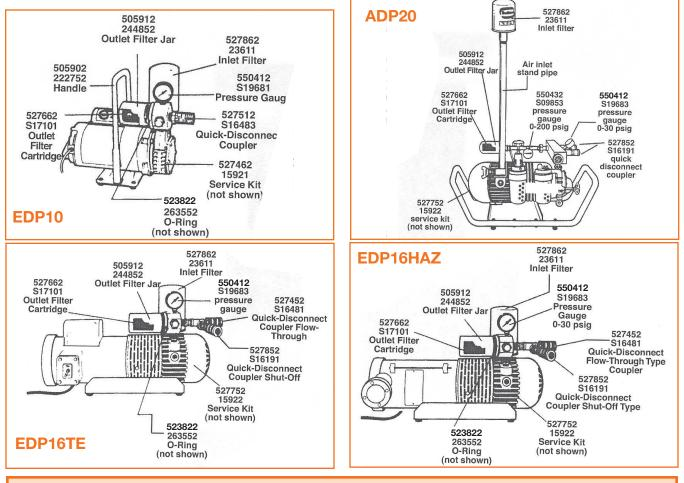
| Description | RPB Part# | Empire Part# |
|---------------------------------------|-----------|--------------|
| RPB inlet filter element | 9700-01 | 538562 |
| RPB exhaust filter element | 9700-02 | 538572 |
| RPB pressure relief valve | 9700-03 | 538582 |
| RPB inlet filter assembly with filter | 9700-08 | 538592 |
| RPB exhaust filter canister | 9700-15 | 538602 |
| RPB 61/2' long power cord with switch | 9512-02 | 538612 |
| Air pressure gauge, 0-30 psi | _ | 550412 |



Bullard Ambient Air Breathing Pumps

| Description | Bullard Part# | Empire Part # |
|--|------------------|------------------|
| Electrically driven, oil-less air pump with open type ³ / ₄ horsepower, 115 volt, single-phase drive motor, includes inlet and outlet filters, carrying handle, on/off switch, electric cord and 0-15 psig gauge. Supplies air to one operator wearing a continuous flow helmet . | EPD10 | 505922 |
| Electrically driven, oil-less air pump with totally enclosed (TEFC) type 1½ horsepower, 115 volt, single-phase drive motor, includes inlet and outlet filters, on/off switch, electric cord and 0-30 psig gauge. Supplies air to one or two operators wearing continuous flow helmets. | EPD16TE | 505932 |
| Electrically driven, oil-less air pump with hazardous duty (HAZ) type 1½ horsepower, 230-460 volt, three-phase drive motor, (motor starter to be supplied by customer) includes inlet and outlet filters and 0-30 psig gauge. Supplies air to one or two operators wearing continuous flow helmets . | EPD16HAZ | 505962 |
| Electrically driven, oil-less air pump with open type 5 horsepower, 230 volt, single-phase drive motor includes inlet and outlet filters and 0-30 psig gauge. Supplies air to one to four operators wearing continuous flow helmets or two operators using Frigitron 2000 air conditioners with continuous flow respirators. (Not shown below.) | EPD30A230 | 505862 |
| Air driven, oil-less air pump, requiring 85 cfm at 95 psig for optimum performance, includes inlet and outlet filters and 0-30 psig gauge. Supplies air to one to four operators wearing continuous flow helmets or two operators using Frigitron 2000 air conditioners with continuous flow respirators. | APD20 | 505842 |

Replacement Parts for "Free Air" Pump



WARNING: If this air pump is to be used as a breathing source, the air inlet MUST be located in a CLEAN AIR area where breathable air can be assured at all times. Exhaust filter DOES NOT remove dangerous organic vapors or gases. DO NOT use this equipment if organic vapors or gases are present.

RPB Gas Monitor

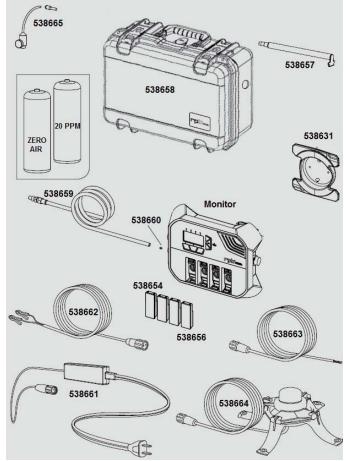
| Description | RPB Part# | Empire Part# |
|--|-----------|--------------|
| GX4 gas monitor with 120 volt adapter and 10 PPM cartridge | 08-400-01 | 538650 |
| GX4 gas monitor with 12 volt adapter and 10 PPM cartridge | 08-401-01 | 538652 |
| GX4 gas monitor with 120 volt adapter and 5 PPM cartridge (Canada) | 08-400-02 | 538650-CAN |
| GX4 gas monitor with 12 volt adapter and 5 PPM cartridge (Canada) | 08-401-02 | 538652-CAN |
| | | |

Gas Test Parts

| Description | RPB Part# | Empire Part# |
|--|-----------|--------------|
| GX4 gas test regulator kit | 08-451 | 538665 |
| GX4 replacement gas cylinders (zero air) | 08-460 | 538666 |
| GX4 replacement gas cylinders (20 ppm) | 08-461 | — |

GX4 Gas Monitor Replacement Parts

| Description | RPB Part# | Empire Part# |
|--|-----------|--------------|
| Cartridge, carbon monoxide 10 ppm, GX4 | 08-420-01 | 538654 |
| Cartridge, carbon monoxide 5 ppm, GX4 | 08-420-02 | 538654-CAN |
| Cartridge, blank, GX4 | 08-420 | 538656 |
| Manifold tube sensor | 08-422 | 538657 |
| Heavy duty field case | 08-424 | 538658 |
| %" x 4' air supply line with one-touch connector | 08-428 | 538659 |
| Inlet filter, sintered brass, M5 | 08-429 | 538660 |
| 120 volt AC adapter with power cord | 08-021 | 538661 |
| 12 volt DC battery clips with 6' cord | 08-431 | 538662 |
| Auxiliary signal cable, 50' with bare ends | 08-434 | 538663 |
| Strobe light with alarm and 50' of cable with plug | 08-436 | 538664 |
| Aluminum wall mounting bracket | 08-231 | 538631 |



AIR SYSTEMS C.O. Monitor Gas Calibration Parts

| Description | ASI Part# | Empire Part# |
|---|-----------|--------------|
| Gas cylinder, zero air | BBG0 | 513450 |
| Gas cylinder, 20 ppm | BBG20 | 513448 |
| AIR SYSTEMS Gas Monitor Replacement Parts | | |

Gas Monitor Replacement Parts D \mathbf{D}

| Description | ASI Part# | Empire Part# |
|--|-----------------|-----------------|
| Carbon monoxide replacement sensor | Consult factory | Consult factory |
| Replacement filter kit, all three stages, 30 cfm | BB30FK | 513447 |

MST C.O. Monitor and Replacement Parts

| Description | MST Part# | Empire Part# |
|---|-----------------|-----------------|
| Carbon monoxide replacement sensor | Consult factory | Consult factory |
| MST C.O. Gas Calibration Parts | | |
| Description | MST Part# | Empire Part# |
| MST calibration kit (1 each, zero air and 20 ppm) | — | 538629 |

| • | | | | |
|---|--|--|--|---|
| · | | | | |
| - | | | | - |

Refer to Section J for Warnings & OSHA Statements.



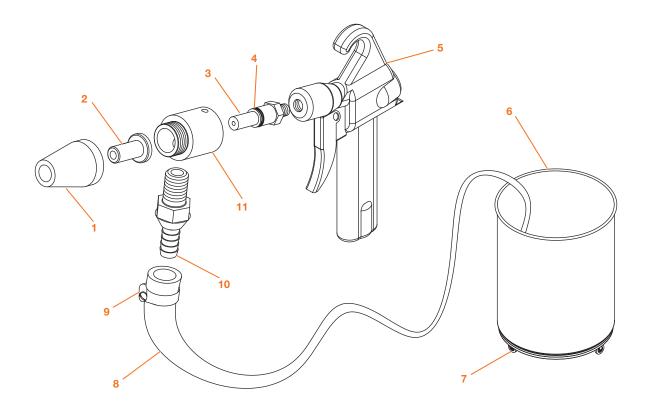
Section I: Table of Contents

| Suction Blasters | |
|---|------------|
| S-100 Suction Blaster | I2 |
| Pressure Blasters | |
| P-105 Pressure Blaster | I3 |
| P-160 Pressure Blaster | I3 |
| Pressure Blasters (Models P-350 and Larger) before 10/15/80 | I 4 |
| Remote Controls | |
| Saf-Stop II™ Electric Remote Controls for SuperBlast® | I5 |
| Saf-Stop™ 600 & 700 Series Pneumatic & Electric Systems | I6 |
| Saf-Stop™ 600 & 700 Series Pneumatic & Electric Systems (Before 10/15/80) | I7 |
| Saf-Stop™ 680 & 780 Series Electric Remote Control Systems (6/1/84 to 3/1/96) | I8 |
| SuperBlast® Machines | |
| SuperBlast [®] Dual Chamber Blasters with Manual Controls | I9-10 |
| SuperBlaster Production Machines | I11-12 |
| SuperBlaster Conversion Kits for Bulk Blasters | I13 |

Never use silica sand in any Empire equipment.

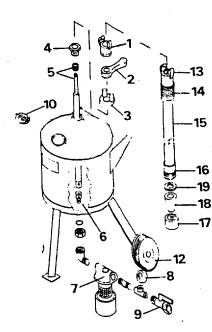
S-100 Suction Blaster

| Item | Description | Part Number | Ship Weight |
|------|--|-------------|-------------|
| 1 | Nozzle adapter | 504901 | 1 lb |
| | Ceramic nozzle 5/16" (Quantity of 1) | 502701 | 1 lb |
| 2 | Ceramic nozzle 5/16" (Quantity of 10) | 502411 | 1 lb |
| | Di-Carb™ nozzle 5⁄16" (Quantity of 1) | 501321 | 1 lb |
| 3 | Air jet, 1/8" | 504811 | 1 lb |
| 4 | O-ring | 523891 | 1 lb |
| | Gun body | 505171 | 1 lb |
| 5 | Repair kit for gun marked "74-1P" | 505191 | 1 lb |
| 5 | Gun with 5/16" ceramic nozzle | 505422 | 1 lb |
| | Gun with 5⁄16" Di-Carb™ nozzle | 505402 | 1 lb |
| 6 | S-100 container body | 504012 | 17 lb |
| 7 | Casters (4 required) | 505082 | 1 lb |
| 8 | Blast hose, 1/2" ID x 8' long with fittings | 522022 | 4 lb |
| 9 | Adjustable clamp | 520502 | 1 lb |
| 10 | Barbed fitting | 520372 | 1 lb |
| 11 | Suction head | 505331 | 1 lb |
| | | | |



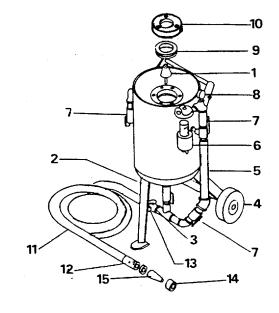
P-105 Pressure Blaster

| | Part Number | Description | Net Wt. | |
|------|----------------|------------------------------|------------|-----|
| (1) | 506832 | Tank Coupling, 3/8" NPT | 1/2 lb. | 1 |
| | 525102 | Coupling Washer (Qty. of 25) | 10 ozs. | 4Q |
| (2) | - | - | - | · • |
| (3) | | - | - | 5< |
| (4) | 544582 | Hex Bushing | 1/4 lb. | |
| (5) | 506062 | Discharge Tube w/packing | 2 1/4 lbs. | _10 |
| (6) | 506172 | Jet Assembly | 6 ozs. | |
| (7) | 504592 | Air Filter Assembly | | |
| | | (If purchased after 6/80) | 4 1/4 lbs. | 10 |
| | 506012 | Air Filter Element (gauze) | | N |
| | | (If purchased prior to 6/80) | 1/4 lb. | |
| | 506212 | Air Filter Element (watts) | | |
| | | (If purchased after 6/80) | 1/4 lb. | |
| (8) | 550242 | Air Gauge, 1/4" NPT | 1/2 lb. | |
| (9) | 522042 | Air Valve, 3/8" NPT | 3/4 lb. | |
| (10) | 506792 | Plug | 1 1/4" | |
| (11) | - | - | - | |
| (12) | 505042 | Wheel, 6" | 3 lbs. |) 6 |
| (13) | 505222 | Blast Hose Coupling, QC- 1/2 | 3/4 lb. | · |
| (14) | - | - | - | 4 |
| (15) | | PBH- 1/2 Blast Hose | Page 16 | 7 |
| (16) | 505232 | Nozzle Coupling, 1/2" NPT | 1/4 lb. | |
| (17) | 504912 | Nozzle Adapter | 2 ozs. | |
| (18) | | CN3 - Ceramic Nozzles | Page 14 | |
| | | DC2F - Di-Carb Nozzles | Page 13 | |
| (19) | | Nozzle Washers | Page 15 | |
| | | | | |



P-160 Pressure Blaster

| Part Number | Description |
|----------------|--|
| 751312 | Sealing Plunger |
| 290159 | Grit Valve |
| 505212 | Tank Coupling, 1/2" NPT |
| 525102 | Coupling Washer (Qty. of 25) |
| 505052 | Wheel, 10" |
| | Side Piping |
| 504652 | Air Filter, 1/2" NPT |
| | (If purchased after 6/80) |
| 504612 | Air Filter Element (watts) |
| | (If purchased after 6/80) |
| 518472 | Air Valve, 1/2" NPT |
| 550242 | Air Gauge, 1/4" NPT |
| 523942 | "O" Ring |
| 545142 | Sealing Ring Cap |
| | PBH - 1/2 Blast Hose |
| 505232 | Nozzle Coupling, 1/2" NPT |
| 505222 | Blast Hose Coupling, QC- 1/2 |
| 504912 | Nozzle Adapter |
| | CN3-Ceramic Nozzles |
| | DC2F-Di-Carb Nozzles |
| | Nozzle Washers |
| | Number 751312 290159 505212 525102 505052 504652 504652 518472 550242 523942 545142 505232 505232 |



Net

Wt. 3/4 lb.

2 lbs.

1/2 lb. 10 ozs.

6 lbs. --

5 lbs.

1/4 lb.

1 lb. 1/2 lb. 3 ozs.

4 lbs.

3/4 lb.

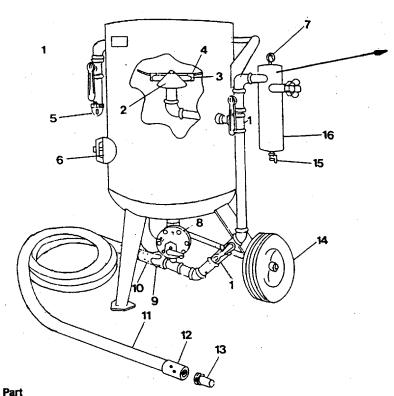
2 ozs.

Page 14 Page 13

Page 15

Page 16 1/4 lb.

Pressure Blasters (Models P-350 and Larger) Manufactured prior to 10/15/80



NOTE: This separator replaced by new DF-1 and DF-2 Dry-Flo separator. See #16 belw.

| | Number | Description | Wt. | |
|------|--------|---|--------------------|--|
| (1) | 517422 | Air valve (brass) with handle - 1* S.P.T. | 4 1/2 lbs. | |
| | 517452 | Air valve (brass) with handle - 1 1/4" S.P.T. | 6 libs. | |
| | 504352 | Replaceable handle for 1" valve | 1/2 lb. | |
| | 505272 | Replaceable handle for 1 1/4" valve | 3/4 lb. | |
| (2) | 753152 | Sealing plunger, 4" | 2 1/2 lbs. | |
| (3) | 523862 | Rubber "O" ring, 4" | 1/4 lb. | |
| (4) | - | | - | |
| (5) | 753322 | Silencer – 1" S.P.T. | 1/2 lb. | |
| (6) | - | - | - | |
| | 524292 | Door gasket | 2 ozs. | |
| (7) | 550242 | Pressure gauge - 1/4" M.P.T. | 1/2 lb. | |
| (8) | 290160 | 411 Abrasive regulator (Automatic Valve-normally open) | 24 lbs. | |
| | 290161 | 412 Abrasive regulator (Manual Valve-normally open) | 20 lbs. 3/4 lb. | |
| (9) | 753262 | Tank coupling-aluminum | | |
| | 753272 | Tank coupling-brass | 1 1/4 lb. | |
| (10) | - | Quick snap hose coupling-(See page 15) | ~ | |
| (11) | - | Blast hose-(See page 16) | - | |
| (12) | - | Nozzle coupling-(See page 15) | - | |
| (13) | - | Nozzle-(See pages 12-14) | | |
| (14) | 505052 | Wheel-10" O.D. x 1/2" axie (A 1/2" axie must be used with 10" wheel. Please | 6 lbs. | |
| | | specify length of axle when ordering.) | | |
| | 505062 | Whee–12" O.D. x 5/8" axle | 9 lbs. | |
| | 505072 | Wheel-16" O.D. x 1" axle | 22 lbs. | |
| (15) | 518252 | Drain valve - 1/4" F.P.T. | 1/2 lb. | |
| (16) | 290191 | DF-1 Dry-Fio manual drain separator – 1* S.P.T. with built in swing | | |
| | | check (not supplied with gauge or drain valve) | 22 lbs. | |
| | 290192 | DF-2 Dry-Flo manual drain separator - 1 1/4" S.P.T. with built in swing | | |
| | | check (not supplied with gauge or drain valve) | 30 lbs. | |
| | 504562 | ADS-1 automatic drain separator – 1" S.P.T. (not supplied with gauge) | 10 1/2 lbs. | |
| | 504662 | ADS-2 automatic drain separator – 1 1/4" S.P.T. (not supplied with gauge) | 14 3/4 lbs | |
| | | | | |

Net

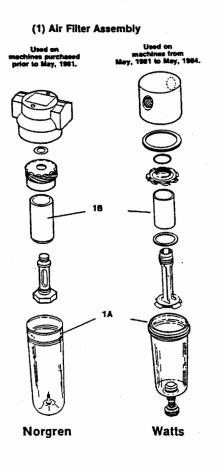
Saf-Stop IITM Electric Remote Controls for SuperBlast®

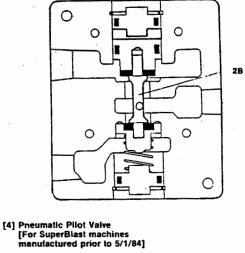
| | Part Number | Description | Net Wt. |
|-------|----------------|--|-----------------|
| (1) | 504552 | Air Filter Assembly, ¼" | 1 lb. |
| (1A) | 504572 | Air Filter Bowl (Used from 5/81 to 5/84) | 6 ozs. |
| | 506882 | Air Filter Bowl (Used before 5/81) | 6 ozs. |
| (1B) | 505292 | Air Filter Element (Used from 5/81 to 5/84) | |
| | 506742 | Air Filter Element (Use before 5/81) | 3 ozs. |
| (2) | 290461 | Pneumatic Pilot Vaive Assembly, Old Style, | 3 ozs. |
| | | Normally Open, (Not Shown) | 1 lb. |
| | 518112 | Pneumatic Pilot Valve Assembly, New Style | 1 10. |
| | | Normally Closed (Not Shown) | 1 lb. |
| (2A) | 517132 | Pilot Valve Repair Kit - includes (4) "O" Rings, (2) Seals | 1 oz. |
| (2B) | 518222 | Pilot Valve Spindle | 1 oz. |
| (3) | 518122 | Pilot Valve Assembly, Old Style, Normally Closed | 3 lbs. |
| (3A) | 290222 | Actuator Assembly, Old Style, 12 V.D.C. | |
| • | 517092 | 12 Volt Actuator | 8 lbs. |
| (3B) | 517802 | 12 Volt Coil | 4 lbs. |
| (4) | 517102 | Pilot Valve w/Air Actuator, Old Style, Normally Open | 5 ozs. |
| | 517712 | Pilot Valve w/Air Actuator, New Style, Normally Closed | 1 lb. |
| (4A) | 290221 | Pneumatic Actuator Kit | 1 lb. 8 ozs. |
| Not S | hown | | 0 023. |

- 290460
- Electric Option, 24 Volt upgrade

8 ozs.

[2A] Pilot Valve Repair Kit [For SuperBlast machines manufactured prior to 5/1/84]





[3] Electric Pilot Valve [For SuperBlast machines manufactured prior to 5/1/84]

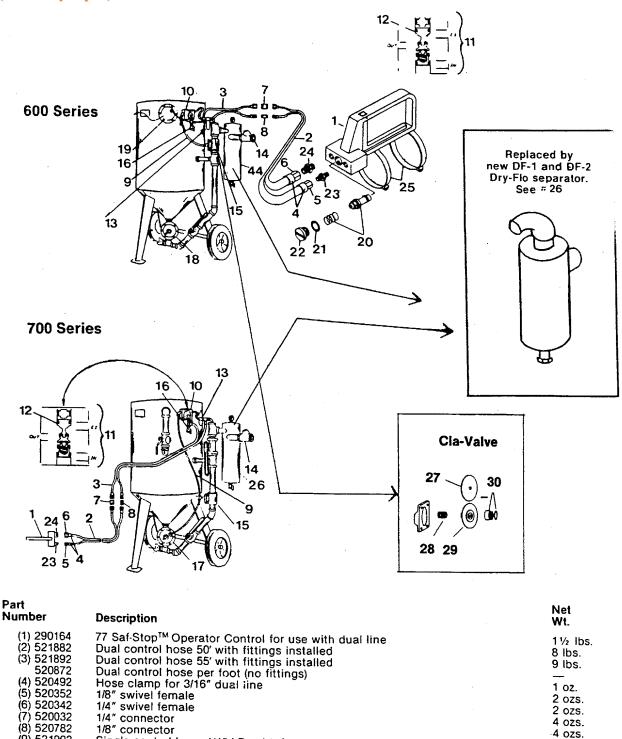
34

38

6

A

Saf-Stop[™] 600 & 700 Series Pneumatic & Electric Systems (Normally Open)



(9) 521902 Single control hose 1/4" I.D. with fittings installed (10) 517102 (11) 517132 Pilot valve Pilot valve repair kit—includes: (four) "O" rings, (two) seals Pilot valve spindle with bleed hole (12) 517112

4 ozs.

1/2 lb.

1 lb.

1 oz.

1/4 lb.

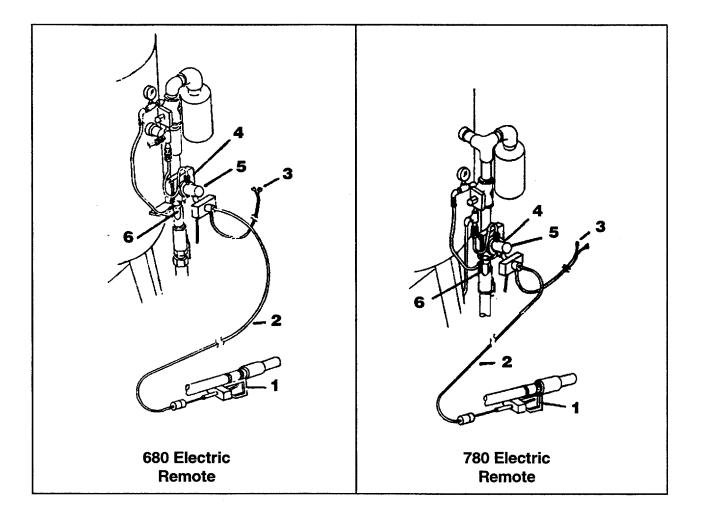
Saf-StopTM 600 & 700 Series Pneumatic & Electric Systems (Normally Open) (Manufactured before 10/15/80)

| Part Number | Description | Net Wt. |
|----------------------------|--|-------------------|
| (13) 504552 | Air filter assembly — 1/4" | 1 lb. |
| (14) 517503 | 1" swing check valve (Not required with DF-1 Dry-Flo Separator) | 2 lbs. |
| 517552 | 114" swing check valve (Not required with DF-2 Dry-Flo Separator) | 3 lbs. |
| (15) 517692 | 1" diaphragm valve complete | 6 lbs. |
| 518132 | 1%" diaphragm valve complete | 4 lbs. |
| (16) 520642 | Drain vaive | 1/4 lb. |
| (17) 290160 | 411 Abrasive regulator (Automatic Valve—normally open) | 24 lbs. |
| (18) 290161 | 412 Abrasive regulator (Manual Valve) | 20 lbs. |
| (19) 290181 | MG 72 Exhaust valve complete (600 and 680 series only) | 17 lbs. |
| (20) 290224 | 77 Control Plunger Kit-includes: push rod, nut, spring, washer, "O" ring | 1/2 lb. |
| (21) 290225 | 77 Control Rubber Parts Kit-includes: washer, (two) "O" rings, urethane disc | 1/2 lb. |
| (22) 520122 | 77 Control brass plug | 1/2 lb. |
| (23) 520212 | %" x %" brass male adapter | 2 ozs. 2 ozs. |
| (24) 520222 | 1/4" x 1/4" brass male adapter | 2 025. 1⁄4 lb. |
| (25) 520512 (26) 290191 | Handle clamp (each) DF-1 Dry-Flo Manual Drain Separator with built-in swing check | 74 TQ. |
| (20) 230 (3) | (not supplied with gauge or drain valve)—1" SPT | 22 lbs. |
| 290192 | DF-2 Dry-Flo Manual Drain Separator with built-in swing check | 22 103. |
| 200102 | (not supplied with gauge or drain valve)—11/4" SPT | 30 lbs. |
| (27) 523692 | Diaphragm for 1" valve | |
| 523702 | Diaphragm for 11/4" valve | |
| | | |
| (28) 506112 | Spring for 1" valve | |
| 517022 | Spring for 11/4" valve | |
| (29) 517682 | Diaphragm assembly for 1" valve | |
| 523712 | Diaphragm assembly for 11/4" valve | |
| (30) 517862 | Seat for 1" valve | · |
| 517702 | Seat for 114" valve | |

Parts for Electric Remote Controls

Saf-StopTM 680 & 780 Series Electric Remote Control Systems (Manufactured between 6/1/84 & 3/1/96)

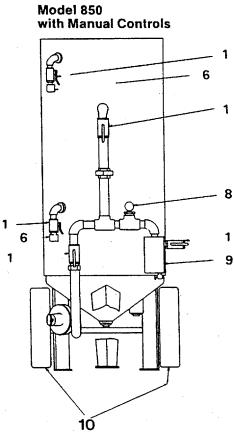
| ltem | Part # | Description | Ship Weight |
|------|--------|--|-------------|
| 1 | 290354 | Electric Saf-Stop II Remote Control Handle (refer to Section G for parts) | 2 lbs. |
| 2 | 530042 | 50' cable w/fittings | 27 1/2 lbs. |
| | 530052 | 20' cable w/fittings | 10 lbs. |
| | 530062 | Cable per foot | 1 lb. |
| 3 | 528651 | Battery Clips | 1 lb. |
| 4 | 517092 | 12 volt Electric Actuator | 2 lbs. |
| 5 | 290462 | 12 volt Electric Actuator Assembly | 4 lbs. |
| | 517082 | 12 volt Coil | 2 lbs. |
| 6 | 504552 | Air Filter Assembly, 1/4" NPT (Norgren) | 2 lbs. |
| | 506882 | Air Filter Bowl | 1 lb. |
| | 506742 | Air Filter Element | 1 lb. |

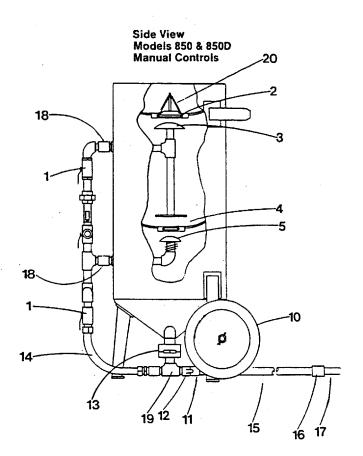


SuperBlast® Dual Chamber Blasters with Manual Controls

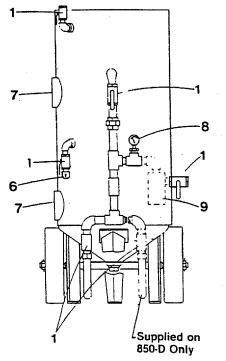
| Part | Net | |
|--------------|---|-------------|
| Number | Description | Wt. |
| (1) 517442 | Air Valve (brass) with handle-1" S.P.T. (For manual exhaust). | 41/2 lbs. |
| 517452 | Air Valve (brass) with handle-11/4" S.P.T. | 6 lbs. |
| 504352 | Replaceable Handle (with right angle stop tab) for 1" Valve. | 1/2 lb. |
| 505272 | Replaceable Handle (with right angle stop tab) for 11/4" Valve. | 3⁄4 lb. |
| 507132 | Replaceable Handle (with straight stop tab) for 1" Valve. | ½ 1b. |
| 507142 | Replaceable Handle (with straight stop tab) for 11/4" Valve | 1/2 lb. |
| (2) 523872 | Rubber "O" Ring—6" (Upper Chamber). | ½ lb. |
| (3) 525072 | Sealing Plunger—Coated 6" (Upper Chamber). | 4 lbs. |
| (4) 523862 | Rubber "O" Ring-4" (Bottom Chamber). | 4 ozs. |
| (5) 753152 | Sealing Plunger-Coated 4" (Bottom Chamber). | 4 lbs. |
| (6) 753322 | Silencer | ½ lb. |
| (7) 506152 | OBSOLETE | /1 10. |
| 524152 | Door Gasket. | 2 ozs. |
| (8) 550242 | Pressure Gauge 1/4 " M.P.T. | ½ lb. |
| (9) 290192 | DF-2 Dry-Flo Manual Drain Separator-1%" S.P.T. with built-in Swing | 22 lbs. |
| 504662 | Automatic Drain Separator-11/4" S.P.T. (not supplied with Gauge). | 14 3/4 lbs. |
| 518252 | Drain Valve—1/4 " F.P.T. | 1/2 lb. |
| (10) 505072 | Wheel—16" Semi Pneumatic. | 22 lbs. |
| (11) | Quick Snap Hose Coupling-(See page 15). | 22,100. |
| (12) 753262 | Tank Coupling—Aluminum. | 3/4 lb. |
| 753272 | Tank Coupling—Brass. | 11/4 lbs. |
| (13) 290383 | Manual Sure-Flo Grit Valve. | 25 lbs. |
| (14) 290319 | Flexible Hose Assembly with (1) fixed and (1) swivel fitting installed— | 20.000 |
| | SuperBlast 850 or 850D with Manual Controls. | 2 lbs. |
| (15) | Blast Hose—(See page 16). | |
| (16) | Nozzle Couplings—(Šee page 15) | |
| (17) | Nozzles—(See pages 12-14). | |
| (18) 517552 | 11/4" Swing Check Valve. | 3 lbs. |
| (19) 545752 | 1¼″ x 1¼″ x 2″ Tee | 1 lb. |
| (20) 290367 | E-Z Fill TM Bag Breaker/Screener Complete. | 1 lb. |
| (20A) 762992 | Screen. | 6 ozs. |
| (20B) 762972 | Top legs. | 4 ozs. |
| (20C) 762982 | Bottom legs. | 4 ozs. |
| (20D) 552112 | Bolt with lock washer & nut. | 2 ozs. |
| (20E) 551372 | Screw. | 1 oz. |
| | | |

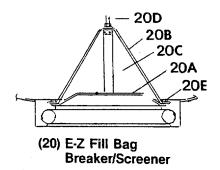
SuperBlast® Dual Chamber Blasters with Manual Controls





Model 850D (Dual Outlet) with Manual Controls

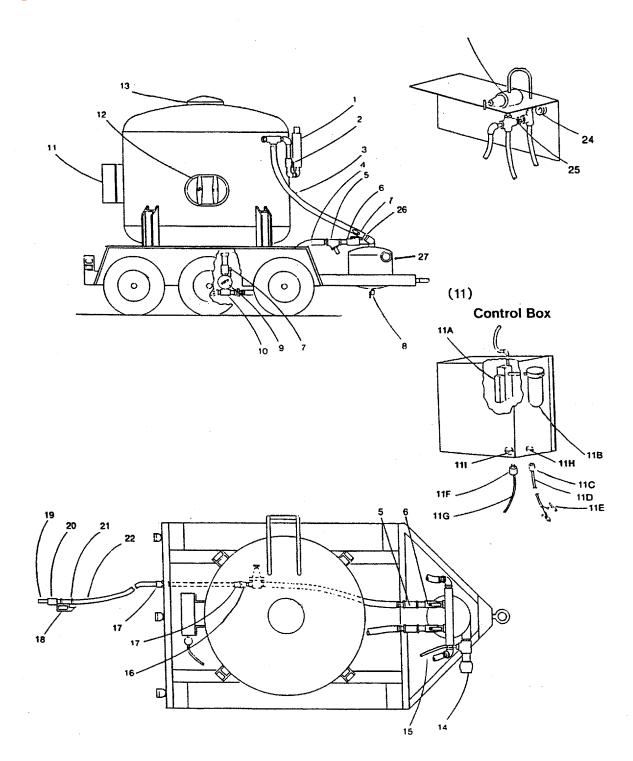




SuperBlaster Production Machines

| Part Number | Description | Net WL |
|----------------|--------------------------------------|---------------------------------|
| (1) 504422 | Exhaust Sound Suppressor | 3 lbs. |
| (2) 517452 | Air Valve, 1" NPT | 4½ lbs. |
| (3) 520962 | Air Hose, 2" ID | 4 lbs. |
| (4) 520942 | Air Hose, 11/4" ID | 3 lbs. |
| (5) 517052 | Automatic Air Valve, 11/4" NPT | 1 lb. |
| (6) 517452 | Air Valve, 1¼" NPT | 6 lbs. |
| (7) 517482 | Air Valve, 2" NPT | 2 lbs. |
| (8) 520642 | Air/Drain Valve, ¼" NPT | 1 lb. |
| (9) 290215 | Automatic Sure-Flo | 30 lbs. |
| (10) 545752 | Tee, 2" x 1¼" x 1¼" NPT | 1 lb. |
| (11) — | Control Box | - |
| (11A) 517322 | Solenoid Valve | 4 lbs. |
| (11B) 505301 | Filter/Moisture Separator | 8 lbs. |
| (11C) 534011 | Plug | 6 ozs. |
| (11D) 529551 | Cord only (per foot) | 6 ozs. |
| (11E) 528651 | Battery Clips | 4 ozs. |
| (11F) 530042 | Extension Cord w/fittings (55') | 1½ lbs. |
| (11G) 529571 | Electric Remote Wire only (per foot) | 6 ozs. |
| (11H) 533992 | Receptacie (Female) | |
| (111) 534051 | Plug, Flanged Inlet (Male) | 6 ozs. |
| (12) 524271 | Door Gasket | 2 ozs. |
| (13) 523802 | "O" Ring, 12" | ½ lb. |
| (14) 517562 | Swing Check Valve, 2" NPT | 1½ lbs. |
| (15) 520861 | Air Hose, ½" ID | 1 lb. |
| (16) 753262 | Tank Coupling, 1%" NPT | ³ ⁄ ₄ lb. |
| (17) 751 102 | Blast Hose Coupling, 11/4" NPT | 1 lb. |
| (18) 290164 | 77 Saf-Stop II | 1½ lb. |
| (19) — | Nozzles (see page 12-14) | — |
| (20) — | Nozzle Couplings (see page 15) | |
| (21) 520512 | Adjustable Clamp | 1 oz. |
| (22) — | Blast Hose (see page 16) | |
| (23) 517602 | Pressure Regulator, ¼" NPT | 1 lb. |
| (24) 550222 | Air Gauge | ½ lb. |
| (25) 517572 | Check Valve, 1/1" NPT | 4 ozs. |
| (26) 520162 | Hose Barb, 2" | ½ lb. |
| (27) 504152 | Separator, moisture | 100 lbs. |

SuperBlaster Production Machines



SuperBlaster Conversion Kits for Bulk Blasters

780-1¼ System for most Bulk Blasters

| 290287 | Electric Remote Kit — Bulk Blasters (1 outlet) — includes: (1) 780-11/4E Saf- Stop II electric remote control for Bulk Blaster with lapped spool and sleeve solenoid valve mounted in a dust proof electrical box and all necessary fittings and hoses for installation on most 100 cu. ft. and larger Bulk Blasters. | Net WL 95 lbs. |
|------------|--|----------------------|
| 290288 | Same as above except for 2 outlets | 180 lbs. |
| 290289 | Same as above except for 3 outlets | 275 lbs. |
| 290290 | Same as above except for 4 outlets | 370 lbs. |
| 290291 | Same as above except for 5 outlets | 465 lbs. |
| 290292 | Same as above except for 6 outlets | 400 lbs. |
| 290293 | Same as above except for 7 outlets | 665 lbs. |
| 290294 | Same as above except for 8 outlets | 760 lbs. |
| 290426 | Add to SuperBlaster 12 volt electric remote controls to change to 24 volt. Add (1) for each operator. | 1 lb. |
| 290271 | Pneumatic Remote Kit — Bulk Blasters (1 outlet) — Includes: (1) Grit-Mizer-1¼ Saf-Stop II pneumatic remote control for Bulk blasters and all necessary fittings and hoses for installation on most 100 cu. ft. and larger Bulk Blasters. | 75 lbs. |
| 290272 | Same as above except for 2 outlets | 140 lbs. |
| 290273 | Same as above except for 3 outlets | 215 lbs. |
| 290274 | Same as above except for 4 outlets | 290 lbs. |
| 290275 | Same as above except for 5 outlets | 365 lbs. |
| 290276 | Same as above except for 6 outlets | 450 lbs. |
| 290277 | Same as above except for 7 outlets | 525 ibs. |
| 290278 | Same as above except for 8 outlets | 600 lbs. |
| Fine Tunir | g for 780-1¼ Electric Saf-Stop II Bulk Blaster Conversion Kits | |
| 290279 | Fine Tuning for (1 outlet) System: Allows adjustment of grit from electric or pneumatic control box location without shutting down. | 25 lbs. |
| 290280 | Same as above except for 2 outlets | 40 lbs. |
| 290281 | Same as above except for 3 outlets | 40 lbs. 65 lbs. |
| 290282 | Same as above except for 4 outlets | 90 lbs. |
| 290283 | Same as above except for 5 outlets | 90 ibs. 115 lbs. |
| 290284 | Same as above except for 6 outlets | 150 lbs. |
| 290285 | Same as above except for 7 outlets | 175 lbs. |
| 290286 | Same as above except for 8 outlets | 200 lbs. |
| | | 200 103. |





Section J: Table of Contents

| Extended Limited Warranty | J1 |
|--|----|
| Warnings | J1 |
| OSHA Statements | J2 |
| Grade "D" Breathing Air | J2 |
| Air Requirements and Media Consumption | J3 |

Extended Limited Warranty

Empire Abrasive Equipment Company ("Empire") warrants all parts and equipment against defects in material and workmanship to the original purchaser for a period of **three (3)** years after shipment. Upon prompt notification by the buyer to Empire, components that are determined by Empire to be defective will be repaired or replaced at no additional charge.

LIMITATIONS:

- 1. This warranty does not apply to normal wear items such as nozzles, blast hose, reclaimers or to other components that are exposed to direct contact with blast media.
- 2. All recommended maintenance schedules must be followed by the buyer, see Operating Instruction.
- 3. Does not apply to misapplication of product.
- 4. Unauthorized service, repair, improper installation, improper operation, improper maintenance, alterations, misuse, neglect, accident or excessive ambient conditions will void the warranty.
- 5. If genuine Empire replacement parts are not used the warranty is void.
- 6. Returned Materials Authorization (RMA) form must be completed and accompany all returned materials. Returns are not recognized without prior authorization and RMA number.
- 7. Associated installation costs are excluded.
- 8. Freight costs for goods returned to Empire are to be assumed by the buyer unless the parts are determined defective by Empire.
- 9. Parts not supplied by Empire are not covered. Commercial components are warranted under term of the original manufacturer.

Warnings

1. SILICA SAND NOT TO BE USED IN ANY EMPIRE BLAST EQUIPMENT

- 2. Before installing and operating any type of blast or safety equipment, read all manufacturers' installation and operating manuals carefully.
- 3. Always use "safety pins" when joining blast hose and air hose couplings.
- 4. OSHA requires the use of operator safety equipment for all blasting operators. Refer to OSHA statements on next page for more detailed information.
- 5. All operator's breathing apparatus **must** be supplied with clean, breathable Grade "D" quality or better air as defined by the Compressed Gas Association Commodity Specification G-7.1, 1989.
- 6. There are three safe ways to provide the correct air quality to the operator:
 - a. An ambient air breathing pump with a hood respirator
 - b. A self-contained air respirator system

c. An air compressor equipped with a high temperature alarm, carbon monoxide filter, and a carbon monoxide alarm.

- 7. The following is mandatory respiratory equipment when abrasive blasting:
 - a. You must use an air supplied respirator when open blasting with any media.
 - b. You must have the air supplied respirator attached to a good air source. A good air source is defined as the following: ambient air pump, self-contained air respirator or an air compressor that has a high temperature alarm, carbon monoxide filter and carbon monoxide monitor.
 - c. Personal air filter must be attached between the air compressor and the air-supplied respirator. This unit only removes oil and moisture. **It does not remove carbon monoxide (CO)**. It will **never** remove carbon monoxide.
 - d. Remember, carbon monoxide is an odorless, tasteless gas that kills without warning. You need protection against this gas. You need the proper air source described above. **Never accept or recommend substitutes.**



OSHA Statements

Empire is providing this information to educate you, the distributor, on government requirements for safe breathing air sources and apparatus while abrasive blasting. Every customer must put the operator's safety and health FIRST. Failing to do this could result in government fines, possible law suits and even operator death.

COMPRESSED AIR SOURCES FOR BLASTING

- 1910.94 The air from the regular compressed air line of the plant may be used for the abrasive blasting a 6 respirator if (i) a trap and carbon filter are installed and regularly maintained, to remove oil, water, scale and odor, (ii) a pressure reducing diaphragm or valve is installed to reduce the pressure down to requirements of the particular type of abrasive blasting respirator, and (iii) an automatic control is provided to either sound an alarm or shut down the compressor in case of overheating.
- 1910.134 The compressor for supply air shall be equipped with necessary safety and standby devices. A d 2 ii breathing air-type compressor shall be used. Compressors shall be constructed and situated so as to avoid entry of contaminated air into the system and suitable in-line air purifying sorbent beds and filter installed to further ensure breathing air quality. A receiver of sufficient capacity to enable the respirator wearer to escape from a contaminated atmosphere in event of compressor failure, and alarms to indicate compressor failure and overheating shall be installed in the system. If an oil-lubricated compressor is used, it shall have a high temperature or carbon monoxide alarm, or both. If only a high temperature alarm is used, the air from the compressor must be tested at intervals sufficient to prevent carbon monoxide in the breathing air from exceeding 10 ppm, as described in CGA specification G.7.1 1989.

Grade "D" Breathing Air Requirements

As stated by OSHA, all operator's breathing apparatus must be suppled with clean, breathable Grade "D" quality or better air as defined by ANSI/Compressed Gas Association (CGA) G-7.1, 1989. The following requirements define Grade "D" breathing air per the 1989 specification:

- Oxygen 19.5% to 23.5%
- Hydrocarbons (condensed oil) 5 mg per cubic meter maximum
- Carbon monoxide 1,000 ppm maximum
- Odor No detectable tastes or smells
 Water content 1.) High pressure cylinder air
 - 1.) High pressure cylinder air must have a dew point of at least -50°F at one atmosphere
 - 2.) Low pressure breathing air must have a dew point of at least 10°F below the ambient temperature at one atmosphere
- No toxic contaminants at levels that make air unsafe to breather

••• Contact your Compressed Air Supplier •••

OPERATOR'S BREATHING APPARATUS

- 1910.94 Abrasive blasting respirators (air-fed hoods) shall be worn by all abrasive blasting operators:
 - a. When working inside of blast-cleaning rooms, or
 - b. When using silica sand (*NEVER to be used in any Empire equipment*) in manual blasting operations where the nozzle and blast are not physically separated from the operator in an exhaust ventilated enclosure, or
 - c. Where concentrations of toxic dust dispersed by the abrasive blasting may exceed the limits set in 1910.1000 and the nozzle and blast are not physically separated from the operator in an exhaust ventilated enclosure.
- a 5 iii a Dust filter respirators may be used to protect the operator of outside abrasive blasting operations where non-silica abrasives are used on materials having low toxicities.
- a 5 v Operators shall be equipped with heavy canvas or leather gloves and aprons or equivalent protection to protect them from the impact of abrasives.
- a 5 v b Equipment for protection of the eyes and face shall be supplied to the operator when the respirator design does not provide such protection and to any other personnel working in the vicinity of abrasive blasting operations. This equipment shall conform to the requirements of 1910.133.
- a 5 i Only respiratory protective equipment approved by The Mine Safety and Health Administration and The National Institute of Occupational Safety and Health shall be used for the protection of personnel against dusts produced during abrasive blasting operations.

a 5 ii



PRESSURE VESSELS

1910.106 Pressure vessels shall be built in accordance with the code for unfired Pressure Vessels, Section VIII(b) of the ASME Boiler and Pressure Vessel code 1968.

REMOTE (DEADMAN) CONTROLS

19.0.244 The blast cleaning nozzles shall be equipped with an operating valve which must be held open manually.

Air Requirements and Media Consumption

| Nozzle Inside Orifice | | 60 psi | 70 psi | 80 psi | 90 psi | 100 psi | 120 psi |
|--------------------------|------------------|--------|--------|--------|--------|---------|---------|
| | Air (cfm) | 30 | 33 | 38 | 41 | 45 | - |
| ³ /16" | Horsepower | 7.0 | 7.5 | 8.5 | 9.5 | 10.0 | - |
| | Media (lb)/hour* | 171 | 196 | 216 | 238 | 264 | - |
| | Air (cfm) | 54 | 61 | 68 | 74 | 81 | 97 |
| 1⁄4" | Horsepower | 12.0 | 13.5 | 15.0 | 16.5 | 18.0 | 21.5 |
| | Media (lb)/hour* | 312 | 354 | 408 | 448 | 494 | 582 |
| | Air (cfm) | 89 | 101 | 113 | 126 | 137 | 152 |
| 5⁄16" | Horsepower | 20.0 | 22.5 | 25.5 | 28.0 | 30.5 | 34.0 |
| | Media (lb)/hour* | 534 | 604 | 672 | 740 | 812 | 912 |
| | Air (cfm) | 126 | 143 | 161 | 173 | 196 | 220 |
| 3 <u>/8</u> " | Horsepower | 28.0 | 32.0 | 36.0 | 38.5 | 44.0 | 49.0 |
| | Media (lb)/hour* | 764 | 864 | 960 | 1,052 | 1,152 | 1,320 |
| | Air (cfm) | 170 | 194 | 217 | 240 | 254 | 300 |
| 7/16" | Horsepower | 38.0 | 43.5 | 48.5 | 53.5 | 56.5 | 67.0 |
| | Media (lb)/hour* | 1,032 | 1,176 | 1,312 | 1,448 | 1,584 | 1,800 |
| | Air (cfm) | 224 | 252 | 280 | 309 | 338 | 392 |
| 1⁄2" | Horsepower | 50.0 | 56.0 | 62.5 | 69.0 | 75.0 | 87.5 |
| | Media (lb)/hour* | 1,336 | 1,512 | 1,680 | 1,856 | 2,024 | 2,352 |
| | Air (cfm) | 356 | 404 | 452 | 504 | 548 | 611 |
| 5/8" | Horsepower | 79.5 | 90.0 | 100.5 | 112.0 | 122.0 | 136.0 |
| | Media (lb)/hour* | 2,136 | 2,424 | 2,712 | 3,024 | 3,288 | 3,668 |
| | | | | | | | |

* Media consumption rates are based on media with a bulk density of 100 pounds per cubic foot.

Registered and Trademark Names

| SuperBlast® | Number 1,188,398 |
|-------------|-------------------------|
| Sure-Flo® | Number 1,295,667 |
| E-Z Fill® | Number 1,358,621 |
| Grit-Mizer® | Number 1,402,885 |
| FaStrip® | Number 1,441,793 |
| | |
| Saf-Stop II | Patent Number 3,834,082 |
| Sure-Flo® | Patent Number 4,518,145 |
| E-Z Fill® | Patent Number 4,557,825 |
| | |